



# Covered Bond & SSA View

NORD/LB Markets Strategy & Floor Research



# Agenda

# **Market overview**

Covered Bonds	3
SSA/Public Issuers	6
Norway: Creation of SpareBank 1 Sor-Norge	9
ECB: PEPP versus TPI – or: (re)investing where others like to go on holiday	12
Charts & Figures	
Covered Bonds	18
SSA/Public Issuers	24
ECB tracker	
Asset Purchase Programme (APP)	27
Pandemic Emergency Purchase Programme (PEPP)	29
Overview of latest Covered Bond & SSA View editions	30
Publication overview	31
Contacts at NORD/LB	32

# Floor analysts:

Covered Bonds/Banks

Dr Frederik Kunze

frederik.kunze@nordlb.de

Dr Norman Rudschuck, CIIA
norman.rudschuck@nordlb.de

Christian Ilchmann
christian.ilchmann@nordlb.de



# Market overview Covered Bonds

Author: Dr Frederik Kunze

## Primary market: weak end to the year

Just a few trading weeks ago, we more or less decided to stick with our issuance forecast for the covered bond segment at a total volume of EUR 202.00bn. The recently observed phase of uncertainty on the international capital markets has also impacted the primary market for EUR benchmarks. Moreover, noticeable saturation effects on the investor side have contributed to the degree of caution in terms of issuance activity. In this respect, the question has arisen as to how likely a spate of deals before the end of the year might be. In fact, this would certainly be needed to achieve such a high gross supply projection. After a period of real weakness, the primary market has experienced an almost "brutal" start to the new trading week. In essence, this is not really a surprise as there is still a significant need for refinancing on the part of the issuers and carefully executed pre-funding activities cannot be ruled out as a strategic option. After all, things are likely to be pretty hectic on the primary market in January 2024. With all this in mind, we are of the view that it would still be a little premature to think about revising our primary market forecast downwards. In retrospect, since the last edition of our weekly publication on 25 October, six issuers from five jurisdictions have been active on the market, placing EUR 4.5bn in fresh deals in the process. The only deal placed before the end of October was attributable to Iccrea Banca (IT). The bank approached investors on 31 October and kicked off the marketing phase for its deals with guidance in the area of ms +75bp, which is exactly where the final spread was ultimately fixed. This indicates a high new issue premium (+10bp) and, of course, no narrowing compared with the original guidance could be reported for this transaction. The order book totalled EUR 720m. Ultimately, the issuer opted for a volume of EUR 500m, which is certainly worth mentioning due to the fact that a EUR benchmark without a specific volume was initially announced.

## ...or simply a case of "gone till November"?

As mentioned above, the new trading week started off in stark contrast to the weak period seen in October. In the first full trading week in November, a total of EUR 2.25bn was placed on Monday alone. Deutsche Bank (DE) opted for a volume of EUR 500m for its mortgage Pfandbrief with a term to maturity of 5.3 years (WNG; guidance: ms +30bp area). The re-offer spread was finally set at ms +26bp, which indicates a new issue premium of +6bp. Erste Bank (AT) chose a similar maturity (5.5y) for its EUR benchmark, with the books opening for orders at ms +42bp area. The issuer eventually placed a volume of EUR 750m at ms +40bp (order book: EUR 1.0bn; new issue premium: +8bp). OP Mortgage Bank (FI) also approached investors with a new benchmark, albeit with a shorter term of just 3.3 years (guidance: ms +28bp area). The deal, which featured a volume of EUR 1.0bn (new issue premium: +6bp), was priced five basis points tighter (ms +23bp) and ultimately generated orders in the amount of EUR 1.5bn. The high level of issuance activity this week continued into Tuesday, when another two deals were placed. In addition to a covered bond issued by DZ HYP (DE), DNB Boligkreditt (NO) also successfully approached investors with a covered bond in the amount of EUR 1.25bn. As such, the new issuance volume for the first two trading days of this week alone stands at EUR 4.0bn – and there's more where that came from!



Issuer	Country	Timing	ISIN	Maturity	Size	Spread	Rating	ESG
DNB Boligkreditt AS	NO	07.11.	XS2717426220	5.0v	1.25bn	ms +30bp	- / Aaa / AAA	-
DZ HYP AG	DE	07.11.	DE000A351XS1	3.7y	0.50bn	ms +16bp	- / Aaa / AAA	-
OP Mortgage Bank	FI	06.11.	XS2717292788	3.3y	1.00bn	ms +23bp	- / Aaa / -	-
Erste Group Bank AG	AT	06.11.	AT0000A38H91	5.5y	0.75bn	ms +40bp	- / Aaa / -	-
Deutsche Bank AG	DE	06.11.	DE000A352BT3	5.3y	0.50bn	ms +26bp	- / Aaa / -	-
Iccrea Banca SpA	IT	31.10.	IT0005569964	4.0y	0.50bn	ms +75bp	- / Aa3 / -	-

Source: Bloomberg, NORD/LB Markets Strategy & Floor Research (Rating: Fitch / Moody's / S&P)

## EUR sub-benchmark segment: green deal from Austria

Yesterday, Oberösterreichische Landesbank (ticker: OBLB) made an appearance on the EUR sub-benchmark market with a green covered bond. OBLB opted to place a 4y bond in the amount of EUR 250m with investors. The re-offer spread was finally fixed at ms +50bp (guidance: ms +50bp area). At present, including yesterday's deal, OBLB has five EUR sub-benchmark issues outstanding, including two in green format, which makes the bank one of the most active Austrian issuers in this market segment. Overall, with an issuance volume of EUR 6.8bn in 2023 (FY 2022: EUR 8.0bn), the EUR sub-benchmark segment has been slightly weaker than in the previous year. In terms of potential spread widenings, we believe that the EUR sub-benchmark segment is actually somewhat more exposed than the EUR benchmark segment, which we would put down to the lower liquidity in this submarket.

#### The covered bond market under the influence of the ECB's decisions and...

As we had expected, the ECB opted not to make any further adjustments to the key interest rates at the most recent meeting of the Governing Council on 26 October, thereby ushering in an initial pause to interest rate movements at the very least (cf. NORD/LB Fixed Income Special). We see this pause — which most likely also marks the interest rate peak for the single currency area — as a result of weak economic activity. Although some yield-oriented investors who share this view could see increased interest in buying covered bonds at the interest rate peak, we see little new impetus for covered bonds in view of the ECB meeting. This is also because the Governing Council has not given any guidance on other monetary policy control parameters that could at least indirectly influence the segment of covered issuances.

#### ...developments with regard to lending and deposits

In addition to the published economic indicators, the Governing Council may have based its decision on weakening lending data. In this context, the ECB Bank Lending Survey does at least paint a clear picture of the (weak) situation (cf. press release). The falling demand for private real estate financing is also relevant for the covered bond segment. Another finding is that the contraction of the ECB's balance sheet also increases the pressure on liquidity and funding. In terms of retail funding, the risk experts at Scope have taken a closer look at the worsening situation and have reached the conclusion that the refinancing component of retail customer deposits has reached a turning point, as they have declined for the first time in 20 years. From the perspective of Scope, the elimination of a cheap source of refinancing would also have an impact on the profitability of European financial institutions. In the past, we have repeatedly pointed out the implications of dwindling customer deposit portfolios, including for the covered bond segment. In fact, both the supply forecast for 2023 and 2024 are based on significantly positive impetus for issuance activities in the EUR benchmark segment.



#### Moody's presents Sector Report on the South Korean covered bond market

As part of a recent Sector Report, Moody's commented on South Korea (officially: Republic of Korea). The discussion focuses on the implications of the new interest rate environment and property prices on the affordability of home ownership. On the one hand, the combination of high mortgage rates and recovering house prices would increase the risk profile for new loans, while on the other, growth in real estate prices would improve the credit quality of loans that have been in South Korean issuers' cover pools for a long time already. Also based on the assumption that the Bank of Korea has reached the end of its cycle of interest rate hikes, Moody's also expects a further (albeit marginal) recovery in real estate prices in the course of 2024. At the same time, financing costs for private households remain high due to the fact that interest rate cuts are not expected any time soon. Despite activity in the South Korean economy being robust, no sustained improvement in terms of affordability is expected. In our opinion, the credit quality – especially of EUR benchmarks - remains unaffected by this. The risk experts from Moody's have also underlined that the primary source of payment is not the cover pool, but the issuer itself. In South Korea, three issuers have outstanding covered bonds in the EUR benchmark format. At 100%, the exceptionally high proportion of ESG deals is certainly worth highlighting. We expect robust generic growth in the sub-market, which we believe is also likely to extend to inaugural EUR benchmark deals.



# Market overview SSA/Public Issuers

Authors: Dr Norman Rudschuck, CIIA // Christian Ilchmann

#### LfA autumn balance sheet: Q3 lending highest to date in 2023

On 2 November, LfA Förderbank Bayern (ticker: BAYLAN) published a review of the first three quarters of 2023. Loans of almost EUR 1.6bn were granted to support the Bavarian economy in the first nine months, of which more than EUR 1.2bn were made available under financing programmes. Demand for promotional loans was also stronger in the third quarter than in the previous two quarters. Compared with the record-breaking first nine months in 2022, this had meanwhile returned to normal (-20%). Over 2,600 small and medium-sized enterprises (SMEs) and municipalities received support from LfA up to the end of September. Once again, demand was strongest for the LfA promotional pro-grammes for start-ups and succession arrangements (EUR 325m) as well as growth pro-jects including modernisation measures (EUR 575m). The growth in demand for the Innovation Loan 4.0 programme recorded since the beginning of the year also continued in Q3, allowing the bank to support SMEs as well as start-ups and freelancers with digitalisation and innovation projects. Under its Innovation Loan 4.0 programme, LfA committed loans of around EUR 150m up to the end of September (+50% Y/Y). Hubert Aiwanger, Bavarian Minister of Economic Affairs, Regional Development and Energy, commented: "A strong promotional bank plays a key role for the economy, especially in times of heightened uncertainty. Despite the fall in demand compared with last year's strong figures, many companies still make use of the LfA's attractive products to face the future with confidence. The Bavarian economy remains innovative and dynamic, while benefiting from the financing provided by LfA." Dr Bernhard Schwab, Chairman of the Management Board of LfA, added: "The third quarter revealed increased demand for our promotional products. Besides those designed to help start-ups and promote growth, there was particular interest in our Innovation Loan 4.0 programme. This is a pleasing result, particularly against the background of the current uncertainty dominating the overall economic situation. Working with our partner banks, we carry out regular reviews to identify how we can best meet the needs of SMEs with our products."

## Bremen: October tax estimates project additional revenues fraught with risk

The result of the October estimate of taxes reveals a slight improvement in revenues for Bremen (ticker: BREMEN). The Tax Estimation working group forecasts a net increase of EUR 99m for the city over the coming year compared with the estimate of taxes in May 2023. The city state can expect total revenues of around EUR 4.2bn overall in 2024. Growth in revenues of EUR 220m is expected for 2025 (total: EUR 4.4bn), however, only EUR 40m of this is secured to some extent, while the far greater part is still fraught with risk. In addition to higher allocations under the municipal financial equalisation scheme (2023: EUR 471m; 2025: EUR 498m), one reason for this is the positive trend in trade tax revenues, which are expected to increase by EUR 30m next year and EUR 73m in 2025 compared with 2023. More detailed insights into the situation facing the German Laender can also be found in our NORD/LB Issuer Guide – German Laender 2023.



#### NIB: results for Q3 – strong earnings and green transformation

The Nordic Investment Bank (ticker: NIB) presented its Q3 results on 1 November. In the first nine months of 2023, NIB achieved a net profit of EUR 195m (previous-year period: EUR 84m). The increase is primarily attributable to higher key results in the form of net interest income and unrealised gains from financial transactions. At the same time, new commitments came to around EUR 2bn (EUR 2.8bn). These were mainly used to finance decarbonisation measures as well as the expansion of renewable energies and the electricity distribution networks in Scandinavia. In the first nine months of 2023, projects that were rated "good" or "excellent" for ESG purposes accounted for 99.8% of the total amount of loans disbursed and consequently exceeded the self-imposed target of 95%. The focus on green transformation is clear in the result of the environmental mandate, the share of which has reached a historic high for NIB. In August, NIB expanded its presence in the Baltics by opening a new office in Riga. André Küüsvek, NIB Chairman and CEO, commented: "It is a matter of the utmost importance for NIB to recognise the priorities of our member countries and to know how we can support them. [...] (A) continuous dialogue is particularly valuable, as we are faced with major geopolitical challenges throughout the world that also affect our region. As an international financial institution, we play a stabilising role in our region and simultaneously support our clients." To be able to satisfy high demand for financing, NIB raised new funding of EUR 6.7bn on the capital market in the first nine months of 2023, including two benchmark bonds in USD and a sustainability bond of SEK 2bn.

## **CEB** present half-yearly results

At the end of October, the development bank of the Council of Europe (ticker: COE) presented its half-yearly report. Despite a challenging and volatile financial environment, the CEB's financial situation proved to be resilient in the first half of the year. As of 30 June 2023, the net profit came to EUR 54.6m (H1/2022: EUR 48.2m), representing growth of around 13%. This is primarily due to the positive trend in the interest margin (growth: EUR 9.7m), which was attributable to higher earnings from securities and the active management of liquidity and interest rate positions. The CEB's balance sheet total amounted to EUR 35.7bn (+13.2%) at the end of June, which was in turn attributable to cyclical activity in Finance/Treasury during the year. Furthermore, the accession of Ukraine as a full member of the bank in June 2023 was a particular milestone. The CEB's regulatory indicators remained within the approved limits in the first half of 2023. The bank reported neither NPLs nor any defaults in the period under review. Up to 30 June 2023, 22 new projects amounting to EUR 2.2bn were approved and loans of EUR 935m were disbursed. The portfolio of approved projects awaiting financing has now reached EUR 10.4bn (growth: EUR 1.3bn). CEB was not inactive on the capital market either, issuing 21 bonds with a maturity of more than one year worth EUR 5.3bn in total in the first half of 2023, compared with 15 bonds worth a total of EUR 5.4bn in the first half of 2022. They included three social inclusion bonds (SIB) – one SIB with a maturity of seven years in the amount of EUR 1.0bn in April as well as an SEK-denominated SIB with a maturity of five years in the amount of 650m and an SIB with a maturity of three years in the amount of USD 1.0bn (both in May). CEB has been a pioneer in this segment since it issued its first SIB in 2017.



#### EIB and ICO: just under EUR 1bn to finance SMEs and green projects

The EIB (ticker: EIB) participated in the first issue of asset-backed securities by Sabadell Consumer Finance totalling EUR 380m. Instituto de Crédito Oficial (ticker: ICO) invested EUR 95m at the same time to facilitate access to funding for SMEs and the self-employed in Spain. The transaction will support green projects, while simultaneously supporting less developed regions in Spain, where the per capita GDP is less than 75% of the EU average. "The EIB Group works with ICO and Banco Sabadell on a regular basis to make it easier for SMEs and midcaps to access funding and, by doing so, to boost their competitiveness and resilience. Together, we shall adopt a new approach to develop attractive lending solutions that will help companies remain in business and encourage investment. The transaction will generate substantial additional benefits by encouraging equitable growth and convergence between EU regions, which is one of the key objectives of the EIB's financing activity," says EIB Vice-President Ricardo Mourinho Félix.

#### **Primary market**

Following our break over the public holiday, we can report on three benchmark deals, two taps and various new mandates today. Yesterday (Tuesday) was particularly eventful, with the Free State of Thuringia (ticker: THRGN) starting proceedings. The aim was to raise a total of EUR 500m (WNG) with a five-year maturity. The spread was already fixed in advance at ms -2bp, but no information on the order book has been published in the meantime. Subsequently, our French neighbour in the shape of Société Anonyme de Gestion de Stocks de Sécurité (ticker: SAGESS) issued a new benchmark in the amount of EUR 500m (WNG) with a six-year maturity. With guidance of 60 basis points (area) above the French curve (reference: FRTR 0% 11/25/29), the order books rose to over EUR 6.2bn, meaning that the deal finally went through six basis points tighter. They were followed on the market by Islamic Development Bank (ticker: ISDB) with a benchmark deal worth EUR 550m with a five-year maturity. At ms +33bp, the deal was ultimately marginally oversubscribed at EUR 580m. Last week, Hesse (ticker: HESSEN) increased its 2028 bond by EUR 250m. In line with the guidance, it was printed at ms -1bp, with the bid-to-cover ratio amounting to 2.06x. Following Reformation Day, it was followed by Kreditanstalt für Wiederaufbau (ticker: KFW) with a tap of its green 2032 bond worth EUR 1bn. With a guidance of ms +3bp area, the order books ultimately reached EUR 2.3bn, meaning that the final spread tightened to ms +2bp. We have noted the following new mandates to report on: a newcomer to the capital market is planning to make its debut with a five-year EUR benchmark, namely Hungarian Export-Import Bank (ticker: MAEXIM). We shall rapidly see Österreichische Kontrollbank (ticker: OKB) come to the market with the same target maturity but a specific amount of EUR 500m (WNG) and a green label. Subsequently, mandates were issued for a tap of the 2030 bond issued by Agence France Locale (ticker: AFLBNK), which is to be increased by EUR 250m (WNG). We expect the associated deals to feature on screens within the next few days.

Issuer	Country	Timing	ISIN	Maturity	Size	Spread	Rating	ESG
ISDB	SNAT	07.11.	XS2708355115	5.0y	0.55bn	ms +33bp	AAA /Aaa / AAA	-
SAGESS	FR	07.11.	FR001400M048	6.0y	0.50bn	ms +39bp	-/-/AA	-
THRGN	DE	07.11.	DE000A352BS5	5.0y	0.50bn	ms -2bp	AAA / - / -	-

Source: Bloomberg, NORD/LB Markets Strategy & Floor Research (Rating: Fitch / Moody's / S&P)



# Covered Bonds

# Norway: Creation of SpareBank 1 Sor-Norge

Author: Dr Frederik Kunze

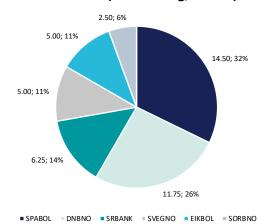
#### Two becomes one: SpareBank 1 Sor-Norge

On 26 October 2023, the executive bodies of SpareBank 1 Sorost-Norge (ticker: SOON) and SpareBank 1 SRBANK ASA (ticker: SRBANK) gave the green light for a merger of the two banks. Approval from the shareholders' meetings of both banks and the Norwegian supervisory authorities is still outstanding, meaning that the merger is, according to the two banks, unlikely to be completed before July 2024. The merger will create Norway's largest savings bank, SpareBank 1 Sor-Norge. Initial estimates indicate that the new bank will have assets under management of NOK 500bn (approximately EUR 42bn) and a gross loan book of NOK 375bn (EUR 32bn). The merger is expected to increase competitiveness, expand the bank's market presence and make it more attractive to clients, employees and shareholders. The newly created bank will have a strong presence in the south of Norway. An active issuer in the EUR benchmark segment for covered bonds, namely SRBANK, will be part of the newly created bank. We therefore deduce that the "new" SpareBank 1 Sor-Norge will also have recourse to funding via covered bonds.

# Classification in the Norwegian EUR benchmark segment

Six Norwegian issuers in total have issued covered bonds in the EUR benchmark segment, which currently have an outstanding volume of EUR 46.3bn. SRBANK is one of the three largest Norwegian covered bond issuers with nine deals amounting to EUR 6.25bn. To date, three Norwegian issuers have ventured onto the market in 2023, successfully placing covered bonds worth EUR 3.5bn with investors. Th new issuance volume in the EUR benchmark segment is therefore somewhat lower than in previous years. One possible explanation is that placements in domestic currency (NOK) also play a significant role for Norway's covered bond issuers in addition to EUR issues.

## NO: EUR benchmarks (outstanding; EURbn)



Source: NORD/LB Markets Strategy & Floor Research

NO: EUR benchmarks (maturities; EURbn)



■DNBNO SVEGNO ■FIKBOI ■SPAROI ■SRBANK ■SORBNO ■SBANBK



#### SpareBank 1 Sorost-Norge: already indirectly active on the covered bond market

SpareBank 1 Sorost-Norge, which is based in Sandefjord in the south of Norway, is Norway's seventh largest savings bank and focuses its business activities on the "Vestfold og Telemark" region as well as the southern part of the former Buskerud region. SOON has only been operating in its present form and under its current name since 2022 - following the successful mergers with two other savings banks, which meant that it was better able to exploit economies of scale and increase its competitiveness. The bank offers its retail and corporate clients all the services of a universal bank. The funding structure of SOON consists largely of customer deposits and is supplemented selectively by capital market-based funding instruments. As part of the SpareBank 1 Alliance, SOON can also raise funding on the market via its investments in SpareBank 1 Boligkreditt and Spare-Bank 1 Naeringskreditt. To this end, the bank will transfer parts of its loan portfolio to one of the other two banks. SOON is also indirectly active on the covered bond market via its investment in SpareBank 1 Boligkreditt (January 2023: 12.2%). The bank's wholesale funding is also supplemented by issues of senior preferred and senior non-preferred bonds. The bank last approached the market with a green senior non-preferred bond worth NOK 700m.

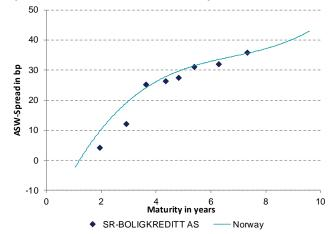
#### SpareBank 1 SRBANK ASA: also part of the SpareBank 1 Alliance

SpareBank 1 SRBANK is also part of the SpareBank 1 Alliance but does not have any investments in SpareBank 1 Boligkreditt. Rather, SRBANK operates on the covered bond market through its 100% subsidiary SR-Boligkreditt. The bank last placed a covered bond worth EUR 1.0bn on the market for EUR benchmarks in August 2022. With its first green covered bond in 2019, the bank highlighted its efforts to support the sustainable transformation of Norwegian society. Benedicte Schilbred Fasmer (CEO of SRBANK) emphasises the fact that the merger will create Norway's largest saving bank, which will be a strong competitor among the commercial banks in Norway as well as the Nordic countries in general. In terms of its balance sheet total (Q3 2023: NOK 362.8bn), SRBANK is almost four times as big as SOON. SRBANK concentrates its business in the south and west of Norway and is the market leader in its home market Rogaland. The business areas of the two banks involved in the merger therefore overlap. Please refer to the NORD/LB Issuer Guide — Covered Bonds for a more detailed analysis of the issuer.

# Programme data

J	
30 September 2023	Mortgage
Covered bonds outstanding	EUR 9,033m (NOK 81,682m)
Cover pool volume	EUR 7,197m (NOK 102,522m)
Current OC (voluntary / legal)	20.5% / 5.0%
Type primary cover	100% Residential
Main country	100% Norway
Number of loans	50,298
Average loan size	EUR 0.175m (NOK 1.988m)
Share of 10 largest exposures	0.2%
NPL	0.0%
Fixed interest (Cover Pool / CBs)	0.0% / 84.2%
WAL (Cover Pool / CBs)	17.1y / 5.8y
CB Rating (Fitch / Moody's / S&P)	- / Aaa / -

## Spread overview (BMK) – Norway



Source: Issuer, rating agencies, Bloomberg, NORD/LB Markets Strategy & Floor Research



#### New bank offers the opportunity to leverage synergies

The merger of the two banks under the newly created name SpareBank 1 Sor-Norge will create Norway's second largest financial institution. The overlapping business models, regional links and the structure of the two banks offer the opportunity to leverage various synergies, reduce costs and ultimately boost earnings. The merged bank is expected to have a market-leading position in the brokerage of real estate and in accounting and consulting services. The two banks view the merger as a good basis for generating further growth. SOON has a 6.28% stake in the SpareBank 1 Alliance via SpareBank 1 SamSpar, although it is expected to sell off this stake in future. However, the newly created bank intends to remain a driving factor in the SpareBank 1 Alliance via its participation in SRBANK. It was not clear from the press releases which bank will issue covered bonds in future. However, it must be assumed that the newly created bank will carry out its covered bond issues under the umbrella of SRBANK Boligkreditt. The merger of the two banks is planned to be completed on 1 July 2024, until then it will be business as usual for both banks.

#### Conclusion

The merger of the two banks will create a new heavyweight on the Norwegian banking market with an estimated loan portfolio of NOK 375bn, of which 65% is attributable to retail banking. The striking synergy effects should allow the bank to protect its good earnings situation and strong capital ratios (compared with others in the sector) – it may even be able to improve these. We expect that the new bank's issuance activity on the covered bond market for EUR benchmarks will increase in line with the expansion in its loan portfolio and look forward to reporting on the first bonds to be issued by SpareBank 1 Sor-Norge.



# SSA/Public Issuers ECB: PEPP versus TPI – or: (re)investing where others like to go on holiday

Authors: Dr Norman Rudschuck, CIIA // Christian Ilchmann

# PEPP - where things stand at present

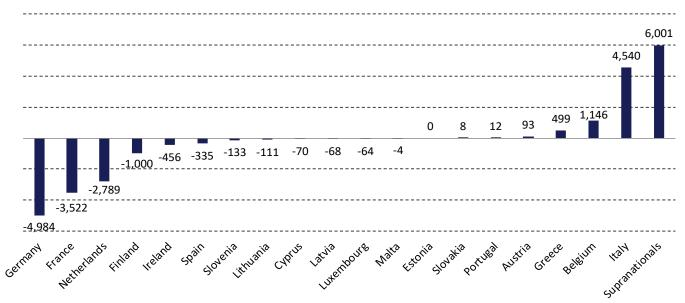
We last reported on developments in the context of the Pandemic Emergency Purchase Programme (PEPP) in March of this year. Back then, there were, if anything, signs of a reduction in holdings from periphery countries. The ECB seemed to have resumed acting more on the basis of the adjusted capital key in order to smooth percentage differences. Eight months have since passed, but geopolitical and (macro)economic conditions have so far not improved for the better. As a reminder: the PEPP was launched in March 2020 in response to the risks posed to the monetary policy transmission mechanism and prospects for the eurozone arising from the outbreak of COVID-19. The programme was increased by EUR 600bn from its original size of EUR 750bn as early as 04 June 2020, and then by a further EUR 500bn on 10 December 2020 to a total of EUR 1,850bn. Fundamentally, any security that was eligible for purchase under the APP would also be eligible for purchase under the PEPP, plus Greek sovereign paper. The ECB's Governing Council announced on 15 June 2023 that reinvestments under the APP would be discontinued from July 2023. Net purchases under the PEPP were carried out until the end of March 2022, although not to the full EUR 1,850bn. On a cumulative basis, the portfolio as per 30 September 2023 amounted to a total of nearly EUR 1,668bn. Announcements regarding reinvestments made by the ECB have been noteworthy and relatively transparent compared with those relating to the APP: according to the forward guidance, the principal amounts of securities maturing are to be reinvested on a flexible basis at least until the end of 2024 in order to avoid adversely affecting the course of monetary policy. However, the size of forthcoming maturities remains shrouded in mystery. This is especially relevant in the case of the SSA segment: the securities of public issuers account for nearly 97% or EUR 1,616bn. Next year, the ECB will again be among the biggest investors in the secondary market through its reinvestments. In addition, apart from the PEPP, the ECB Governing Council approved the establishing of a monetary-policy instrument in July 2022 to ensure monetary policy transmission - the Transmission Protection Instrument (TPI). The aim of the TPI is to ensure an effective transmission of monetary policy and to support a uniform monetary policy across all eurozone countries. The "singleness" of the monetary policy is a precondition for the ECB to be able to deliver on the primary mandate of the Eurosystem, namely ensuring price stability. The TPI could be activated especially in order to counter unwarranted, disorderly market dynamics that pose a serious threat to the transmission of monetary policy across the euro area. Purchases are not restricted in terms of volume. The TPI has not been used to date. As President Lagarde again stressed at the ECB press conference in September, the first line of defence remains flexibility in the reinvestment of principal amounts of maturing securities in the Pandemic Emergency Purchase Programme (PEPP) portfolio.



#### Reinvestment overwhelmingly in southern states

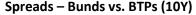
The data published every two months by the ECB gives some indication of how the PEPP portfolio is being restructured through reinvestment. In the past, we have stressed on a number of occasions that portfolios "breathe" and therefore that a strict analysis of (historical) purchases under the ECB capital key makes little sense. In addition, ECB President Lagarde repeatedly stresses the flexibility of PEPP purchases. Meanwhile, data for the months of March to September seem to confirm that the first line of defence is working. The high maturities of Germany, the Netherlands and Spain – EUR 17.9bn in total – stand out above all and have been restructured mainly towards Greece, Italy, Belgium and supranationals since the spring. As regards the frequently discussed spreads of German sovereign bonds versus Italian, Greek, French and Spanish paper, there has been a degree of volatility since July 2022. In contrast, a temporary spread high between Italian and German sovereign bonds of up to 242 basis points did prompt the ECB to convene an emergency meeting. For comparison purposes: during the euro crisis at the end of 2013, these spreads stood at around 500 basis points. At the beginning of March, fuelled not least by a potential conflict between the Italian government under Giorgia Meloni and the European Commission surrounding an increase in budget targets, the yield of Italian sovereign bonds came very close to the level during the financial crisis. It is likely that the ECB felt encouraged to act again once new investment under the PEPP had come to an end. Since then, there has been around EUR 4.5bn in net reinvestment in Italian paper, although the amount had come down again by the end of Q3 2023. There were also positive net reinvestments during the same period involving supras (EUR 6bn), Belgium (EUR 1.1bn), Greece (EUR 500m) and to a much lesser extent Austria (EUR 93m), Portugal (EUR 12m) and Slovakia (EUR 8m). On the other hand, since March, German paper amounting to around EUR 5bn has matured and been reinvested elsewhere. In France, the equivalent figure is around EUR 3.5bn, followed by the Netherlands at EUR 2.8bn, although this amount was not reinvested. Consequently, there is very clear evidence of a reallocation of reinvestment amounts in the direction of southern and south-eastern Europe.

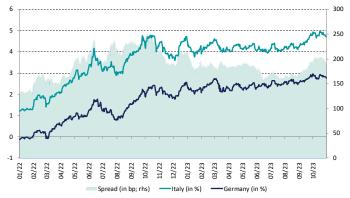




Source: ECB, NORD/LB Markets Strategy & Floor Research







#### Spreads - Bunds vs. SPGs (10Y)



Spreads - Bunds vs. OATs (10Y)



Spreads - Bunds vs. GGBs (10Y)



Source: Bloomberg, NORD/LB Markets Strategy & Floor Research

## Where does the ECB's focus lie? Probably not so much on the TPI

According to the ECB, the TPI enhances the tools at its disposal and it could be activated in order to counter unwarranted, disorderly market dynamics that pose a serious threat to the transmission of monetary policy across the euro area. By safeguarding the transmission mechanism, the TPI will allow the ECB Governing Council to deliver more effectively on its price stability mandate. But who and what actually decides the whole tenuous issue of what constitutes "unwarranted" market dynamics?

# Without preliminary restrictions on volume

Subject to the set criteria being met, the Eurosystem will be in a position to purchase securities in the secondary market that have been issued in countries where financial conditions have deteriorated – something that would not be justified by country-specific fundamentals – in order to counter risks to the transmission mechanism to the requisite extent. Who then decides when and to what extent a widening of BTPs in the context of a political resignation is or was still fundamentally warranted after a downgrade or any other events? And at what point does this stop being the case? From a surge of 13 basis points, or not until 29.3 basis points onwards? In this respect, we are still just as much in the dark as before. According to a press release of July 2022, the extent of TPI purchases would definitely depend on the severity of risks to monetary policy transmission. From our point of view, this answer was especially important last year: at the start of the programme (i.e. ex ante), purchases were **not** limited in terms of volume.



#### What parameters is the ECB setting for itself?

Purchases under the TPI will concentrate mainly on public-sector securities (marketable securities from central and regional governments and agencies as defined by the ECB). In this instance, there should not be any major differences in relation to the PEPP or PSPP – i.e. sovereign bonds, supranationals, Laender and other regions, development banks and other European agencies. The framework is clearly limited to one to ten years. Under the PSPP and PEPP, purchases of up to 31 years (minus one day) were possible. The purchase of private sector paper might also be considered if applicable (at a later stage).

#### **Eligibility criteria**

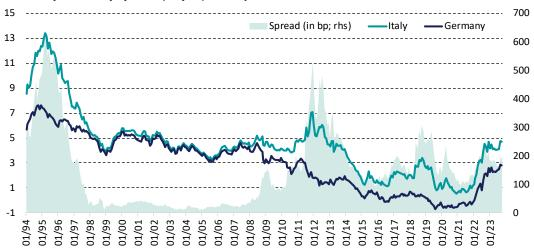
The ECB Governing Council will – for whatever reason it may be – take into account an only partly disclosed, but nevertheless cumulative list of criteria in order to judge whether states in which the Eurosystem is able to make purchases under the TPI pursue sound and sustainable financial and macroeconomic policies. The criteria will be input into the ECB Governing Council's decision-making process and will be adjusted dynamically to the unfolding risks and conditions to be addressed. Publicly accessible criteria include: (1) compliance with the EU fiscal framework: not being subject to an excessive deficit procedure, or not being assessed as having failed to take effective action in response to a European Council recommendation under Article 126(7) of the Treaty on the Functioning of the European Union (TFEU); (2) absence of severe macroeconomic imbalances: not being subject to an excessive imbalance procedure or not being assessed as having failed to take the recommended corrective action related to a European Council recommendation under Article 121(4) TFEU; (3) fiscal sustainability: in ascertaining that the trajectory of public debt is sustainable, the Governing Council will take into account, where available, the debt sustainability analyses by the European Commission, the European Stability Mechanism, the International Monetary Fund and other institutions, together with the ECB's internal analysis; (4) sound and sustainable macroeconomic policies: complying with the commitments submitted in the recovery and resilience plans for the Recovery and Resilience Facility and with the European Commission's country-specific recommendations in the fiscal sphere under the European Semester.

# TPI: Does the "I" stand for Italy? A case study

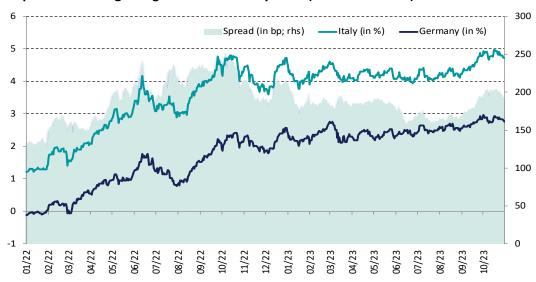
Normally, we do not express any decided opinion on the spreads of sovereign bonds since our coverage is first and foremost focused on supranationals, sub-sovereigns and agencies (or SSAs for short), and secondly on covered bonds. To a certain extent, the ECB is now forcing us to do the same with the TPI. Accordingly, we look first at the long-term chart since 1994 and come to the conclusion that prior to the introduction of the euro, Italy already had to pay interest of over 13% on its ten-year bonds. Even the 8% on German bonds may have driven out or missed the odd market participant. In anticipation of the introduction of the euro which had been decided, there was then what we regard as an unhealthy convergence of interest rates in the whole of Europe. It was thought that Germany would rescue everybody if there was ever a crisis. How was it going to work with an everincreasing debt mountain? If anything, Germany was the sick man of Europe until well into the 2010s and had enough to cope with in terms of its own restructuring. It succeeded in this and the euro crisis in particular (PIIGS) showed a marked differentiation in spreads in keeping with risk (flight-to-quality and flight-to-safety). Moreover, the average monthly spread of both countries since 1994 has been at 150.0bp. In 2023 so far, the equivalent value stands at 181.4bp on a daily basis. So, what was now the healthiest time and fair value?



## Germany and Italy: yields (10y %) incl. spread



## Graph since the beginning of 2022 on a daily basis (similar to above)



Source: Bloomberg, NORD/LB Markets Strategy & Floor Research

#### What is worrying Italy at the moment?

There is no doubt that Mario Draghi's resignation last year came at an unfortunate moment: after all, a reform package of EUR 191.5bn that Italy had designs on sourcing from the NGEU programme had previously been presented. As expected, the new government ranted about this and that relating to Brussels. Although these are just words on the face of it, the rating agencies are listening, and when it comes to other matters, they have to pay particular attention: in October, Giorgia Meloni's right-wing, populist government upgraded its deficit forecast for the full year 2023 from 4.5% to 5.3%. The projection for 2024 was corrected upwards from 3.7% to 4.3%. The government cited slower growth, rising interest rates and costly incentives for schemes aimed at renovating buildings and improving energy efficiency introduced by previous governments. It's always someone else's fault. And although this may be a popular sentiment among faithful voters, Meloni should bear in mind that pointing a finger at others always means pointing several fingers at oneself. It is not just investors who see it this way; the rating agencies do too. So, has Italy met the four criteria for activating the TPI mentioned above?



#### **Activating the TPI**

According to Madame Lagarde, any decision by the ECB Governing Council to activate the TPI would be based on a comprehensive assessment of market and transmission indicators, an evaluation of eligibility criteria and a judgement that the activation of purchases under the TPI is proportionate to the achievement of the ECB's primary objective (namely inflation of 2%). Purchases would either be terminated in the event of a lasting improvement in transmission or based on an assessment that persistent tensions can be attributed to country fundamentals. The example of Italy shows how difficult it is to understand these criteria from an external perspective. Italy would plunge into chaos if it occurred to a rating agency either to factor in a downgrade or link such a downgrade to the TPI. This would create a vicious circle. The fact that Italy is moving away from the criteria listed above is shown in every deterioration in the economic and financial situation. In view of a lack of transparency and the fact that only some criteria are in the public domain, it is hardly possible from an outside standpoint to make any serious judgement about whether or not Italy would be eligible for the TPI according to the ECB: the aim of protecting Italy would then be irrelevant. In any case, we have doubts as to whether the "new" instrument in the tool box is necessary at all. There would have been alternatives in view of the first line of defence of PEPP reinvestments and the OMTs, which have never been used.

#### Summary

The ECB has already demonstrated that it is flexible on several occasions, but it has also demonstrated a lack of transparency when it comes to reinvestments and volumes maturing. However, at this point in time, based on the data, we are able to say a posteriori that the first line of defence is working so far. Whereas spreads between German and Italian and between German and Greek sovereign bonds have stabilised in the wake of increased reinvestment by the ECB, the spreads of French paper have generally continued to rise. We will have to wait until the publication of new data at the beginning of December to get an idea of whether the ECB will respond and, if so, how. After the last meeting of the ECB Governing Council, President Lagarde stressed once again that principal amounts from securities purchases under the PEPP would continue to be reinvested at least until the end of 2024. At any rate, the future termination of the PEPP portfolio should be steered in such a way as to avoid any negative impact on the appropriate monetary policy course. So far, the newest instrument in the ECB's toolbox – the TPI – has not been used. In our view, if all the leeway in reinvestment under the PEPP is used, it will not be necessary to activate the TPI either in the short or medium term. It seems that the first line of defence is holding up. But what will the ECB do once PEPP reinvestments are discontinued at the end of 2024? This will depend on a range of factors: the macroeconomic situation in Europe, inflation, geopolitical goal posts. Given growing disparities within Europe lately, it seems entirely possible that the ECB will have to review the TPI at the latest in the second half of 2024. Until then, the ECB will continue to reinvest where others are fond of spending their holidays – let's be thankful for the PEPP as the first line of defence.

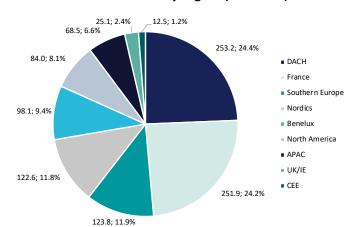


# Charts & Figures Covered Bonds

# **EUR** benchmark volume by country (in EURbn)

# 36.1; 3.5% 38.3; 3.7% 46.3; 4.4% 48.2; 4.6% 55.4; 5.3% 197.1; 19.0%

# EUR benchmark volume by region (in EURbn)



**Top-10 jurisdictions** 

Rank	Country	Amount outst. (EURbn)	No. of BMKs	There of ESG BMKs	Avg. issue size (EURbn)	Avg. initial maturity (in years)	Avg. mod. Duration (in years)	Avg. coupon (in %)
1	FR	251.9	243	21	0.96	9.4	4.9	1.26
2	DE	197.1	281	34	0.65	7.9	4.1	1.18
3	CA	84.0	62	0	1.33	5.5	2.8	1.12
4	NL	75.6	77	2	0.92	10.6	6.3	1.13
5	ES	70.2	55	6	1.16	11.2	3.4	1.97
6	AT	55.4	94	4	0.58	8.2	4.7	1.37
7	IT	48.2	58	2	0.80	8.8	3.7	1.56
8	NO	46.3	55	12	0.84	7.3	3.6	0.73
9	FI	38.3	42	4	0.90	6.9	3.5	1.39
10	AU	36.1	35	0	1.03	7.1	3.5	1.49

■ FR

■ DE

■ CA

= NL

ES AT

■ IT

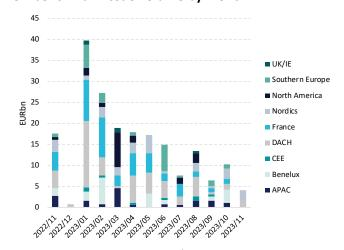
■ NO

■ FI

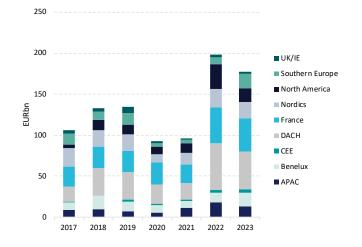
■ AU

Others

# EUR benchmark issue volume by month

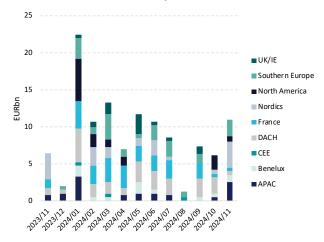


# EUR benchmark issue volume by year

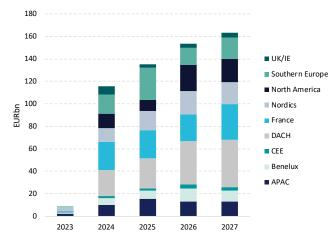




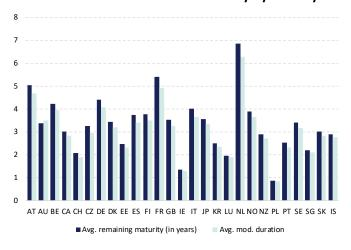
## **EUR benchmark maturities by month**



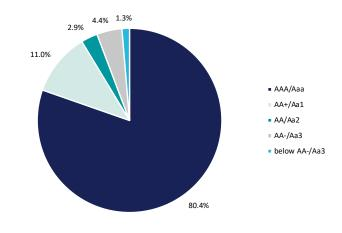
# EUR benchmark maturities by year



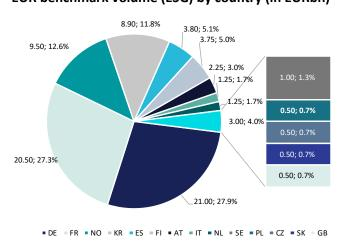
# Modified duration and time to maturity by country



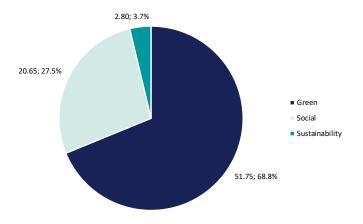
Rating distribution (volume weighted)



# EUR benchmark volume (ESG) by country (in EURbn)

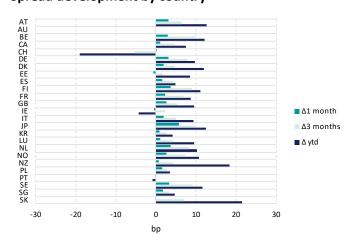


# EUR benchmark volume (ESG) by type (in EURbn)

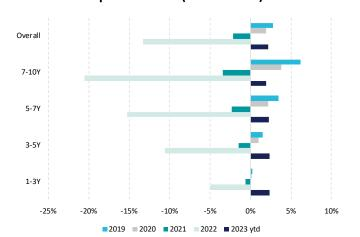




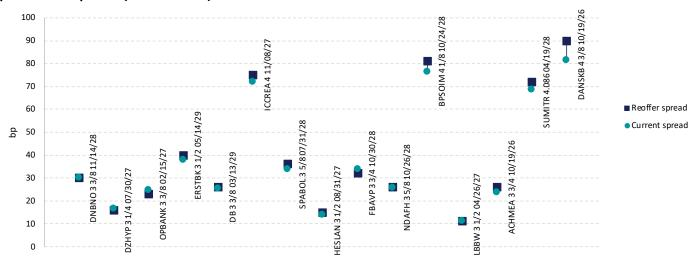
# Spread development by country



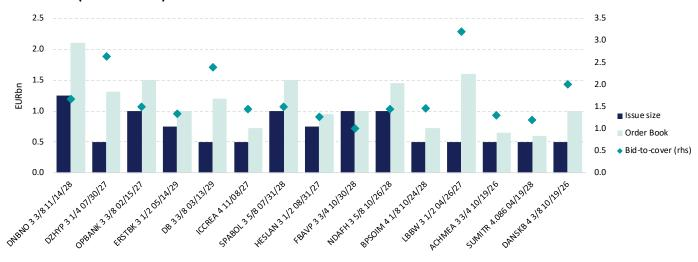
# **Covered bond performance (Total return)**



# Spread development (last 15 issues)

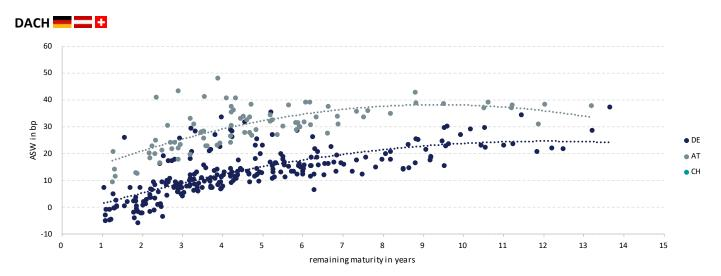


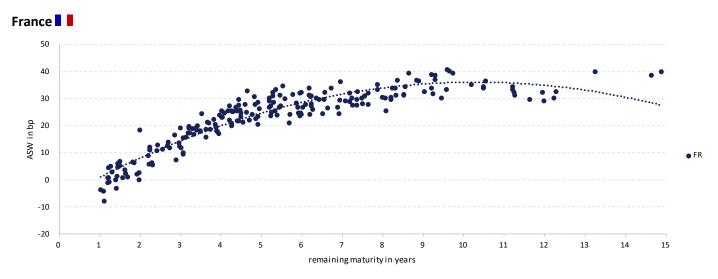
# Order books (last 15 issues)

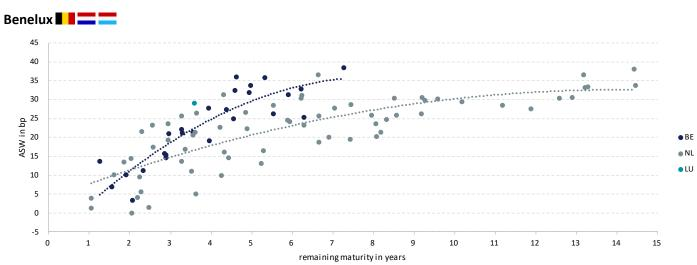




# Spread overview<sup>1</sup>

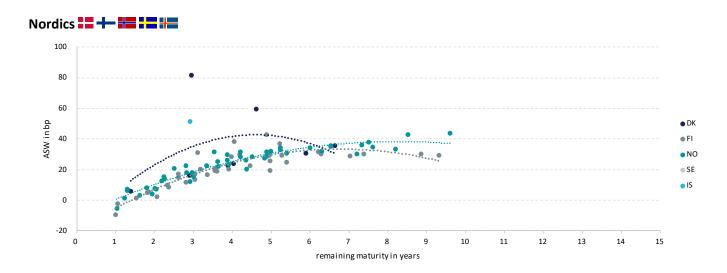


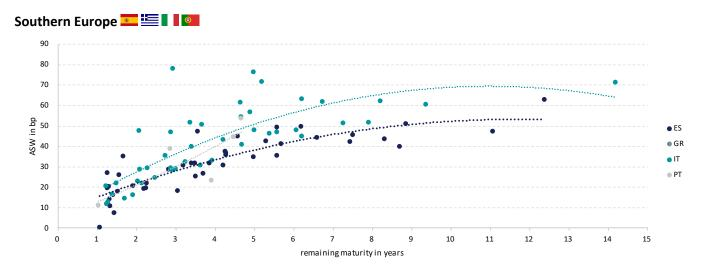


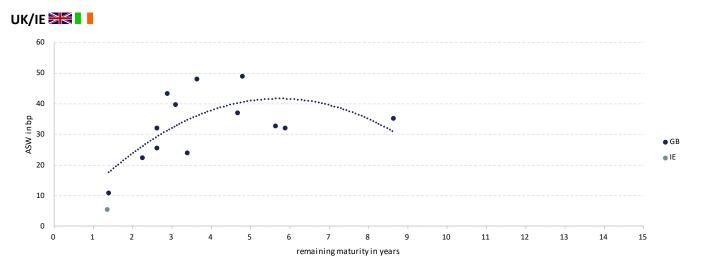


Source: market data, Bloomberg, NORD/LB Markets Strategy & Floor Research  $^1$ Time to maturity  $1 \le y \le 15$ 

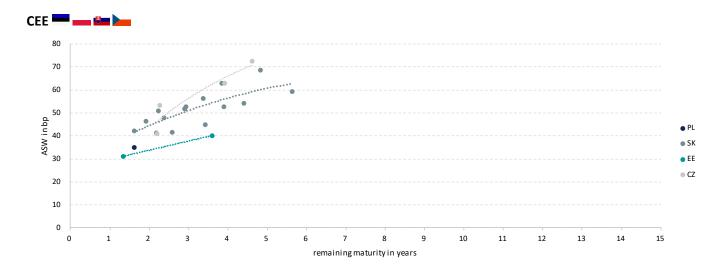


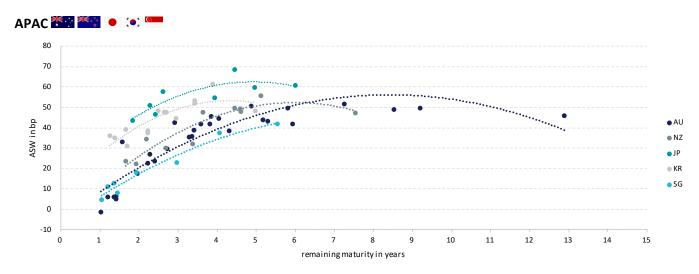


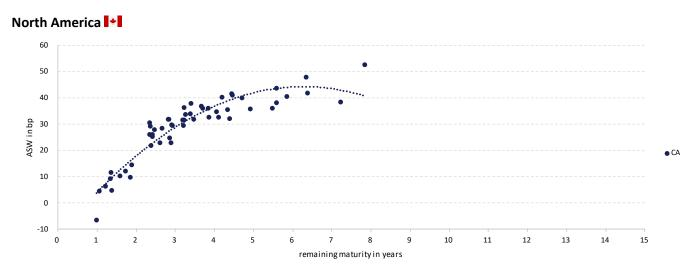








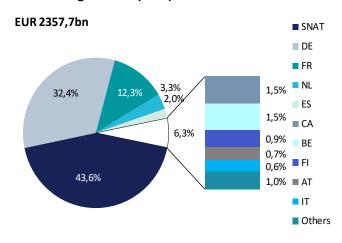






# Charts & Figures SSA/Public Issuers

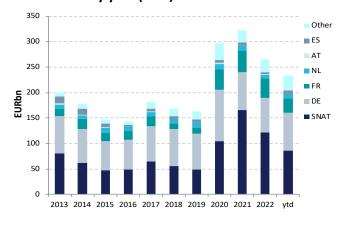
# **Outstanding volume (bmk)**



# Top 10 countries (bmk)

Country	Vol. (€bn)	No. of bonds	ØVol. (€bn)	Vol. weight. ØMod. Dur.
SNAT	1.028,5	230	4,5	7,9
DE	764,8	568	1,3	6,1
FR	289,8	198	1,5	5,9
NL	78,3	68	1,2	6,6
ES	48,0	66	0,7	4,6
CA	35,6	25	1,4	4,1
BE	35,2	38	0,9	10,7
FI	22,2	24	0,9	4,8
AT	17,3	21	0,8	4,6
IT	15,0	19	0,8	4,6

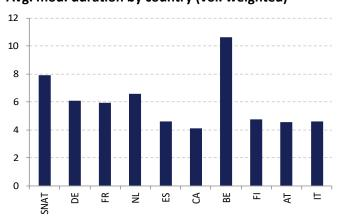
## Issue volume by year (bmk)



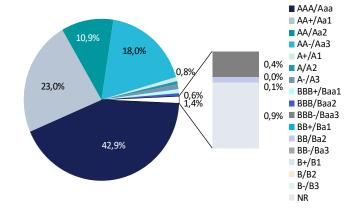
Maturities next 12 months (bmk)



Avg. mod. duration by country (vol. weighted)

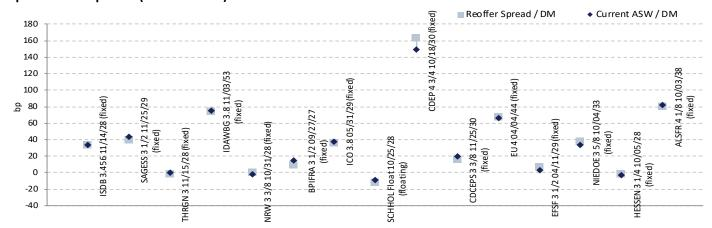


Rating distribution (vol. weighted)





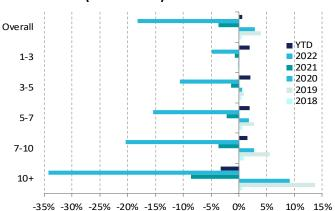
# Spread development (last 15 issues)



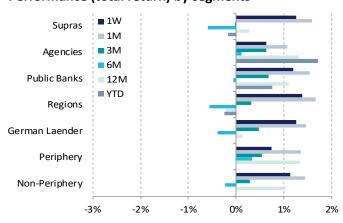
# Spread development by country



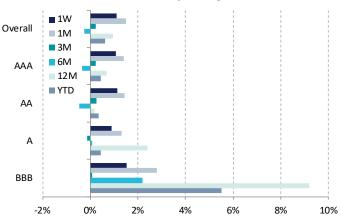
# Performance (total return)



# Performance (total return) by segments

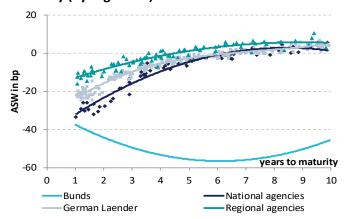


Performance (total return) by rating

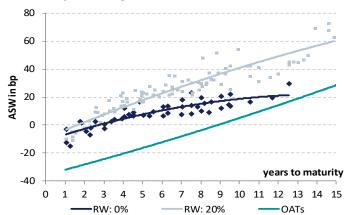




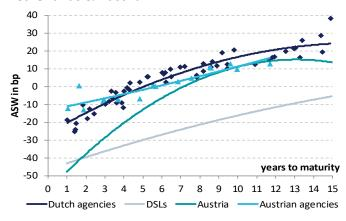




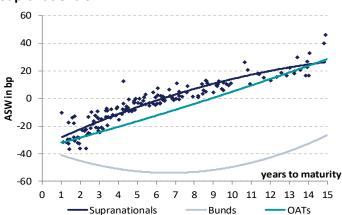
# France (by risk weight)



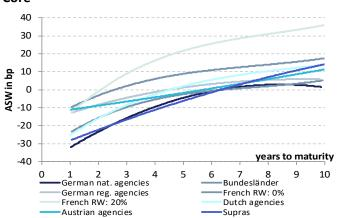
# **Netherlands & Austria**



# **Supranationals**

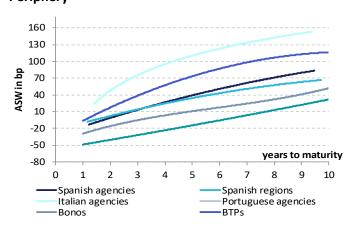


## Core



Source: Bloomberg, NORD/LB Markets Strategy & Floor Research

# **Periphery**





# ECB tracker

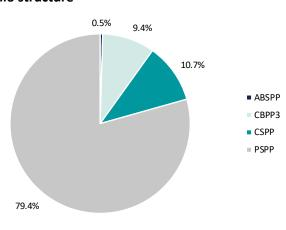
# **Asset Purchase Programme (APP)**

	ABSPP	СВРР3	CSPP	PSPP	APP
Aug-23	16,436	295,503	334,738	2,487,900	3,134,577
Sep-23	15,324	291,992	331,156	2,470,598	3,109,070
Δ	-1.096	-3.346	-3.377	-13.434	-21.253

# Portfolio development

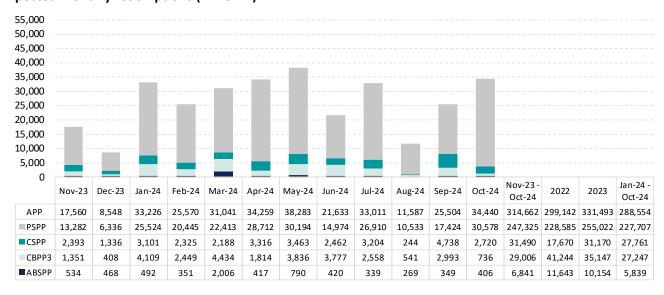
# 

## Portfolio structure



Source: ECB, NORD/LB Markets Strategy & Floor Research

# **Expected monthly redemptions (in EURm)**



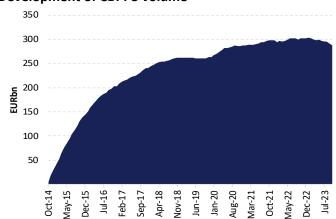
Source: ECB, Bloomberg, NORD/LB Markets Strategy & Floor Research



# **Covered Bond Purchase Programme 3 (CBPP3)**

#### Weekly purchases 0.00 0.00 0.00 0.00 0.0 -0.07 -0.5 -0.32 -0.52 -0.61 -1.0 EURbn -1.5 -1.74 -2.0 -2.04 -2.5 06.20.2023 15.09.2023 29.09.2023 22.09.2023

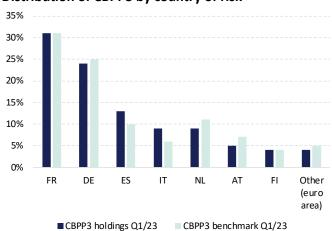
# **Development of CBPP3 volume**





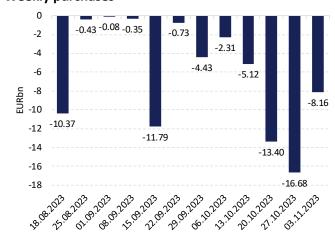


Distribution of CBPP3 by country of risk



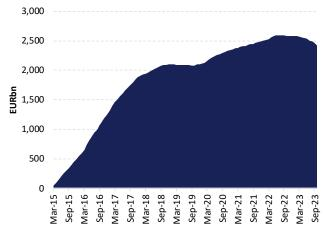
# **Public Sector Purchase Programme (PSPP)**

# Weekly purchases



Source: ECB, Bloomberg, NORD/LB Markets Strategy & Floor Research

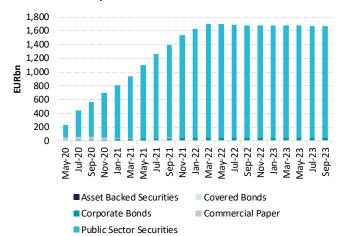
# **Development of PSPP volume**



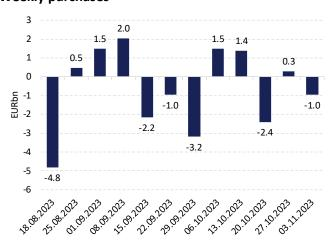


# **Pandemic Emergency Purchase Programme (PEPP)**

# Portfolio development



# Weekly purchases



# Breakdown of public sector securities under the PEPP

Jurisdiction	Holdings (in EURm)	Δ Holdings previous period	Adj. distribution key <sup>1</sup>	PEPP share	Deviations from the adj. distribution key²	Current WAM <sup>3</sup> (in years)	WAM of eligible universe <sup>4</sup> (in years)
AT	44,129	-1,028	2.6%	2.7%	0.0%	7.2	7.8
BE	56,941	-610	3.3%	3.4%	0.2%	6.0	9.4
CY	2,423	-156	0.2%	0.1%	0.0%	8.4	8.2
DE	393,313	1,135	23.7%	23.7%	0.0%	6.7	7.0
EE	256	0	0.3%	0.0%	-0.2%	6.7	6.5
ES	193,041	-2,722	10.7%	11.6%	0.9%	7.2	7.4
FI	25,953	565	1.7%	1.6%	-0.1%	7.5	7.7
FR	298,322	1,717	18.4%	18.0%	-0.4%	7.3	7.8
GR	38,260	-172	2.2%	2.3%	0.1%	8.5	9.1
IE	25,541	133	1.5%	1.5%	0.0%	8.8	9.2
IT	292,198	938	15.3%	17.6%	2.3%	7.0	6.9
LT	3,145	-2	0.5%	0.2%	-0.3%	9.3	8.6
LU	1,858	-110	0.3%	0.1%	-0.2%	6.0	8.3
LV	1,843	23	0.4%	0.1%	-0.2%	7.9	7.5
MT	604	-4	0.1%	0.0%	-0.1%	9.8	8.5
NL	80,598	-2,269	5.3%	4.9%	-0.4%	7.6	8.9
PT	33,921	127	2.1%	2.0%	-0.1%	7.0	7.7
SI	6,493	44	0.4%	0.4%	0.0%	8.4	8.8
SK	8,040	65	1.0%	0.5%	-0.5%	7.9	8.3
SNAT	153,089	2,000	10.0%	9.2%	-0.8%	9.9	9.0
Total / Avg.	1,659,970	-327	100.0%	100.0%	0.0%	7.4	7.6

 $<sup>^{\</sup>mathrm{1}}$  Based on the ECB capital key, adjusted to include supras  $^{\mathrm{2}}$  Based on the adjusted distribution key

<sup>&</sup>lt;sup>3</sup> Current WAM of public sector securities holdings under the PEPP <sup>4</sup> WAM of eligible universe of public sector securities holdings under the PEPP Source: ECB, Bloomberg, NORD/LB Markets Strategy & Floor Research



# **Appendix**

# Overview of latest Covered Bond & SSA View editions

Publication	Topics
31/2023 ♦ 25 October	■ Banks in Europe: the EBA Risk Dashboard in Q2 2023
	■ Teaser: Issuer Guide – Spanish Agencies 2023
30/2023 ♦ 18 October	Focus on covered bond jurisdictions: Canada in the spotlight
	A closer look at Newfoundland and Labrador
29/2023 ♦ 11 October	A covered bond view of Belgium
	<ul> <li>Funding of Canadian provinces – an overview</li> </ul>
28/2023 ♦ 27 September	■ The covered bond universe of Moody's: an overview
	<ul> <li>Update on DEUSTD – Joint German cities (bond No. 1)</li> </ul>
27/2023 ♦ 20 September	<ul> <li>Newcomer to the EUR benchmark segment: Bendigo and Adelaide Bank set to expand issuer base in Australia</li> </ul>
	■ Teaser: Issuer Guide – Austrian Agencies 2023
26/2023 ♦ 13 September	■ ECBC publishes annual statistics for 2022
	■ Teaser: Issuer Guide – Dutch Agencies 2023
25/2023 ♦ 06 September	Covered bond market on the growth path: OLB looks set to join the ranks of EUR benchmark issuers
	NORD/LB Issuer Guide German Laender 2023 published
24/2023 ♦ 19 July	■ Banks in Europe: EBA Risk Dashboard in Q1 2023
	ECB repo collateral rules and German Laender
23/2023 ♦ 12 July	Covereds: Half-year review and outlook for the second half of 2023
22/2023 ♦ 28 June	<ul> <li>Special publication on LCR classification and risk weights: a (regulatory) overview of the EUR benchmark segment</li> </ul>
	■ ESG bonds of German Laender – significant further development
21/2023 ♦ 21 June	ESG covered bonds: a look at the supply side
	■ Increasing exposure of E-supras to Ukraine
20/2023 ♦ 14 June	■ Moody's covered bond universe – an overview
	<ul> <li>Beyond Bundeslaender: Spanish regions</li> </ul>
19/2023 ♦ 07 June	■ ECB Preview: ECB's 25th anniversary and is still going strong
	Focus on legal requirements for covered bonds
18/2023 ♦ 24 May	<ul> <li>Repayment structures on the covered bond market: an update</li> </ul>
	Stability Council convenes for 27th meeting
17/2023 ♦ 17 May	■ ESG update 2023 in the spotlight
	<ul> <li>Development of the German property market</li> </ul>
	■ Transparency requirements §28 PfandBG Q1/2023
16/2023 ♦ 10 May	■ The ECB and the covered bond market: influences old and new
	Update: Joint Laender (Ticker: LANDER)
15/2023 ♦ 26 April	■ ECB preview: caught in two minds?
	■ EBA Risk Dashboard paints solid picture of Q4 2022
14/2023 ♦ 19 April	<ul> <li>Lending in the Eurozone and Germany</li> </ul>
	The French agency market – an overview
NORD/LD.	NORD/LD: NORD/LD: Pleamberg

NORD/LB: Markets Strategy & Floor Research NORD/LB: Covered Bond Research NORD/LB: SSA/Public Issuer Research Bloomberg: RESP NRDR <GO>



# Appendix Publication overview

#### **Covered Bonds:**

**Issuer Guide Covered Bonds 2023** 

**Covered Bond Laws** 

**Covered Bond Directive: Impact on risk weights and LCR levels** 

Risk weights and LCR levels of covered bonds (updated semi-annually)

<u>Transparency requirements §28 PfandBG Q2/2023</u> (quarterly update)

Covered bonds as eligible collateral for central banks

#### **SSA/Public Issuers:**

<u>Issuer Guide – German Laender 2023</u>

<u>Issuer Guide – European Supranationals 2023</u>

<u>Issuer Guide – French Agencies 2023</u>

<u>Issuer Guide – Dutch Agencies 2023</u>

<u>Issuer Guide – German Agencies 2022</u>

**Beyond Bundeslaender: Belgium** 

**Beyond Bundeslaender: Greater Paris (IDF/VDP)** 

**Beyond Bundeslaender: Spanish regions** 

# **Fixed Income Specials:**

ESG-Update 2023

**ECB: Now is not the time for forward guidance!** 

**ECB preview: Wait and see without calling it a pause** 

ECB: This rate terminates here – 99.9% sure



# Appendix Contacts at NORD/LB

# **Markets Strategy & Floor Research**



Dr Frederik Kunze
Covered Bonds/Banks
+49 172 354 8977
frederik.kunze@nordlb.de



Dr Norman Rudschuck, CIIA
SSA/Public Issuers
+49 152 090 24094
norman.rudschuck@nordlb.de



Christian Ilchmann
SSA/Public Issuers
+49 157 851 64976
christian.ilchmann@nordlb.de

Sales		Trading	
Institutional Sales	+49 511 9818-9440	Covereds/SSA	+49 511 9818-8040
Sales Sparkassen & Regionalbanken	+49 511 9818-9400	Financials	+49 511 9818-9490
Sales MM/FX	+49 511 9818-9460	Governments	+49 511 9818-9660
Fixed Income Relationship Management Europe	+352 452211-515	Länder/Regionen	+49 511 9818-9550
		Frequent Issuers	+49 511 9818-9640
Origination & Syndicate		Sales Wholesale Customers	<u> </u>
Origination & Syndicate Origination FI	+49 511 9818-6600	Sales Wholesale Customers Firmenkunden	+49 511 361-4003
	+49 511 9818-6600 +49 511 361-2911		
Origination FI		Firmenkunden	+49 511 361-4003
Origination FI		Firmenkunden	+49 511 361-4003
Origination FI Origination Corporates		Firmenkunden Asset Finance	+49 511 361-4003



#### Disclaimer

The present report (hereinafter referred to as "information") was drawn up by NORDDEUTSCHE LANDESBANK GIROZENTRALE (NORD/LB). The supervisory authorities responsible for NORD/LB are the European Central Bank (ECB), Sonnemannstraße 20, D-60314 Frankfurt am Main, and the Federal Financial Supervisory Authority in Germany (Bundesanstalt für Finanzdienstleitungsaufsicht; BaFin), Graurheindorfer Str. 108, D-53117 Bonn and Marie-Curie-Str. 24-28, D-60439 Frankfurt am Main. The present report and the products and services described herein have not been reviewed or approved by the relevant supervisory authority.

The present information is addressed exclusively to Recipients in Austria, Belgium, Canada, Cyprus, the Czech Republic, Denmark, Estonia, Finland, France, Germany, Greece, Indonesia, Ireland, Italy, Japan, Korea, Luxembourg, the Netherlands, New Zealand, Poland, Portugal, Singapore, Portugal, Spain, Sweden, Switzerland, the Republic of China (Taiwan), Thailand, the United Kingdom and Vietnam (hereinafter referred to as "Relevant Persons" or "Recipients"). The contents of the information are disclosed to the Recipients on a strictly confidential basis and, by accepting such information, the Recipients shall agree that they will not forward it to third parties, copy and/or reproduce this information without the prior written consent of NORD/LB. The present information is addressed solely to the Relevant Persons and any parties other than the Relevant Persons shall not rely on the information contained herein. In particular, neither this information nor any copy thereof shall be forwarded or transmitted to the United States of America or its territories or possessions, or distributed to any employees or affiliates of Recipients resident in these jurisdictions.

The present information does not constitute financial analysis within the meaning of Art. 36 (1) of the Delegate Regulation (EU) 2017/565, but rather represents a marketing communication for your general information within the meaning of Art. 36 (2) of this Regulation. Against this background, NORD/LB expressly points out that this information has not been prepared in accordance with legal provisions promoting the independence of investment research and is not subject to any prohibition of trading following the dissemination of investment research. Likewise, this information does not constitute an investment recommendation or investment strategy recommendation within the meaning of the Market Abuse Regulation (EU) No. 596/2014.

This report and the information contained herein have been compiled and are provided exclusively for information purposes. The present information is not intended as an investment incentive. It is provided for the Recipient's personal information, subject to the express understanding, which shall be acknowledged by the Recipient, that it does not constitute any direct or indirect offer, recommendation, solicitation to purchase, hold or sell or to subscribe for or acquire any securities or other financial instruments nor any measure by which financial instruments might be offered or sold.

All actual details, information and statements contained herein were derived from sources considered reliable by NORD/LB. For the preparation of this information, NORD/LB uses issuer-specific financial data providers, own estimates, company information and public media. However, since these sources are not verified independently, NORD/LB cannot give any assurance as to or assume responsibility for the accuracy and completeness of the information contained herein. The opinions and prognoses given herein on the basis of these sources constitute a non-binding evaluation of the employees of the Markets Strategy & Floor Research division of NORD/ LB. Any changes in the underlying premises may have a material impact on the developments described herein. Neither NORD/LB nor its governing bodies or employees can give any assurances as to or assume any responsibility or liability for the accuracy, appropriateness and completeness of this information or for any loss of return, any indirect, consequential or other damage which may be suffered by persons relying on the information or any statements or opinions set forth in the present Report (irrespective of whether such losses are incurred due to any negligence on the part of these persons or otherwise).

Past performance is not a reliable indicator of future performance. Exchange rates, price fluctuations of the financial instruments and similar factors may have a negative impact on the value and price of and return on the financial instruments referred to herein or any instruments linked thereto. Fees and commissions apply in relation to securities (purchase, sell, custody), which reduce the return on investment. An evaluation made on the basis of the historical performance of any security does not necessarily provide an indication of its future performance.

The present information neither constitutes any investment, legal, accounting or tax advice nor any assurance that an investment or strategy is suitable or appropriate in the light of the Recipient's individual circumstances, and nothing in this information constitutes a personal recommendation to the Recipient thereof. The securities or other financial instruments referred to herein may not be suitable for the Recipient's personal investment strategies and objectives, financial situation or individual needs.

Moreover, the present report in whole or in part is not a sales or other prospectus. Accordingly, the information contained herein merely constitutes an overview and does not form the basis for any potential decision to buy or sell on the part of an investor. A full description of the details relating to the financial instruments or transactions which may relate to the subject matter of this report is given in the relevant (financing) documentation. To the extent that the financial instruments described herein are NORD/LB's own issues and subject to the requirement to publish a prospectus, the conditions of issue applicable to any individual financial instrument and the relevant prospectus published with respect thereto as well NORD/LB's relevant registration form, all of which are available for download at www.nordlb.de and may be obtained free of charge from NORD/LB, Georgsplatz 1, 30159 Hanover, shall be solely binding. Furthermore, any potential investment decision should be made exclusively on the basis of such (financing) documentation. The present information cannot replace personal advice. Before making an investment decision, each Recipient should consult an independent investment adviser for individual investment advice with respect to the appropriateness of an investment in financial instruments or investment strategies subject to this information as well as for other and more recent information on certain investment opportunities.

Each of the financial instruments referred to herein may involve substantial risks, including capital, interest, index, currency and credit risks in addition to political, fair value, commodity and market risks. The financial instruments could experience a sudden and substantial deterioration in value, including a total loss of the capital invested. Each transaction should only be entered into on the basis of the relevant investor's assessment of his or her individual financial situation as well as of the suitability and risks of the investment.



NORD/LB and its affiliated companies may participate in transactions involving the financial instruments described in the present information or their underlying basis values for their own account or for the account of third parties, may issue other financial instruments with the same or similar features as those of the financial instruments presented in this information and may conduct hedging transactions to hedge positions. These measures may affect the price of the financial instruments described in the present information.

If the financial instruments presented in this information are derivatives, they may, depending on their structure, have an initial negative market value from the customer's perspective at the time the transaction is concluded. NORD/LB further reserves the right to transfer its economic risk from a derivative concluded with it to a third party on the market by means of a mirror-image counter transaction.

More detailed information on any commission payments which may be included in the selling price can be found in the "Customer Information on Securities Business" brochure, which is available to download at <a href="https://www.nordlb.de">www.nordlb.de</a>.

The information contained in the present report replaces all previous versions of corresponding information and refers exclusively to the time of preparation of the information. Future versions of this information will replace this version. NORD/LB is under no obligation to update and/or regularly review the data contained in such information. No guarantee can therefore be given that the information is up-to-date and continues to be correct.

By making use of this information, the Recipient shall accept the terms and conditions outlined above.

NORD/LB is a member of the protection scheme of Deutsche Sparkassen-Finanzgruppe. Further information for the Recipient is indicated in clause 28 of the General Terms and Conditions of NORD/LB or at <a href="https://www.dsgv.de/sicherungssystem">www.dsgv.de/sicherungssystem</a>.

#### Additional information for Recipients in Australia:

NORD/LB IS NOT A BANK OR DEPOSIT TAKING INSTITUTION AUTHORISED UNDER THE 1959 BANKING ACT OF AUSTRALIA. IT IS NOT SUPERVISED BY THE AUSTRALIAN PRUDENTIAL REGULATION AUTHORITY. NORD/LB does not provide personal advice with this information and does not take into account the objectives, financial situation or needs of the Recipient (other than for the purpose of combating money laundering).

#### Additional information for Recipients in Austria:

None of the information contained herein constitutes a solicitation or offer by NORD/LB or its affiliates to buy or sell any securities, futures, options or other financial instruments or to participate in any other strategy. Only the published prospectus pursuant to the Austrian Capital Market Act should be the basis for any investment decision of the Recipient. For regulatory reasons, products mentioned herein may not be on offer in Austria and therefore not available to investors in Austria. Therefore, NORD/LB may not be able to sell or issue these products, nor shall it accept any request to sell or issue these products to investors located in Austria or to intermediaries acting on behalf of any such investors.

#### Additional information for Recipients in Belgium:

Evaluations of individual financial instruments on the basis of past performance are not necessarily indicative of future results. It should be noted that the reported figures relate to past years.

#### Additional information for Recipients in Canada:

This report has been prepared solely for information purposes in connection with the products it describes and should not, under any circumstances, be construed as a public offer or any other offer (direct or indirect) to buy or sell securities in any province or territory of Canada. No financial market authority or similar regulatory body in Canada has made any assessment of these securities or reviewed this information and any statement to the contrary constitutes an offence. Potential selling restrictions may be included in the prospectus or other documentation relating to the relevant product.

#### Additional information for Recipients in Cyprus:

This information constitutes an analysis within the meaning of the section on definitions of the Cyprus Directive D1444-2007-01 (No. 426/07). Furthermore, this information is provided for information and promotional purposes only and does not constitute an individual invitation or offer to sell, buy or subscribe to any investment product.

#### Additional information for Recipients in the Czech Republic:

There is no guarantee that the invested amount will be recouped. Past returns are no guarantee of future results. The value of the investments may rise or fall. The information contained herein is provided on a non-binding basis only and the author does not guarantee the accuracy of the content.

#### Additional information for Recipients in Denmark:

This Information does not constitute a prospectus under Danish securities law and consequently is not required to be, nor has been filed with or approved by the Danish Financial Supervisory Authority, as this Information either (i) has not been prepared in the context of a public offering of securities in Denmark or the admission of securities to trading on a regulated market within the meaning of the Danish Securities Trading Act or any executive orders issued pursuant thereto, or (ii) has been prepared in the context of a public offering of securities in Denmark or the admission of securities to trading on a regulated market in reliance on one or more of the exemptions from the requirement to prepare and publish a prospectus in the Danish Securities Trading Act or any executive orders issued pursuant thereto.

#### Additional information for Recipients in Estonia:

It is advisable to closely examine all the terms and conditions of the services provided by NORD/LB. If necessary, Recipients of this information should consult an expert.

#### Additional information for Recipients in Finland:

The financial products described herein may not be offered or sold, directly or indirectly, to any resident of the Republic of Finland or in the Republic of Finland, except pursuant to applicable Finnish laws and regulations. Specifically, in the case of shares, such shares may not be offered or sold, directly or indirectly, to the public in the Republic of Finland as defined in the Finnish Securities Market Act (746/2012, as amended). The value of investments may go up or down. There is no guarantee of recouping the amount invested. Past performance is no guarantee of future results.



#### Additional information for Recipients in France:

NORD/LB is partially regulated by the "Autorité des Marchés Financiers" for the conduct of French business. Details concerning the extent of our regulation by the respective authorities are available from us on request. The present information does not constitute an analysis within the meaning of Article 24 (1) Directive 2006/73/EC, Article L.544-1 and R.621-30-1 of the French Monetary and Financial Code, but does represent a marketing communication and does qualify as a recommendation pursuant to Directive 2003/6/EC and Directive 2003/125/EC.

#### Additional information for Recipients in Greece:

The information contained herein gives the view of the author at the time of publication and may not be used by its Recipient without first having confirmed that it remains accurate and up to date at the time of its use. Past performance, simulations or forecasts are therefore not a reliable indicator of future results. Investment funds have no guaranteed performance and past returns do not guarantee future performance.

#### Additional information for Recipients in Indonesia:

This report contains generic information and has not been tailored to the circumstances of any individual or specific Recipient. This information is part of NORD/LB's marketing material.

#### Additional information for Recipients in the Republic of Ireland:

This information has not been prepared in accordance with Directive (EU) 2017/1129 (as amended) on prospectuses (the "Prospectus Directive") or any measures made under the Prospectus Directive or the laws of any Member State or EEA treaty adherent state that implement the Prospectus Directive or such measures and therefore may not contain all the information required for a document prepared in accordance with the Prospectus Directive or the laws.

#### Additional information for Recipients in Japan:

This information is provided to you for information purposes only and does not constitute an offer or solicitation of an offer to enter into securities transactions or commodity futures transactions. Although the actual data and information contained herein has been obtained from sources which we believe to be reliable and trustworthy, we are unable to vouch for the accuracy and completeness of this actual data and information.

#### Additional information for Recipients in South Korea:

This information has been provided to you free of charge for information purposes only. The information contained herein is factual and does not reflect any opinion or judgement of NORD/LB. The information contained herein should not be construed as an offer, marketing, solicitation to submit an offer or investment advice with respect to the financial investment products described herein.

#### Additional information for Recipients in Luxembourg:

Under no circumstances shall the present information constitute an offer to purchase or issue or the solicitation to submit an offer to buy or subscribe for financial instruments and financial services in Luxembourg.

#### Additional information for Recipients in New Zealand:

NORD/LB is not a bank registered in New Zealand. This information is for general information only. It does not take into account the Recipient's financial situation or objectives and is not a personalised financial advisory service under the 2008 Financial Advisers Act.

#### Additional information for Recipients in the Netherlands:

The value of your investment may fluctuate. Past performance is no guarantee for the future.

## Additional information for Recipients in Poland:

This information does not constitute a recommendation within the meaning of the Regulation of the Polish Minister of Finance Regarding Information Constituting Recommendations Concerning Financial Instruments or Issuers thereof dated 19 October 2005.

#### Additional information for Recipients in Portugal:

This information is intended only for institutional clients and may not be (i) used by, (ii) copied by any means or (iii) distributed to any other kind of investor, in particular not to retail clients. The present information does not constitute or form part of an offer to buy or sell any of the securities covered by the report, nor should it be understood as a request to buy or sell securities where that practice may be deemed unlawful. The information contained herein is based on information obtained from sources which we believe to be reliable, but is not guaranteed as to accuracy or completeness. Unless otherwise stated, all views contained herein relate solely to our research and analysis and are subject to change without notice.

#### Additional information for Recipients in Sweden:

This information does not constitute (or form part of) a prospectus, offering memorandum, any other offer or solicitation to acquire, sell, subscribe for or otherwise trade in shares, subscription rights or other securities, nor shall it or any part of it form the basis of or be relied on in connection with any contract or commitment whatsoever. The present information has not been approved by any regulatory authority. Any offer of securities will only be made pursuant to an applicable prospectus exemption under the EC Prospectus Directive (Directive (EU) 2017/1129), and no offer of securities is being directed to any person or investor in any jurisdiction where such action is wholly or partially subject to legal restrictions or where such action would require additional prospectuses, other offer documentation, registrations or other actions.

#### Additional information for Recipients in Switzerland:

This information has not been approved by the Federal Banking Commission (merged into the Swiss Financial Market Supervisory Authority (FINMA) on 1 January 2009). NORD/LB will comply with the Directives of the Swiss Bankers Association on the Independence of Financial Research (as amended). The present information does not constitute an issuing prospectus pursuant to article 652a or article 1156 of the Swiss Code of Obligations. The information is published solely for the purpose of information on the products mentioned herein. The products do not qualify as units of a collective investment scheme pursuant to the Federal Act on Collective Investment Schemes (CISA) and are therefore not subject to supervision by FINMA.



#### Additional information for Recipients in the Republic of China (Taiwan):

This information is provided for general information only and does not take into account the individual interests or requirements, financial status and investment objectives of any specific investor. Nothing herein should be construed as a recommendation or advice for you to subscribe to a particular investment product. You should not rely solely on the information provided herein when making your investment decisions. When considering any investment, you should endeavour to make your own independent assessment and determination on whether the investment is suitable for your needs and seek your own professional financial and legal advice. NORD/LB has taken all reasonable care in producing this report and trusts that the information is reliable and suitable for your situation at the date of publication or delivery. However, no guarantee of accuracy or completeness is given. To the extent that NORD/LB has exercised the due care of a good administrator, we accept no responsibility for any errors, omissions, or misstatements in the information given. NORD/LB does not guarantee any investment results and does not guarantee that the strategies employed will improve investment performance or achieve your investment objectives.

#### Information for Recipients in the United Kingdom:

NORD/LB is subject to partial regulation by the Financial Conduct Authority (FCA) and the Prudential Regulation Authority (PRA). Details of the scope of regulation by the FCA and the PRA are available from NORD/LB on request. The present information is "financial promotion". Recipients in the United Kingdom should contact the London office of NORD/LB, Investment Banking Department, telephone: 0044 / 2079725400, in the event of any queries. An investment in financial instruments referred to herein may expose the investor to a significant risk of losing all the capital invested.

Time of going to press: Wednesday, 08 November 2023 (08:42)

Distribution: 08.11.2023 15:45:42