



## Covered Bond & SSA View

NORD/LB Markets Strategy & Floor Research



## Agenda

Market	overview
--------	----------

Covered Bonds	3
SSA/Public Issuers	6
Moody's covered bond universe – an overview	10
Beyond Bundeslaender: Spanish regions	15
Charts & Figures	
Covered Bonds	18
SSA/Public Issuers	24
ECB tracker	
Asset Purchase Programme (APP)	27
Pandemic Emergency Purchase Programme (PEPP)	29
Overview of latest Covered Bond & SSA View editions	30
Publication overview	31
Contacts at NORD/LB	32

#### Floor analysts:

Covered Bonds/Banks SSA/Public Issuers

Dr Frederik KunzeDr Norman Rudschuck, CIIAfrederik.kunze@nordlb.denorman.rudschuck@nordlb.de

Melanie Kiene, CIIA melanie.kiene@nordlb.de

Stefan Rahaus

stefan.rahaus@nordlb.de

NORD/LB:NORD/LB:NORD/LB:Bloomberg:Markets Strategy & Floor ResearchCovered Bond ResearchSSA/Public Issuer ResearchRESP NRDR <GO>



# Market overview Covered Bonds

Authors: Dr Frederik Kunze // Melanie Kiene, CIIA

#### Primary market: after the Italian reawakening, silence on the market until yesterday

Since the three deals placed last Wednesday, the primary market has been relatively quiet with just a single new issuance to report in the interim. Last week, Münchener Hypothekenbank, Eika Boligkreditt and Crédit Agricole Italia (CA Italia) were all active. At this point, we should highlight that CA Italia took to the market with a covered bond in the amount of EUR 1.0bn (order book: EUR 1.3bn, 6.6y, new issue premium: 7bp) just a day after UniCredit re-opened the Italian covered bond market under the harmonised covered bond legislation. The bond placed by Münchener Hypothekenbank is this issuer's third green Pfandbrief, having already issued deals worth EUR 500m in 2018 and EUR 1.0bn in 2022 in this segment. For this latest green Pfandbrief, the issuer opted for a volume of EUR 500m, which ultimately generated an order book of EUR 620m. In comparison with the initial guidance of ms +10bp, the final spread tightened by two basis points. This produced a new issue premium of 3bp. Eika Boligkreditt is just the second Norwegian issuer to make an appearance on the market this year (after SpareBank 1 Boligkreditt). Eika sought investors for a 10y covered bond in the amount of EUR 500m, which was priced at ms +37bp (new issue premium: 5bp). The order book amounted to EUR 800m. Overall, the past couple of weeks has shown that, aside from a handful of exceptions, issuers are focusing on the medium-to-long maturity segment and that these bonds are being well absorbed by the market. For example, the highest new issue premiums of 7bp in each case were paid by the two Italian banks (UniCredit, CA Italia). Activity in the current week did not get under way until yesterday, when UniCredit Bank Czech Republic and Slovakia issued a 5y green covered bond (volume: EUR 500m, WNG, order book: EUR >900m, guidance: ms +85bp area). The bond was priced at ms +77bp. Since the start of the year, the total issuance volume therefore now stands at EUR 129.5bn.

Issuer	Country	Timing	ISIN	Maturity	Size	Spread	Rating	ESG
UniCredit Bank CZ & SK	CZ	13.06.	XS2637445276	5.0y	0.50bn	ms +77bp	- / Aa2 / -	Χ
Münchener Hypo	DE	07.06.	DE000MHB35J0	7.2y	0.50bn	ms +8bp	- / Aaa / -	Χ
Credit Agricole Italia	IT	07.06.	IT0005549396	6.6y	1.00bn	ms +59bp	- / Aa3 / -	-
Eika Boligkreditt	NO	07.06.	XS2636611332	10.0y	0.50bn	ms +35bp	- / Aaa / -	-

Quelle: Bloomberg, NORD/LB Markets Strategy & Floor Research (Rating: Fitch / Moody's / S&P)

#### Secondary market: little turnover, with spreads relatively stable

There has been little in the way of turnover on the secondary market over the past three weeks. With a new issue volume of EUR 8bn (since 16 May 2023) in the 7-10y maturity segment, the market would now appear to be saturated. Despite the low customer turnover in the secondary market, spreads remain pretty stable. The reopening of the Italian covered bond market, which has seen investors paying higher spreads in contrast to Pfandbriefe, has certainly also contributed to this situation. Looking back at the new issue market over the past few weeks, performance has been rather weak overall. Spread widening of one basis point has even been recorded for a single bond.



#### Moody's presents new quarterly report on covered bonds...

The risk experts at Moody's present a global "Covered Bond Update" on a quarterly basis. As part of this publication series, the rating agency deals with the global framework conditions in connection with the covered bond market, with the latest report focusing on the second quarter of 2023. The report authors have identified stability within the banking sector as part of their baseline expectations – which can also be seen in the context of state and regulatory interventions. Nevertheless, the current environment does still harbour potential risks for the banking landscape and the real economy, Moody's writes. For the structured finance asset class – and therefore for the covered bond segment as well – the aforementioned stability of the banking sector is having a supportive effect. In terms of the rating evaluations for governments and banks which are relevant to covered bonds, Moody's attests that the outlook is largely stable. For example, Moody's has awarded stable outlooks to the banking markets in France, Germany, Spain, Sweden, the Netherlands and the UK. The same also applies to Australia, Canada and Japan. However, the outlook for the Italian banking sector has been set at "negative". According to Moody's, this stability applies to the rated covered bond issuers as well. The quarterly report also includes an extensive database that summarises the relevant key metrics pertaining to the covered bond programmes rated by Moody's. As usual, we have presented a compact overview of these key figures as part of a <u>Covered Bond</u> article in our weekly publication.

#### ...and deals with stress factors on international property markets

In other Sector Reports, Moody's has focused on the current developments on international real estate markets. From our perspective, these insights are important to the covered bond segment due to the fact, in particular, that the looming implications in connection with the current interest rate environment could be of relevance to both the rating assessment of the issuers and the cover assets. For several months now, capital market players have also had the commercial real estate market in their sights, which is being hampered by falling property valuations as a result of rising interest rates. At the same time, the deteriorating LTV ratios for some projects increase the risk of a default event if refinancing proves to be necessary. According to Moody's, the risk landscape is quite heterogeneous, with the agency citing the example of Sweden in particular. This is because the refinancing periods in the Scandinavian jurisdiction are comparatively short and interest rates are highly variable in many cases. In this context, Moody's also points to the high leverage ratios of banks and the existing exposure to the CRE sector. For Swedish covered bonds, most of which have underlying cover assets of a residential nature, we see an increased risk of sentiment-driven spread widening in the event of a dramatic deterioration in the situation of the country's commercial banks. Direct influences from the CRE segment on the credit quality of cover pools with high commercial shares are an inevitable consequence of the environment described above, although it should be mentioned that the cover requirements serve as a form of risk mitigation. Moreover, Moody's recently took the deterioration in the macro environment as an opportunity to examine in greater detail the dynamics linked to residential mortgage financing in selected jurisdictions (UK, Sweden, Spain, Italy, France, Germany and the Netherlands). The rating agency identifies the highest risk potential for deterioration in performance in Sweden and the UK, which it puts down to the high share of variable or short-term fixed loan instalments. We continue to see (also for Sweden) high potential for mitigating economic losses linked to the cover assets in residential cover pools, a situation reflected in particular in the rating agency's expectation of stability on the labour market.



Moody's: economic conditions and mortgage markets

Indicator	FR	DE	IT	NL	ES	SE	UK
GDP 2023 (%)	0.4	0.0	0.8	0.5	1.7	-1.2	-0.1
Inflation 2023 (%)	6.0	6.2	6.4	3.2	3.2	6.5	7.5
Unemployment 2022 (%)	7.3	3.1	8.1	3.5	12.9	7.5	3.7
Unemployment 2023 (%)	7.8	3.1	8.1	3.9	12.8	8.0	4.5
2015-2022 house price increase (%; cum.)	28.8	51.7	-2.6	65.1	34.4	44.2	39.9
Mortgage rate (new; %; as of 12/21)	1.1	1.3	1.4	1.7	1.4	1.5	1.6
Mortgage rate (new; %; as of 03/23)	2.5	3.9	4.0	3.6	3.6	4.2	4.4
Residential mortgage to GDP (%; 2015)	39.4	42.3	21.9	100.6	61.2	82.4	65.9
Residential mortgage to GDP (%; 2021)	48.6	48.9	23.1	91.7	40.4	91.2	69.1
Mortgages floating & short-term fixed (%)	6.5	23.6	50.0	36.3	87.2	98.8	97.8
New mortgage vol. (%; 03/22 to 03/23)	-5.5	-27.6	1.2	-17.2	1.9	5.7	-17.5

Source: Moody's, NORD/LB Markets Strategy & Floor Research; FR = France, DE = Germany, IT = Italy, NL = Netherlands, ES = Spain, SE = Sweden, UK = United Kingdom; 2023 = Moody's forecast

#### Fitch: CB programmes benefit from buffers in the event of issuer downgrades

At the beginning of the week, the rating agency Fitch published an analysis of the covered bond programmes included in its rating universe as at the end of May 2023. Fitch states that around 88% of covered bond ratings are immune to one notch issuer rating downgrades. The average buffer against issuer downgrades stands at 3.6 notches. Furthermore, Fitch writes that the majority of programmes have high coverage ratios and 65% of the evaluated programmes feature a break-even OC of double the level stipulated by Fitch analysts. The average break-even OC for the ratings was 7.4%, while the average value of break-even OC put in place by the issuers stands at 33.8%. Changes to sovereign ratings impacted covered bond ratings on two occasions in the period under review. In this context, Cyprus (upgrade from BBB- to BBB) and France (downgrade from AA to AA-) were the jurisdictions affected. All in all, Fitch concludes that the majority of covered bond programmes benefit from comfortable buffers against downgrades to issuer ratings.

#### Moody's puts the Belgian Covered Bond Act under the spotlight

Moody's just published an assessment of the Covered Bond Act in Belgium, and in so doing, also referred to the implementation of the EU legal framework. In terms of strengths, the rating agency highlights that the law contains requirements for detecting imbalances in the interest rate and currency risks. In addition, an independent cover pool administrator is appointed in the event of an issuer default. The administrator is also granted extensive powers and a huge degree of flexibility when it comes to the refinancing of covered bonds. In addition, statutory restrictions on clawback, commingling and netting are immediately activated in the event of an issuer insolvency. In terms of weaknesses, Moody's points to the situation in which mortgage loans that exceed the statutory LTV limit of 80% can also be added to the cover pool, despite the fact that the portion of loan exceeding the threshold value may not be included in the calculation of the asset coverage test.

#### What we would like to draw your attention to: investor survey for the ECBC Factbook

For several years now, the <u>Factbook</u> published on an annual basis by the European Covered Bond Council (ECBC) has been an established reference work for the international covered bond markets. As we play an active role in creating the Handbook, we are also keen to ensure that the interests of investors concerning the asset class of covered bonds are adequately represented. For this reason, we would really appreciate your input into the <u>investor survey</u>, which one of the co-authors of this article helped to compile. If you have any questions, please do not hesitate to contact us.



# Market overview SSA/Public Issuers

Author: Dr Norman Rudschuck, CIIA

#### ECB: interest rate decision imminent

After a review of the ECB's 25-year history and a preview of the future course of interest rates in our <u>leading article</u> last week, all eyes will once again be on Skytower in the Ostend district of Frankfurt, where the ECB is headquartered, ahead of its imminent interest rate decision that is expected tomorrow. Major surprises apart from a 25bp hike to the three key interest rates along with an end to reinvestments in the context of the APP from 30 June are unlikely. Nonetheless, it is fair to ask what direction the ECB's monetary policy is likely to take going forward. In an interview on 7 June with the Dutch publication *De Tijd* and in answer to the question of whether further rate hikes of 25bp respectively might be expected, ECB Director Schnabel answered that this would depend on incoming data, before adding: "A peak in underlying inflation would not be sufficient to declare victory. We need to see convincing evidence that inflation returns to our 2% target in a sustained and timely manner. We are not at that point yet."

#### EIB: hat-trick of green bonds in just seven days

The European Investment Bank (EIB) announced on 12 June that it has signed a EUR 1bn financing agreement with the Spanish power generator and distributor Iberdrola S.A. in the context of the REPowerEU programme to reduce the dependency on importing of fossil fuels. The deal will help finance the construction of 19 solar power plants and three onshore wind farms which is expected to cost a total of EUR 1.7bn with a maximum overall installed capacity of 2.2 gigawatts in Spain, Portugal and Germany. The new installations are expected to provide green energy to an average of one million households. The EIB already announced last week (8 June) that it will be supporting another project in Spain: it plans to buy a EUR 350m covered bond from Grupo Cajamar. This would enable the cooperative bank Cajamar to make available financing amounting to EUR 980m; of which EUR 784m will go to SMEs and EUR 196m will be earmarked to finance the energy transition. The bulk of the financing is to be put towards cohesion regions, thus contributing to the EIB's main aim of promoting well-balanced growth along with a convergence between EU regions. In addition, for the first time under the Green Gateway programme, an advisory service agreement has been signed between the EIB, or more precisely EIB Advisory, and a Spanish bank. The green hat-trick got under way just three days earlier on 5 June: According to the announcement, the EIB will be providing financing of EUR 110m to the Austrian energy provider EVN AG to finance wind farms with a total installed capacity of 103 megawatts, which would help Austria come one step closer to its goal of generating 100% of its energy from renewables by 2030. Although this is already the fifth financing arrangement between the EIB and EVN AG, it is the first to be described as "green".



#### Landwirtschaftliche Rentenbank: biogas now part of the Green Bond framework

Landwirtschaftliche Rentenbank has been issuing public green bonds to fund its promotional business since 2020. Until now, only loans for projects in the field of wind and solar energy could be funded with green bonds, equating to a total loan volume of around EUR 6.7bn. On 31 May, the bank presented its now revised Green Bond Framework which is in line with the Green Bond Principles from the International Capital Market Association (IC-MA): according to Nikola Steinbock, spokeswoman for the Board of Directors, expanding the Framework to include biogas will now allow the bank to classify an even larger proportion of its ongoing lending business under the green loans portfolio. She added that the relevant loans portfolio of over EUR 1.6bn served mostly to finance biogas plants for agricultural businesses. In 2022, this had led to a "saving" of around 7.4m tonnes of CO2equivalent, as reported by the Centre for Solar Energy and Hydrogen Research in Baden-Wuerttemberg. After successfully placing seven green bonds, Landwirtschaftliche Rentenbank is now planning further new issues based on the revised framework. Ms. Steinbock moreover held out the prospect of a future extension of the portfolio, especially in relation to the harmful greenhouse gases produced by the agricultural sector and measures aimed at strengthening biodiversity.

#### KfW-ifo SME Barometer: scepticism gaining the upper hand

KfW published the latest results of the KfW-ifo SME Barometer on 6 June. After six rises in a row in the business climate index - in April, the long-term average of zero, i.e., pre-Ukraine war level, had moved within reach - there was a sudden break in the recovery phase in May. A score of -6.3 points reflects a month-on-month loss of -3.3 points. The cooling business climate can be put down to a much more pessimistic assessment of business expectations. These have fallen by -6.1 points to -14.0 points, whereas the assessment of the present situation (down -0.1 points) is practically stagnating at 2.0 points. Pessimistic business expectations mainly reflect fears of a recession in conjunction with an inflation-led loss of purchasing power. However, the picture varies from one sector to another: on the one hand, there has been a slight improvement in business climate for the construction industry (+0.5 points; -12.5 points) and in services (+0.3 points to 0.7 points), although this was not enough to make up for last month's losses. The main reason in the case of the latter is likely to have been a shift in global goods consumptions towards services. On the other hand, business climate in the industry sector shows a marked fall of -5.4 points to -10.2 points, which means that it has returned close to the level seen in March 2022 shortly after the Russian invasion of Ukraine. The main reasons for this are likely to be more restrictive monetary-policy conditions worldwide along with a disappointing economic recovery in China. Another factor is likely to be growing uncertainty surrounding China's future geopolitical role. An inflation-led fall in the real incomes of households and muted consumptions continue to have an impact in the retail sector, which shows a fall in business climate of -9.5 points to -3.9 points – the sharpest of all sectors. On the plus side, however, it is worth mentioning that the sales price expectations of companies are gradually normalising to pre-COVID levels, down by -3.8 points to 4.3 points.



#### NGEU: H1 2023 funding update

As we have already reported – and obviously not merely from a sense of duty – last week, the EU successfully concluded its seventh syndicated transaction since the beginning of the year, raising a total of EUR 7bn. Of the total amount, EUR 3bn was raised by tapping the 7y bond maturing on 4 December 2029 and EUR 4bn by tapping the 20y bond maturing on 4 November 2042. As we know, order books for the two tranches amounted to a combined amount of almost EUR 76bn. This equates to an oversubscription ratio of more than 10x and 11x respectively. Proceeds from this transaction will be used for the NextGenerationEU economic programme and the Macro Financial Assistance+ programme for Ukraine, in line with the European Commission's method of issuing single-branded EU bonds, instead of allocating a different identifier for individual programmes. The use of EU bonds with single-brand names was one of the steps taken by the European Commission at the end of 2022 to increase liquidity in the secondary market for its securities. The present dual tranche means that the European Commission has now reached 88% of its funding target of EUR 80bn for the first half of 2023. Further EU bond auctions were and are still planned for 12th and 26th of this month. We will comment on these in the usual manner on the next page in our Primary Market analysis. We expect plans for H2 2023 to be issued in the next two weeks (minimum of EUR 55bn for NGEU and a further EUR 8bn for Ukraine).

#### **EU launches investor survey**

The European Commission, which issues bonds in the name of the EU, has launched an investor survey two years after the beginning of what we know to be large-scale borrowing through bonds as part of a sovereign-style funding strategy. The survey – which is something quite usual among large issuers, according to press reports – aims to collect information from the worldwide investor community in order to identify and answer certain issues surrounding the European Commission's bond activities and its status as issuer. In particular, it is hoped that the survey will enable the European Commission to get the views of investors on the most effective way to bring about further improvements in the liquidity of EU bonds and allow them to be traded and valued in a similar way to European sovereign bonds. The data collected will be analysed anonymously and will not be made available to the public. However, the European Commission is planning to publish a summary of the replies it receives.

#### Regarding the EU: improvement in haircut category with effect from 29 June 2023

As we already reported a few months ago, at the end of 2022, the European Commission welcomed the European Central Bank's decision to treat EU bonds exactly in the same way as bonds from central states and central banks under its risk control framework. In concrete terms, from 29 June 2023, EU bonds will be part of haircut category I under the ECB's risk control framework – instead of the current haircut category II. As such, EU debt will receive the same lower haircuts as debt instruments issued by central governments in the context of the ECB's collateralised credit operations. Consequently, it will be cheaper to use EU debt in refinancing operations with the ECB, and there will be no additional costs in relation to the use of sovereign debt. The ECB's decision reflects the increased liquidity of EU securities in the wake of issues under its large-scale, flagship NGEU and SURE programmes.



#### **Primary market**

Before the start of the summer holidays in many European countries and in a number of German Laender – the summer holidays begin on 22 June in NRW; in Bavaria, they end on 11 September – we once again take a look at the primary market where there is no sign of any summer break so far: Île-de-France Mobilités issued a 15y green bond under the IDFMOB ticker. The bond raised EUR 500m at OAT +45bp (reference bond: FRTR 1.25% 05/25/38). The order book was more than 9x oversubscribed. The guidance was three basis points higher, and it is therefore fair to say that this was a successful deal. Staying in the ESG segment, there was a social bond debut from Saxony-Anhalt: as we reported last week, Saxony-Anhalt's new Social Bond Framework - unique in the German Laender segment - has been accompanied by various presentations and one-on-one talks. SACHAN announced a EUR 500m (WNG) bond with a 10y maturity. Initial guidance stood at ms +3bp area, but quickly tightened to ms flat on the back of a growing order book. In the end, the deal was almost 6x oversubscribed. This was certainly a successful debut for Saxony-Anhalt! Erste Abwicklungsanstalt only ever makes very rare appearances on the EUR market. ERSTAA, to use its ticker, issued a 3y benchmark bond with a volume of EUR 500m at ms -12bp. Initial guidance was at ms -10bp area. The deal attracted an order book of EUR 1.1bn. In addition, there was a tap from Berlin: BERGER tapped its 2028 bond by EUR 500m at ms -9bp, although no further details were disclosed. On the subject of taps: as we mentioned earlier, the EU will be involved in two auctions this month - the first already took place on 12 June, and the second is scheduled for 26 June, which will ultimately complete the EU's funding target (EUR 80bn for the first half). There were taps of EU bonds 04/10/2027 2.000% and 04/10/2038 3.375% by EUR 2.136bn and EUR 1.756bn respectively. This leaves just under EUR 6bn to be raised in what remains of the first half. It is also worth mentioning that nobody is "forcing" the EU to meet its target in full, since, for example – as we reported last week – payments to Italy are delayed. In addition, 3CIF (Caisse Centrale Du Crédit Immobilier de France) has mandated a syndicate of banks for an actual in-person road show (13-15 June) and investor calls (16 June). We expect a 5y bond issue in the near future. The rest of this week will be dominated by the ECB. As we commented before, all eyes will not only be on the ECB but also on the EU: according to Bloomberg, the EU survey will help in market sounding the bond investors in order to ascertain the potential for improvement in relation to bond trading and pricing. Up to now, EU securities have been trading at a premium against sovereign bonds of the same rating. The higher costs involved in raising debt are apparently something of a thorn in the side for Brussels.

Issuer	Country	Timing	ISIN	Maturity	Size	Spread	Rating	ESG
SACHAN	DE	12.06.	DE000A351SC5	10.0y	0.50bn	ms flat	AAA / Aa1 / AA	Χ
ERSTAA	DE	12.06.	DE000EAA06B2	3.0y	0.50bn	ms -12bp	AAA / Aa1 / -	-
IDFMOB	FR	06.06.	FR001400IKC7	15.0y	0.50bn	ms +60bp	- / Aa3 / AA-	Χ

Source: Bloomberg, NORD/LB Markets Strategy & Floor Research (Rating: Fitch / Moody's / S&P)



## Covered Bonds Moody's covered bond universe – an overview

Author: Dr Frederik Kunze

#### Moody's provides ratings for 243 covered bond programmes worldwide

The rating agency Moody's published the latest issue of its Covered Bond Sector Update a few days ago (Q2 2023). The data was primarily based on rating reports from the fourth quarter of 2022. In total, ratings were affirmed for 243 covered bond programmes from 30 countries, with detailed key figures presented. This means that the rating agency's coverage encompassed a significant share of the total global covered bond universe. Based on the number of programmes, most originated in Germany (40), followed by Austria (24) and Spain (23). Overall, 13 countries accounting for seven or more programmes each made up 80.7% (196 programmes) of the total number of programmes. The remaining 19.3% (47 programmes) were distributed across 17 jurisdictions, each accounting for five programmes or fewer. Mortgage-backed programmes totalling 202 (83.1%) accounted for the major share of the programmes rated by Moody's. Furthermore, Moody's rated 39 public sector programmes (16.0%) from ten different countries, although in terms of jurisdiction most were concentrated in Germany (12 programmes), Austria (9 programmes), Spain (6 programmes) and France (4 programmes). One ship Pfandbrief programme and one programme in the Other category (both from Germany) completed the 243 ratings in total. As per usual, we present specific key figures in this article of the present edition of our weekly publication.

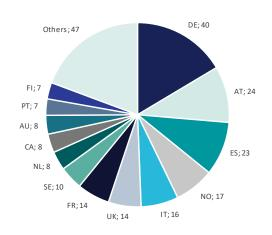
#### Focus on mortgage programmes from EUR benchmark jurisdictions

With regard to the Moody's rating universe, we focus on mortgage programmes. Almost all of these programmes originate from EUR benchmark jurisdictions. Greece (4 programmes), Turkey (2 programmes), Hungary (2 programmes), Cyprus (1 programme) and Romania (1 programme) currently have no covered bonds outstanding in the EUR benchmark segment. For these reasons, our analysis below focuses on those mortgage-backed programmes which were set up in EUR benchmark jurisdictions. It should be noted that transactions under the programmes considered are not necessarily EUR benchmark bond issues.

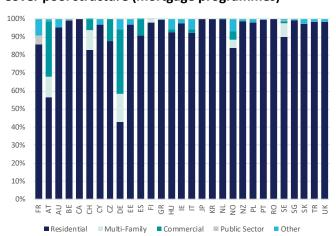
#### Majority of mortgage programmes with residential character

With regard to Moody's categorisation of cover assets for the various programmes, it can be stated that on average, 84.4% of covered bond issues were covered by residential assets. However, in Germany (35.6%), Austria (30.9%), the Czech Republic (12.2%) and Spain (8.9%), the share of commercial assets was comparatively high. At the same time, Germany (15.6%) and Austria (11.1%) as well as Sweden (7.7%) and Switzerland (11.1%) had significant shares of multi-family assets. With the exception of the above-mentioned countries as well as France (85.8%) and Norway (84.1%), the share of residential assets in the cover pools of the programmes from the remaining 21 jurisdictions ranged from 92.2% to 100%. In France, residential assets were supplemented by public sector-related mortgage-backed assets (5.0%) as well as assets in the Other segment (9.1%). Neither of the cover pools for the two programmes from Luxembourg comprised mortgage assets.

#### Number of programmes rated by Moody's



#### Cover pool structure (mortgage programmes)



Source: Moody's, NORD/LB Markets Strategy & Floor Research

#### The collateral score as an indicator of cover pool quality

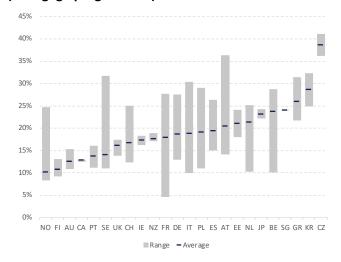
In our view, the collateral score represents a key indicator in Moody's covered bond universe. The rating agency uses it to assess the quality of cover assets, with a low value indicating that the quality of the cover pool is high. The collateral score measures the deterioration in credit quality of assets included in the cover pool in connection with the theoretical highest possible rating in the relevant country. In principle, we consider it appropriate to compare collateral scores across both programmes and jurisdictions. Nevertheless, some specific features must be taken into account. For example, Moody's provides for 5.0% as the lower limit for the collateral scores of most mortgage-based programmes. Yet, in Australia, some collateral scores were as low as 4.0%, while in Japan they are set at 0% due to the RMBS structure of the relevant programmes. With the Netherlands, the UK, Switzerland and Singapore, four jurisdictions exclusively recorded scores of 5%. The range of collateral scores was also very narrow in New Zealand and Finland (both with a maximum of 5.1%). Germany (12.2%), Austria (12.1%) and Greece (20.0%) had the highest average collateral scores. At the same time, a wide range of scores was recorded in Germany and Austria (25.5 and 15.3 percentage points respectively). This was also true of Norway (16.3 percentage points). As outlined above, Germany and Austria feature a comparatively high share of commercial assets in their respective cover pools. Evidently, a high share of commercial cover assets is associated with a higher collateral score.

#### Cover pool losses – an indicator for expected losses

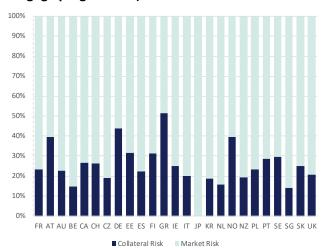
Moody's uses cover pool losses (CPL) as an indicator to reflect the losses expected in the cover pool following issuer default (covered bond anchor event). The risk comprises two components, market risk (cover pool losses as a result of funding, interest rate and currency risks) and collateral risk (cover pool losses resulting from a deterioration in the credit quality of cover assets). Similar to the collateral score, a high degree of heterogeneity was evident in this respect in a global comparison. This is true of both average cover pool losses and the national range in each case. For example, potential cover pool losses are particularly low in Norway, Finland, Canada and Australia, whereas they are relatively high in the Czech Republic.



## Cover pool losses by country (mortgage programmes)



# CPL market and collateral risk components by country (mortgage programmes)

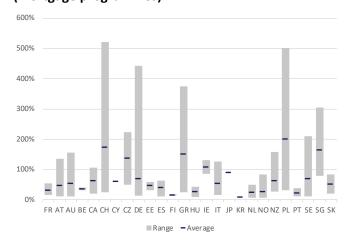


Source: Moody's, NORD/LB Markets Strategy & Floor Research

#### Funding, interest rate and currency risks determine expected losses

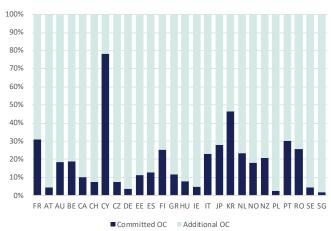
The chart above on the right illustrates that the contribution of the two components (collateral risk and market risk) varied considerably at national level. The two programmes from Japan again had a separate role: in view of their cover pool structure (exclusively RMBS transactions used as cover assets), there is no collateral risk. In principle, it is possible to derive that the majority of cover pool losses are impacted by the market risk, i.e. losses in the event of issuer insolvency can be ascribed to the categories of funding risk, interest rate risk and currency risk, and are less the result of the quality of cover assets.

# Overcollateralisation by country (mortgage programmes)



Source: Moody's, NORD/LB Markets Strategy & Floor Research

# Composition of overcollateralisation (mortgage programmes)





#### Wide range of overcollateralisation levels

With regard to the overcollateralisation levels of the programmes which Moody's rates, unsurprisingly, there are significant differences in an international comparison. High average overcollateralisation ratios were evident in the comparatively small covered bond jurisdictions of Poland, Switzerland, Greece and Singapore. At the same time, a wide range of levels was recorded for Switzerland, Poland and Greece as well as Germany. Narrower ranges are often due to a smaller number of issuers in the relevant jurisdiction.

#### Committed OC as the lower overcollateralisation limit

Overcollateralisation (OC) can also be divided into sub-components. OC may have been committed vis-à-vis the rating agency, in order to maintain a specific rating, or it may be based on legal requirements. Committed OC may therefore be understood to be a kind of lower limit for overcollateralisation, where the programme cannot readily fall below this limit, or where falling below this limit is not permitted at all. In contrast, actual overcollateralisation is only temporary in certain circumstances and may be subject to a certain level of volatility as a result of new bond issues or maturities. Overall, it can be stated that the higher share of overcollateralisation is made available by issuers on a voluntary basis, although this could certainly be due to low levels of committed OC. Furthermore, a high share of committed OC by no means also results in high overcollateralisation.

#### TPI restricts potential rating upgrade of covered bonds in relation to issuer rating

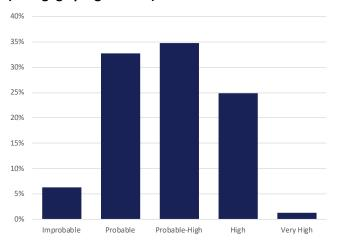
TPI rules restrict the potential covered bond rating to a specific number of notches above the issuer rating. The timely payment indicator (TPI) is a key figure Moody's makes available, which provides information about the probability of timely servicing of payment obligations following issuer default. It is differentiated in six levels, ranging from very high to very improbable. In each case, more than 30% of all the mortgage programmes rated by Moody's are in the "probable" or "probable-high" categories. In contrast, the outer limits are less represented, with shares of 6.2% (improbable) and 1.2% (very high) respectively. In a total of eleven EUR benchmark jurisdictions, all programmes have the same timely payment indicator in each case (chart below right). Italy, the Netherlands and Portugal each have one programme with a TPI of very high. In Germany (38 of 40 programmes) and Norway (11 of 17 programmes), the majority of the programmes rated are allocated to the category "high".

#### Buffer sufficient with regard to downgrades

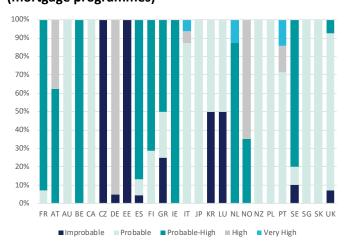
In addition to the TPI, the TPI leeway indicates the number of notches by which the relevant covered bond anchor point can be downgraded without this entailing a downgrade of the rating for the covered bond programme, as laid down in the TPI framework. Accordingly, a total of eight (3.8%) of the covered bond programmes rated by Moody's had no such buffer. This means that in the event of the covered bond anchor being downgraded, the direct consequence would be the downgrading of the programme. The highest incidence was a TPI leeway of four notches (54 programmes, or 25.5%). Five programmes, all of which located in Germany (2.4%), had a buffer of seven notches. Six of the nine programmes in total with a TPI leeway of six notches were also based in Germany.



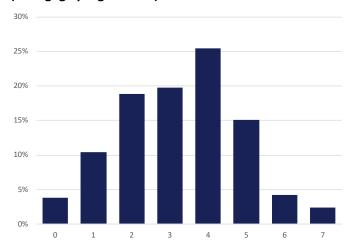
# Timely payment indicator (TPI) (mortgage programmes)



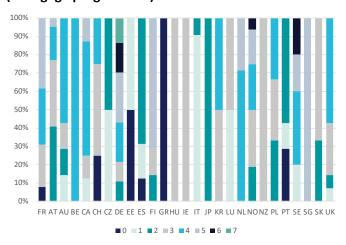
# TPI by country (mortgage programmes)



# TPI leeway in notches (mortgage programmes)



# TPI leeway in notches by country (mortgage programmes)



Source: Moody's, NORD/LB Markets Strategy & Floor Research

#### Conclusion

Moody's current Sector Report as well as the data on which it is based reflect the heterogeneity which exists in the covered bond market at jurisdiction level. Moody's aggregated parameters have delivered important insights into the relevant countries for several years, particularly regarding the occurrence of a credit event on the issuer side. However, differentiation within each jurisdiction is also necessary, as the case of Germany highlights. At the same time, other factors that play a part in determining covered bond ratings but which are not included in this dataset are also highly relevant when assessing what potentially influences spreads. For Spain, Portugal and Italy, for example, a sovereign downgrade would also have implications for covered bond ratings. With regard to deriving risk weighting and the LCR level, this may in turn result in a revaluation that causes a downgrade, depending on the availability of ratings from other rating agencies.



# SSA/Public Issuers Beyond Bundeslaender: Spanish regions

Authors: Dr Norman Rudschuck, CIIA // Valentin Jansen

#### Public Issuer Special – Beyond Bundeslaender: Spanish Regions updated

Having already updated our publications on <u>Amsterdam</u>, <u>Belgium</u> and <u>Paris</u> (Ville de Paris and Île-de-France) this year, we take another look at Spain's capital market-relevant autonomous communities in the recently published edition of <u>Beyond Bundeslaender</u>: <u>Spanish regions</u>. Some issuers represent an interesting investment alternative, especially for ESG investors. In the following, we will provide a brief overview of the issuers that we examine in detail in this study with regard to economic, political and regulatory aspects.

#### Introduction and structure of Spain

Spain is divided into 17 regions, which are referred to as "autonomous communities", which were formed between 1979 and 1983 with the adoption of the Statutes of Autonomy. In addition, in 1995, Ceuta and Melilla, two Spanish exclaves located on the north African coast, were designated as autonomous cities. The autonomous communities are split into a total of 50 provinces, which are mostly named after the respective provincial capital. In turn, these are split into a total of 8,112 municipalities. Seven of the autonomous communities only consist of one province. Moreover, the Balearic Islands and Canary Islands, which are made up of four and seven islands respectively, are self-governing.

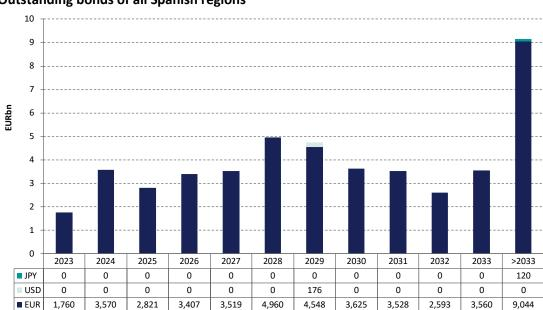
#### Autonomous communities: capital market activities

At present, with the exception of Cantabria, all of Spain's autonomous communities have bonds outstanding. We will be taking a more detailed look at nine of the 17 issuers (shown in **bold** below) in this article. Sorted by their Bloomberg tickers, these are as follows:

- ANDAL (Andalusia)
- ARAGON (Aragon)
- BALEAR (Balearic Islands)
- BASQUE (Basque Country)
- CANARY (Canary Islands)
- CASTIL (Castile and León)
- CCANTA (Cantabria)
- GENCAT (Catalonia)
- JUNGAL (Galicia)
- JUNTEX (Extremadura)
- LRIOJA (La Rioja)
- MADRID (Madrid)
- MANCHA (Castile La Mancha)
- MURCIA (Murcia)
- NAVARR (Navarre)
- PRIAST (Asturias)
- VALMUN (Valencian Community)

Source: Bloomberg, NORD/LB Markets Strategy & Floor Research





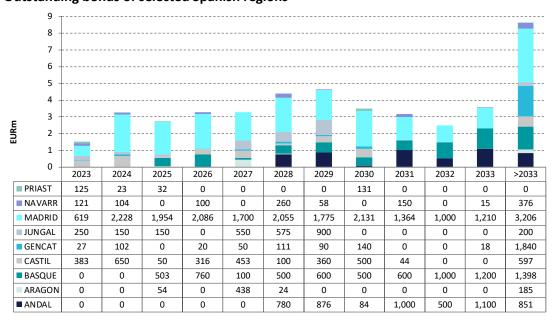
#### **Outstanding bonds of all Spanish regions**

Source: Bloomberg, NORD/LB Markets Strategy & Floor Research

#### Volume of the Spanish regions sub-segment

The total market of Spanish regions comprises EUR 47.2bn (EUR equivalent) spread across 189 bonds. Of this figure, 187 bonds (EUR 46.9bn) are denominated in EUR, with one bond each denominated in USD and JPY respectively. With an outstanding volume of EUR 21.3bn, MADRID dominates the market, followed by BASQUE (EUR 7.2bn), ANDAL (EUR 5.2bn) and CASTIL (EUR 3.5bn). In total, 40 of the 189 bonds have been issued in benchmark format (volume equal to or greater than EUR 500m). MADRID has issued two bonds of just under EUR 2bn, while the smallest bond in the universe of Spanish regions is amounting to just EUR 5m (JUNTEX).

#### Outstanding bonds of selected Spanish regions



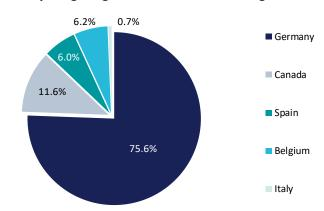
Source: Bloomberg, NORD/LB Markets Strategy & Floor Research



#### Breakdown of the regions included (EURbn)

# 1.2 0.3 5.2 • ANDAL • ARAGON • BASQUE • CASTIL • GENCAT • JUNGAL • MADRID • NAVARR • PRIAST

#### Country weighting within the iBoxx EUR Regions

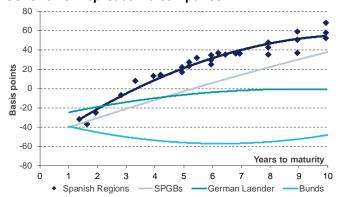


Source: Bloomberg, NORD/LB Markets Strategy & Floor Research

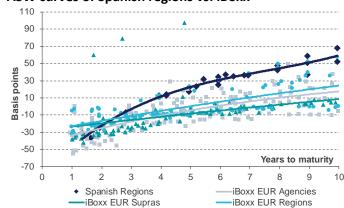
#### Spanish regions in the iBoxx EUR Regions and review of spreads

As shown above, the entire Spanish market for regional bonds amounts to EUR 47.2bn, of which EUR 21.3bn is attributable to the MADRID ticker. In global terms, the indisputable leading issuer group remains the German Laender, which make up 75.6% of the composition of the iBoxx EUR Regions. After Canada (11.6%), Spanish regions are ranked in third place at 6.0%, followed by Belgium and Italy in fourth and fifth place respectively. Apart from the volumes, the spread levels are of course also suitable: compared with the iBoxx EUR Regions, the Spanish regions trade at premiums from maturities of two years onwards. At the long end (up to 10 years), the spread difference can occasionally reach 30bp. The differences compared with agencies and supras are more marked. Compared with the supras that are even better rated on average and the fact that the bonds placed by these regular issuers are usually far more liquid, this hardly comes as a surprise. Overall, in a peer comparison, Spanish regions feature the widest spreads and could therefore — at restricted liquidity levels – generate pick-ups for investors. Moreover, all investors are likely to be open to private placements with certain expectations regarding yields on the part of institutional investors. Our "Beyond Bundeslaender" online event in March 2021, during which various regions were presented as investment alternatives, also provided an informative overview of this.

#### Generic ASW spreads – a comparison



#### ASW curves of Spanish regions vs. iBoxx



Source: Bloomberg, NORD/LB Markets Strategy & Floor Research; data as at 23 May 2023 eod

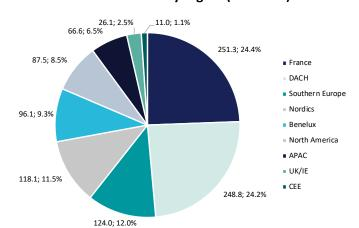


# Charts & Figures Covered Bonds

#### **EUR** benchmark volume by country (in EURbn)

### 134.2; 13.0% 251.3; 24.4% 34.1; 3.3% 45.0; 4.4% 46.5; 4.5% 52.6; 5.1% 195.4; 19.0% 75.3; 7.3% 87.5; 8.5%

#### EUR benchmark volume by region (in EURbn)



**Top-10 jurisdictions** 

Rank	Country	Amount outst. (EURbn)	No. of BMKs	There of ESG BMKs	Avg. issue size (EURbn)	Avg. initial maturity (in years)	Avg. mod. Duration (in years)	Avg. coupon (in %)
1	FR	251.3	241	18	0.97	9.6	5.2	1.19
2	DE	195.4	278	33	0.65	8.1	4.3	1.01
3	CA	87.5	65	0	1.32	5.5	2.9	0.92
4	NL	75.3	75	2	0.94	10.9	6.7	1.05
5	ES	73.7	59	6	1.14	11.1	3.6	1.93
6	AT	52.6	89	4	0.58	8.4	5.2	1.25
7	IT	46.5	56	2	0.81	9.1	3.7	1.32
8	NO	45.0	54	12	0.83	7.4	4.0	0.62
9	AU	34.1	33	0	1.03	7.3	3.5	1.35
10	FI	33.8	37	3	0.89	7.2	3.8	1.10

■ FR

■ DE

■ CA

= NL

■ ES

AT

■ IT

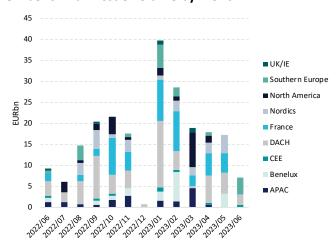
■ NO

AU

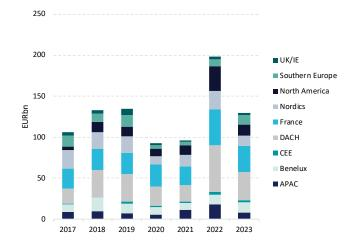
= FI

Others

#### EUR benchmark issue volume by month



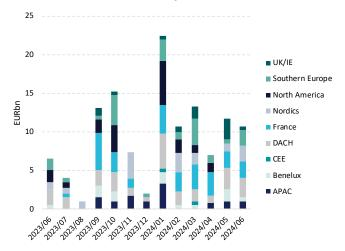
#### EUR benchmark issue volume by year



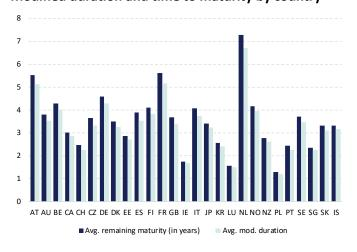
Source: market data, Bloomberg, NORD/LB Markets Strategy & Floor Research



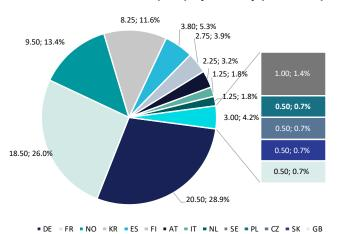
#### **EUR benchmark maturities by month**



#### Modified duration and time to maturity by country

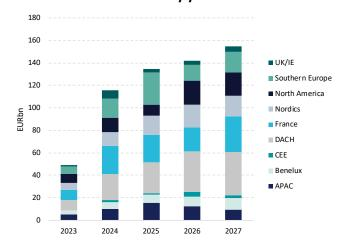


#### EUR benchmark volume (ESG) by country (in EURbn)

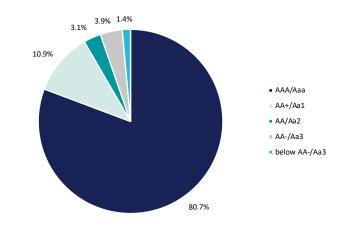


Source: market data, Bloomberg, NORD/LB Markets Strategy & Floor Research

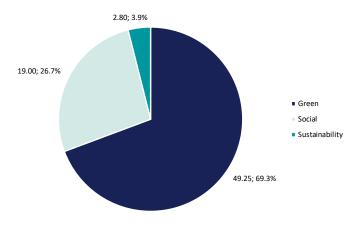
#### EUR benchmark maturities by year



#### Rating distribution (volume weighted)

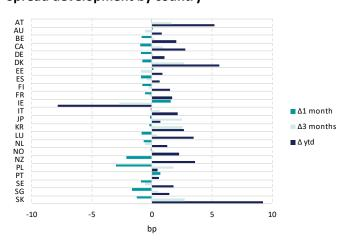


#### EUR benchmark volume (ESG) by type (in EURbn)

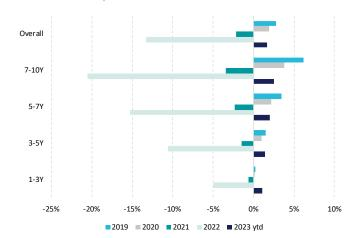




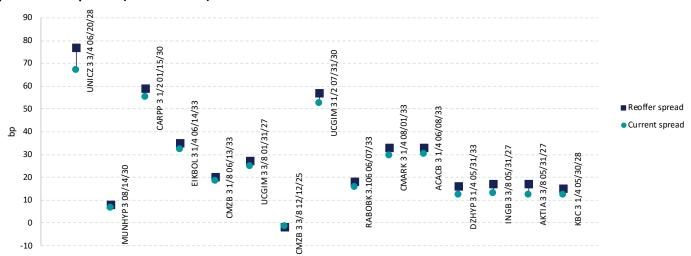
#### Spread development by country



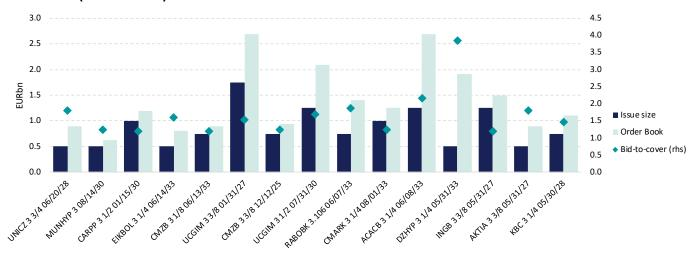
#### **Covered bond performance (Total return)**



#### Spread development (last 15 issues)



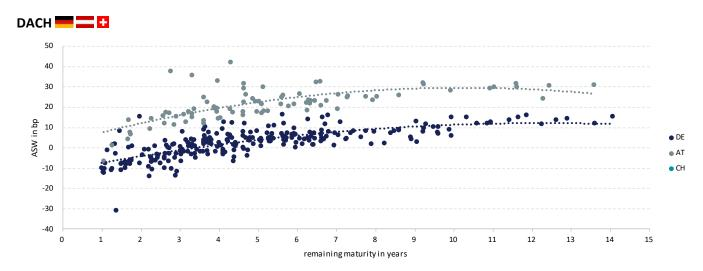
#### Order books (last 15 issues)

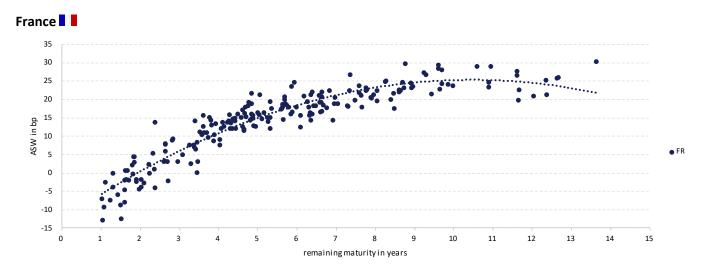


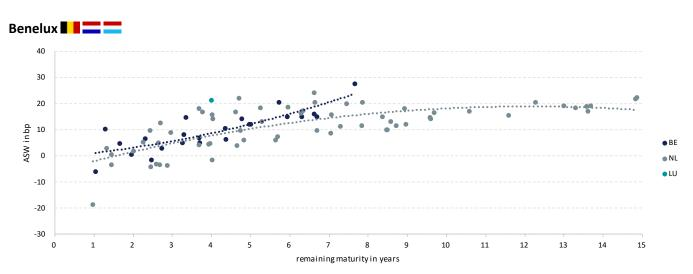
Source: market data, Bloomberg, NORD/LB Markets Strategy & Floor Research



#### Spread overview<sup>1</sup>

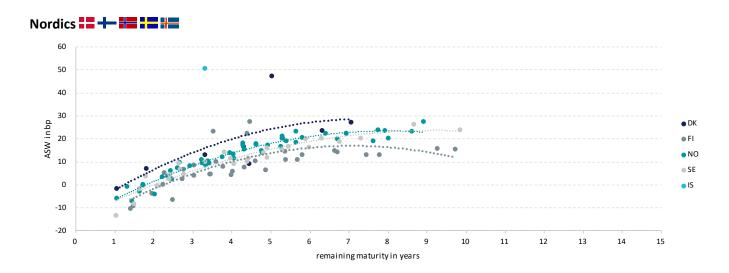


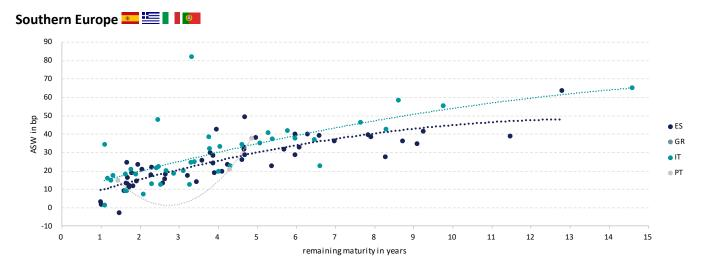


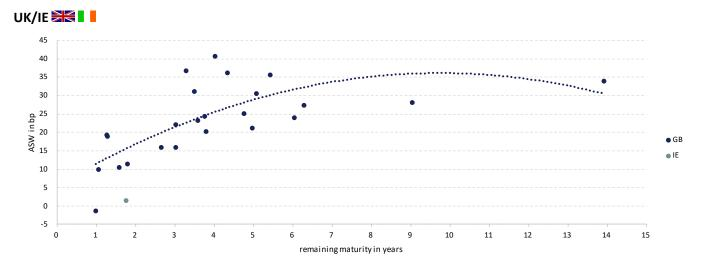


Source: market data, Bloomberg, NORD/LB Markets Strategy & Floor Research  $^1$ Time to maturity  $1 \le y \le 15$ 



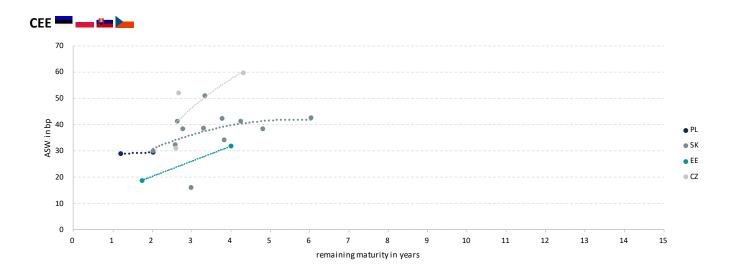


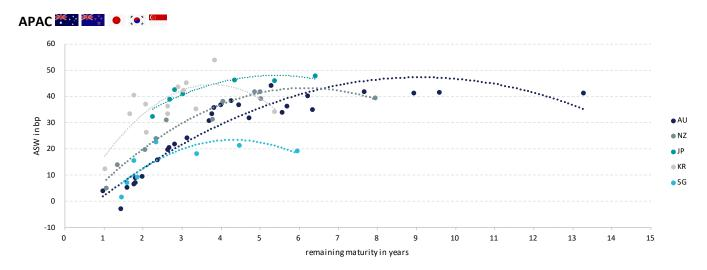


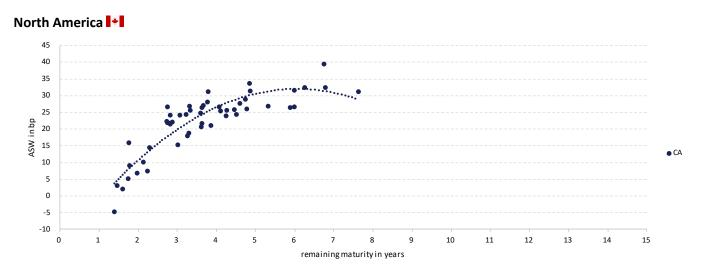


Source: market data, Bloomberg, NORD/LB Markets Strategy & Floor Research







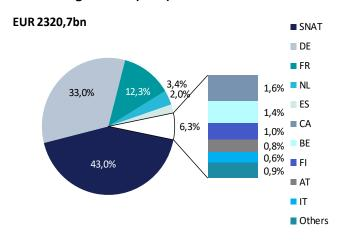


Source: market data, Bloomberg, NORD/LB Markets Strategy & Floor Research



# Charts & Figures SSA/Public Issuers

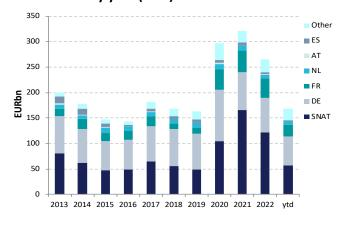
#### **Outstanding volume (bmk)**



#### Top 10 countries (bmk)

Country	Vol. (€bn)	No. of bonds	ØVol. (€bn)	Vol. weight. ØMod. Dur.
SNAT	993,3	226	4,4	8,2
DE	772,8	566	1,4	6,2
FR	285,0	190	1,5	6,2
NL	79,4	69	1,2	6,7
ES	47,4	64	0,7	4,7
CA	37,2	26	1,4	4,4
BE	31,5	35	0,9	11,1
FI	22,6	25	0,9	5,0
AT	17,8	21	0,8	4,5
IT	15,0	19	0,8	4,7

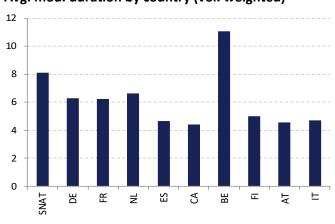
#### Issue volume by year (bmk)



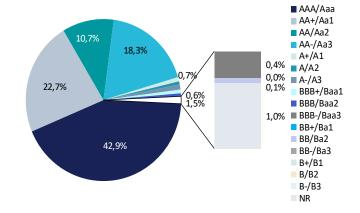
Maturities next 12 months (bmk)



Avg. mod. duration by country (vol. weighted)



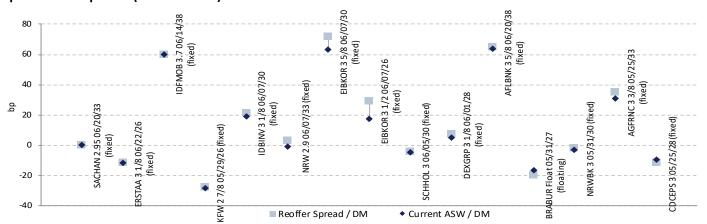
Rating distribution (vol. weighted)



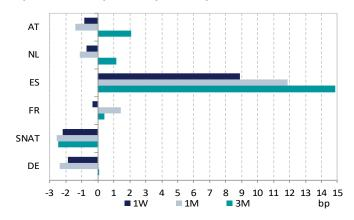
Source: Bloomberg, NORD/LB Markets Strategy & Floor Research



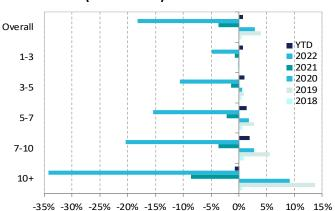
#### Spread development (last 15 issues)



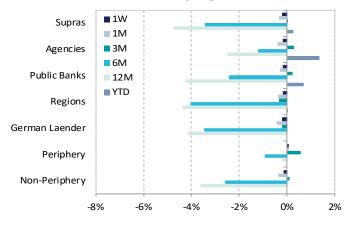
#### Spread development by country



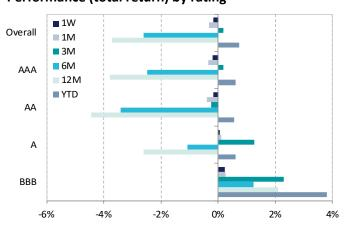
#### Performance (total return)



#### Performance (total return) by segments



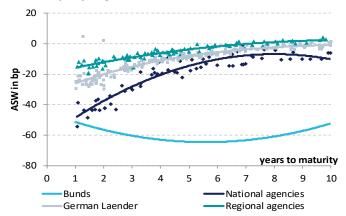
Performance (total return) by rating



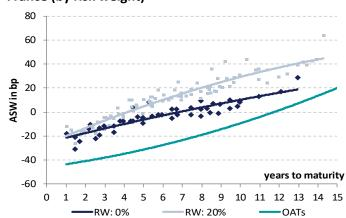
Source: Bloomberg, NORD/LB Markets Strategy & Floor Research



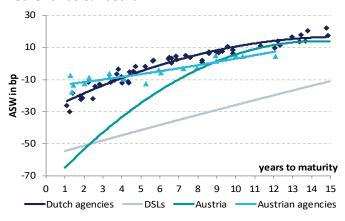
#### **Germany (by segments)**



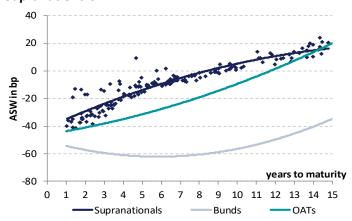
#### France (by risk weight)



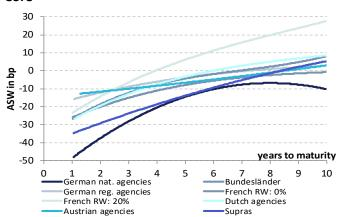
#### **Netherlands & Austria**



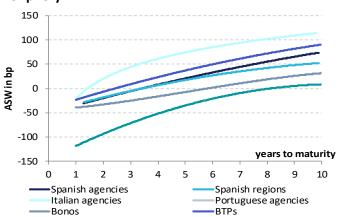
#### **Supranationals**



#### Core



### Periphery



Source: Bloomberg, NORD/LB Markets Strategy & Floor Research



#### ECB tracker

#### **Asset Purchase Programme (APP)**

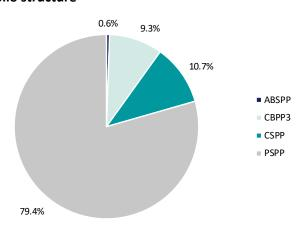
	ABSPP	СВРР3	CSPP	PSPP	APP
Apr-23	18,462	298,627	341,574	2,557,798	3,216,461
May-23	17,821	299,134	341,010	2,543,603	3,201,568
Δ	-641	+507	-564	-14.195	-14.893

#### Portfolio development

# 3,500 3,000 2,500 1,500 1,500 1,000 1,

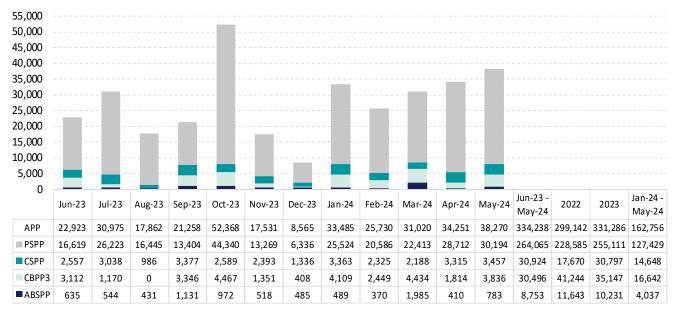
■ ABSPP ■ CBPP3 ■ CSPP ■ PSPP

#### Portfolio structure



Source: ECB, NORD/LB Markets Strategy & Floor Research

#### **Expected monthly redemptions (in EURm)**

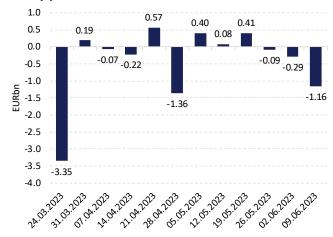


Source: ECB, Bloomberg, NORD/LB Markets Strategy & Floor Research

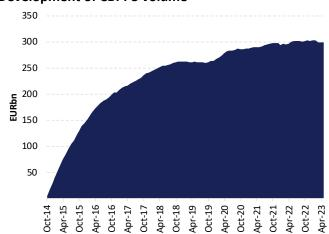


#### **Covered Bond Purchase Programme 3 (CBPP3)**

#### Weekly purchases



#### **Development of CBPP3 volume**



#### Change of primary and secondary market holdings

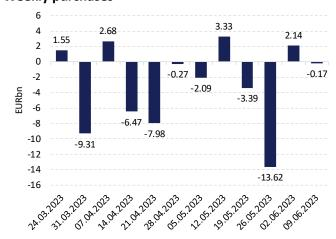


Distribution of CBPP3 by country of risk



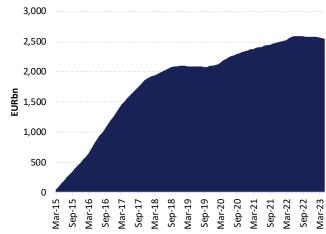
#### **Public Sector Purchase Programme (PSPP)**

#### Weekly purchases



Source: ECB, Bloomberg, NORD/LB Markets Strategy & Floor Research

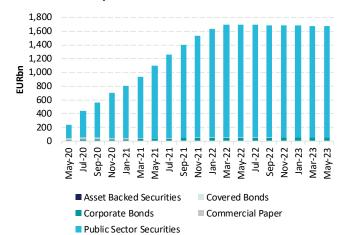
#### **Development of PSPP volume**



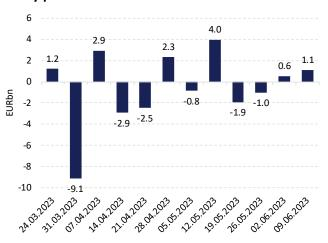


#### **Pandemic Emergency Purchase Programme (PEPP)**

#### Portfolio development



#### Weekly purchases



#### Breakdown of public sector securities under the PEPP

Jurisdiction	Holdings (in EURm)	Δ Holdings previous period	Adj. distribution key <sup>1</sup>	PEPP share	Deviations from the adj. distribution key²	Current WAM <sup>3</sup> (in years)	WAM of eligible universe <sup>4</sup> (in years)
AT	44,688	1,070	2.6%	2.7%	0.1%	7.3	7.8
BE	57,078	630	3.3%	3.4%	0.2%	6.1	9.4
CY	2,543	0	0.2%	0.2%	0.0%	8.0	8.5
DE	396,449	627	23.7%	23.9%	0.1%	6.8	7.0
EE	256	0	0.3%	0.0%	-0.2%	7.0	7.0
ES	194,312	2,502	10.7%	11.7%	1.0%	7.3	7.4
FI	26,195	-64	1.7%	1.6%	-0.1%	7.6	7.7
FR	294,956	-4,954	18.4%	17.8%	-0.6%	7.6	7.8
GR	38,150	-34	2.2%	2.3%	0.1%	8.4	9.2
IE	25,280	-893	1.5%	1.5%	0.0%	9.1	9.7
IT	292,896	2,069	15.3%	17.6%	2.3%	7.1	6.9
LT	3,237	49	0.5%	0.2%	-0.3%	9.3	8.7
LU	1,955	19	0.3%	0.1%	-0.2%	5.7	8.6
LV	1,801	44	0.4%	0.1%	-0.2%	8.3	7.6
MT	607	0	0.1%	0.0%	-0.1%	10.1	8.5
NL	81,957	-1,771	5.3%	4.9%	-0.3%	7.7	9.1
PT	33,861	54	2.1%	2.0%	-0.1%	7.0	7.5
SI	6,406	-283	0.4%	0.4%	0.0%	8.7	9.1
SK	7,918	-192	1.0%	0.5%	-0.6%	8.2	8.4
SNAT	150,090	1,000	10.0%	9.0%	-1.0%	10.1	9.0
Total / Avg.	1,660,635	-127	100.0%	100.0%	0.0%	7.5	7.7

 $<sup>^{\</sup>mathrm{1}}$  Based on the ECB capital key, adjusted to include supras  $^{\mathrm{2}}$  Based on the adjusted distribution key

<sup>&</sup>lt;sup>3</sup> Current WAM of public sector securities holdings under the PEPP <sup>4</sup> WAM of eligible universe of public sector securities holdings under the PEPP Source: ECB, Bloomberg, NORD/LB Markets Strategy & Floor Research



# Appendix

## Overview of latest Covered Bond & SSA View editions

Publication	Topics
19/2023 ♦ 07 June	<ul><li>ECB Preview: ECB's 25th anniversary and is still going strong</li></ul>
	<ul> <li>Focus on legal requirements for covered bonds</li> </ul>
18/2023 ♦ 24 May	Repayment structures on the covered bond market: an update
	<ul> <li>Stability Council convenes for 27th meeting</li> </ul>
17/2023 ♦ 17 May	<ul> <li>ESG update 2023 in the spotlight</li> </ul>
	<ul> <li>Development of the German property market</li> </ul>
	<ul> <li>Transparency requirements §28 PfandBG Q1/2023</li> </ul>
16/2023 ♦ 10 May	The ECB and the covered bond market: influences old and new
	<ul> <li>Update: Joint Laender (Ticker: LANDER)</li> </ul>
15/2023 ♦ 26 April	ECB preview: caught in two minds?
	<ul> <li>EBA Risk Dashboard paints solid picture of Q4 2022</li> </ul>
14/2023 ♦ 19 April	<ul> <li>Lending in the Eurozone and Germany</li> </ul>
	■ The French agency market – an overview
13/2023 ♦ 05 April	<ul> <li>Supply forecast requires no great adjustment</li> </ul>
	<ul> <li>Current risk weight of supranationals &amp; agencies</li> </ul>
12/2023 ♦ 29 March	■ The Moody's covered bond universe – an overview
	NGEU: Green Bond Dashboard
11/2023 ♦ 22 March	Covered Bonds: Under the spell of the banking crisis and ECB hawks?
	ESG: EUR-benchmarks 2023 in the SSA segment (ytd)
10/2023 ♦ 15 March	<ul> <li>Transparency requirements §28 PfandBG Q4/2022</li> </ul>
	<ul> <li>Credit authorisations of the German Laender for 2023</li> </ul>
09/2023 ♦ 08 March	ECB preview: Soft landing lets ECB play hard ball with key rates
	Where does the Pfandbrief stand within the covered bond universe?
08/2023 ♦ 01 March	The covered bond market and the ECB: a gradual farewell?
	<ul> <li>Beyond Bundeslaender: Focus on Greater Paris (IDF and VDP)</li> </ul>
07/2023 ♦ 22 February	The Italian market for EUR benchmark covered bonds
	<ul><li>European supranationals – an overview</li></ul>
06/2023 ♦ 15 February	Maturity premiums on covered bonds
	<ul> <li>Development of the German property market</li> </ul>
	Spotlight on the EU: a mega issuer spawned by the crisis
05/2023 ♦ 08 February	January 2023: record start to the new covered bond year
	SSA monthly review: dynamic issuance activity to kick off the new year
04/2023 ♦ 01 February	<ul> <li>Focus on covered bond jurisdictions: Canada in the spotlight</li> </ul>
	<ul> <li>Focus on covered bond jurisdictions: Slovakia and Czech Republic in the spotlight</li> </ul>
	<ul> <li>26th meeting of the Stability Council (December 2022)</li> </ul>
NORD/LD.	NORD/LD: NORD/LD: Bloomborg:

NORD/LB: Markets Strategy & Floor Research NORD/LB: Covered Bond Research NORD/LB: SSA/Public Issuer Research

Bloomberg: RESP NRDR <GO>



# Appendix Publication overview

#### **Covered Bonds:**

<u>Issuer Guide Covered Bonds 2022</u>

**Covered Bond Laws** 

**Covered Bond Directive: Impact on risk weights and LCR levels** 

Risk weights and LCR levels of covered bonds (updated semi-annually)

<u>Transparency requirements §28 PfandBG Q1/2023</u> (quarterly update)

Covered bonds as eligible collateral for central banks

#### **SSA/Public Issuers:**

<u>Issuer Guide – German Laender 2022</u>

<u>Issuer Guide – German Agencies 2022</u>

<u>Issuer Guide – Dutch Agencies 2022</u>

<u>Issuer Guide – European Supranationals 2023</u>

<u>Issuer Guide – French Agencies 2023</u>

**Beyond Bundeslaender: Belgium** 

**Beyond Bundeslaender: Greater Paris (IDF/VDP)** 

**Beyond Bundeslaender: Spanish regions** 

#### **Fixed Income Specials:**

ESG-Update 2023

ECB interest rate decision: All new in May... Or: The force of past rate hikes!

**ECB interest rate decision: Backbone in times of turmoil?!** 

ECB interest rate decision: Roadmap to QT



# Appendix Contacts at NORD/LB

#### **Markets Strategy & Floor Research**



**Dr Frederik Kunze**Covered Bonds/Banks

+49 172 354 8977 <u>frederik.kunze@nordlb.de</u>



Melanie Kiene Covered Bonds/Banks

+49 172 169 2633 melanie.kiene@nordlb.de



**Stefan Rahaus**Covered Bonds/Banks

+49 172 6086 438 stefan.rahaus@nordlb.de



**Dr Norman Rudschuck** SSA/Public Issuers

+49 152 090 24094 norman.rudschuck@nordlb.de

Sa	ıe	S

Institutional Sales	+49 511 9818-9440	Cover
Sales Sparkassen & Regionalbanken	+49 511 9818-9400	Financ
Sales MM/FX	+49 511 9818-9460	Gover
Sales Europe	+352 452211-515	Lände

#### **Trading**

Covereds/SSA	+49 511 9818-8040
Financials	+49 511 9818-9490
Governments	+49 511 9818-9660
Länder/Regionen	+49 511 9818-9550
Frequent Issuers	+49 511 9818-9640

#### **Origination & Syndicate**

Origination FI	+49 511 9818-6600
Origination Corporates	+49 511 361-2911

#### **Sales Wholesale Customers**

Firmenkunden	+49 511 361-4003
Asset Finance	+49 511 361-8150

#### Treasury

Collat. Management/Repos	+49 511 9818-9200
Liquidity Management	+49 511 9818-9620 +49 511 9818-9650

#### **Relationship Management**

Institutionelle Kunden	rm-vs@nordlb.de
Öffentliche Kunden	rm-oek@nordlb.de



#### Disclaimer

The present report (hereinafter referred to as "information") was drawn up by NORDDEUTSCHE LANDESBANK GIROZENTRALE (NORD/LB). The supervisory authorities responsible for NORD/LB are the European Central Bank (ECB), Sonnemannstraße 20, D-60314 Frankfurt am Main, and the Federal Financial Supervisory Authority in Germany (Bundesanstalt für Finanzdienstleitungsaufsicht; BaFin), Graurheindorfer Str. 108, D-53117 Bonn and Marie-Curie-Str. 24-28, D-60439 Frankfurt am Main. The present report and the products and services described herein have not been reviewed or approved by the relevant supervisory authority.

The present information is addressed exclusively to Recipients in Austria, Belgium, Canada, Cyprus, the Czech Republic, Denmark, Estonia, Finland, France, Germany, Greece, Indonesia, Ireland, Italy, Japan, Korea, Luxembourg, the Netherlands, New Zealand, Poland, Portugal, Singapore, Portugal, Spain, Sweden, Switzerland, the Republic of China (Taiwan), Thailand, the United Kingdom and Vietnam (hereinafter referred to as "Relevant Persons" or "Recipients"). The contents of the information are disclosed to the Recipients on a strictly confidential basis and, by accepting such information, the Recipients shall agree that they will not forward it to third parties, copy and/or reproduce this information without the prior written consent of NORD/LB. The present information is addressed solely to the Relevant Persons and any parties other than the Relevant Persons shall not rely on the information contained herein. In particular, neither this information nor any copy thereof shall be forwarded or transmitted to the United States of America or its territories or possessions, or distributed to any employees or affiliates of Recipients resident in these jurisdictions.

The present information does not constitute financial analysis within the meaning of Art. 36 (1) of the Delegate Regulation (EU) 2017/565, but rather represents a marketing communication for your general information within the meaning of Art. 36 (2) of this Regulation. Against this background, NORD/LB expressly points out that this information has not been prepared in accordance with legal provisions promoting the independence of investment research and is not subject to any prohibition of trading following the dissemination of investment research. Likewise, this information does not constitute an investment recommendation or investment strategy recommendation within the meaning of the Market Abuse Regulation (EU) No. 596/2014.

This report and the information contained herein have been compiled and are provided exclusively for information purposes. The present information is not intended as an investment incentive. It is provided for the Recipient's personal information, subject to the express understanding, which shall be acknowledged by the Recipient, that it does not constitute any direct or indirect offer, recommendation, solicitation to purchase, hold or sell or to subscribe for or acquire any securities or other financial instruments nor any measure by which financial instruments might be offered or sold.

All actual details, information and statements contained herein were derived from sources considered reliable by NORD/LB. For the preparation of this information, NORD/LB uses issuer-specific financial data providers, own estimates, company information and public media. However, since these sources are not verified independently, NORD/LB cannot give any assurance as to or assume responsibility for the accuracy and completeness of the information contained herein. The opinions and prognoses given herein on the basis of these sources constitute a non-binding evaluation of the employees of the Markets Strategy & Floor Research division of NORD/ LB. Any changes in the underlying premises may have a material impact on the developments described herein. Neither NORD/LB nor its governing bodies or employees can give any assurances as to or assume any responsibility or liability for the accuracy, appropriateness and completeness of this information or for any loss of return, any indirect, consequential or other damage which may be suffered by persons relying on the information or any statements or opinions set forth in the present Report (irrespective of whether such losses are incurred due to any negligence on the part of these persons or otherwise).

Past performance is not a reliable indicator of future performance. Exchange rates, price fluctuations of the financial instruments and similar factors may have a negative impact on the value and price of and return on the financial instruments referred to herein or any instruments linked thereto. Fees and commissions apply in relation to securities (purchase, sell, custody), which reduce the return on investment. An evaluation made on the basis of the historical performance of any security does not necessarily provide an indication of its future performance.

The present information neither constitutes any investment, legal, accounting or tax advice nor any assurance that an investment or strategy is suitable or appropriate in the light of the Recipient's individual circumstances, and nothing in this information constitutes a personal recommendation to the Recipient thereof. The securities or other financial instruments referred to herein may not be suitable for the Recipient's personal investment strategies and objectives, financial situation or individual needs.

Moreover, the present report in whole or in part is not a sales or other prospectus. Accordingly, the information contained herein merely constitutes an overview and does not form the basis for any potential decision to buy or sell on the part of an investor. A full description of the details relating to the financial instruments or transactions which may relate to the subject matter of this report is given in the relevant (financing) documentation. To the extent that the financial instruments described herein are NORD/LB's own issues and subject to the requirement to publish a prospectus, the conditions of issue applicable to any individual financial instrument and the relevant prospectus published with respect thereto as well NORD/LB's relevant registration form, all of which are available for download at www.nordlb.de and may be obtained free of charge from NORD/LB, Georgsplatz 1, 30159 Hanover, shall be solely binding. Furthermore, any potential investment decision should be made exclusively on the basis of such (financing) documentation. The present information cannot replace personal advice. Before making an investment decision, each Recipient should consult an independent investment adviser for individual investment advice with respect to the appropriateness of an investment in financial instruments or investment strategies subject to this information as well as for other and more recent information on certain investment opportunities.

Each of the financial instruments referred to herein may involve substantial risks, including capital, interest, index, currency and credit risks in addition to political, fair value, commodity and market risks. The financial instruments could experience a sudden and substantial deterioration in value, including a total loss of the capital invested. Each transaction should only be entered into on the basis of the relevant investor's assessment of his or her individual financial situation as well as of the suitability and risks of the investment.



NORD/LB and its affiliated companies may participate in transactions involving the financial instruments described in the present information or their underlying basis values for their own account or for the account of third parties, may issue other financial instruments with the same or similar features as those of the financial instruments presented in this information and may conduct hedging transactions to hedge positions. These measures may affect the price of the financial instruments described in the present information.

If the financial instruments presented in this information are derivatives, they may, depending on their structure, have an initial negative market value from the customer's perspective at the time the transaction is concluded. NORD/LB further reserves the right to transfer its economic risk from a derivative concluded with it to a third party on the market by means of a mirror-image counter transaction.

More detailed information on any commission payments which may be included in the selling price can be found in the "Customer Information on Securities Business" brochure, which is available to download at <a href="https://www.nordlb.de">www.nordlb.de</a>.

The information contained in the present report replaces all previous versions of corresponding information and refers exclusively to the time of preparation of the information. Future versions of this information will replace this version. NORD/LB is under no obligation to update and/or regularly review the data contained in such information. No guarantee can therefore be given that the information is up-to-date and continues to be correct.

By making use of this information, the Recipient shall accept the terms and conditions outlined above.

NORD/LB is a member of the protection scheme of Deutsche Sparkassen-Finanzgruppe. Further information for the Recipient is indicated in clause 28 of the General Terms and Conditions of NORD/LB or at <a href="https://www.dsgv.de/sicherungssystem">www.dsgv.de/sicherungssystem</a>.

#### Additional information for Recipients in Australia:

NORD/LB IS NOT A BANK OR DEPOSIT TAKING INSTITUTION AUTHORISED UNDER THE 1959 BANKING ACT OF AUSTRALIA. IT IS NOT SUPERVISED BY THE AUSTRALIAN PRUDENTIAL REGULATION AUTHORITY. NORD/LB does not provide personal advice with this information and does not take into account the objectives, financial situation or needs of the Recipient (other than for the purpose of combating money laundering).

#### Additional information for Recipients in Austria:

None of the information contained herein constitutes a solicitation or offer by NORD/LB or its affiliates to buy or sell any securities, futures, options or other financial instruments or to participate in any other strategy. Only the published prospectus pursuant to the Austrian Capital Market Act should be the basis for any investment decision of the Recipient. For regulatory reasons, products mentioned herein may not be on offer in Austria and therefore not available to investors in Austria. Therefore, NORD/LB may not be able to sell or issue these products, nor shall it accept any request to sell or issue these products to investors located in Austria or to intermediaries acting on behalf of any such investors.

#### Additional information for Recipients in Belgium:

Evaluations of individual financial instruments on the basis of past performance are not necessarily indicative of future results. It should be noted that the reported figures relate to past years.

#### Additional information for Recipients in Canada:

This report has been prepared solely for information purposes in connection with the products it describes and should not, under any circumstances, be construed as a public offer or any other offer (direct or indirect) to buy or sell securities in any province or territory of Canada. No financial market authority or similar regulatory body in Canada has made any assessment of these securities or reviewed this information and any statement to the contrary constitutes an offence. Potential selling restrictions may be included in the prospectus or other documentation relating to the relevant product.

#### Additional information for Recipients in Cyprus:

This information constitutes an analysis within the meaning of the section on definitions of the Cyprus Directive D1444-2007-01 (No. 426/07). Furthermore, this information is provided for information and promotional purposes only and does not constitute an individual invitation or offer to sell, buy or subscribe to any investment product.

#### Additional information for Recipients in the Czech Republic:

There is no guarantee that the invested amount will be recouped. Past returns are no guarantee of future results. The value of the investments may rise or fall. The information contained herein is provided on a non-binding basis only and the author does not guarantee the accuracy of the content.

#### Additional information for Recipients in Denmark:

This Information does not constitute a prospectus under Danish securities law and consequently is not required to be, nor has been filed with or approved by the Danish Financial Supervisory Authority, as this Information either (i) has not been prepared in the context of a public offering of securities in Denmark or the admission of securities to trading on a regulated market within the meaning of the Danish Securities Trading Act or any executive orders issued pursuant thereto, or (ii) has been prepared in the context of a public offering of securities in Denmark or the admission of securities to trading on a regulated market in reliance on one or more of the exemptions from the requirement to prepare and publish a prospectus in the Danish Securities Trading Act or any executive orders issued pursuant thereto.

#### Additional information for Recipients in Estonia:

It is advisable to closely examine all the terms and conditions of the services provided by NORD/LB. If necessary, Recipients of this information should consult an expert.

#### Additional information for Recipients in Finland:

The financial products described herein may not be offered or sold, directly or indirectly, to any resident of the Republic of Finland or in the Republic of Finland, except pursuant to applicable Finnish laws and regulations. Specifically, in the case of shares, such shares may not be offered or sold, directly or indirectly, to the public in the Republic of Finland as defined in the Finnish Securities Market Act (746/2012, as amended). The value of investments may go up or down. There is no guarantee of recouping the amount invested. Past performance is no guarantee of future results.



#### Additional information for Recipients in France:

NORD/LB is partially regulated by the "Autorité des Marchés Financiers" for the conduct of French business. Details concerning the extent of our regulation by the respective authorities are available from us on request. The present information does not constitute an analysis within the meaning of Article 24 (1) Directive 2006/73/EC, Article L.544-1 and R.621-30-1 of the French Monetary and Financial Code, but does represent a marketing communication and does qualify as a recommendation pursuant to Directive 2003/6/EC and Directive 2003/125/EC.

#### Additional information for Recipients in Greece:

The information contained herein gives the view of the author at the time of publication and may not be used by its Recipient without first having confirmed that it remains accurate and up to date at the time of its use. Past performance, simulations or forecasts are therefore not a reliable indicator of future results. Investment funds have no guaranteed performance and past returns do not guarantee future performance.

#### Additional information for Recipients in Indonesia:

This report contains generic information and has not been tailored to the circumstances of any individual or specific Recipient. This information is part of NORD/LB's marketing material.

#### Additional information for Recipients in the Republic of Ireland:

This information has not been prepared in accordance with Directive (EU) 2017/1129 (as amended) on prospectuses (the "Prospectus Directive") or any measures made under the Prospectus Directive or the laws of any Member State or EEA treaty adherent state that implement the Prospectus Directive or such measures and therefore may not contain all the information required for a document prepared in accordance with the Prospectus Directive or the laws.

#### Additional information for Recipients in Japan:

This information is provided to you for information purposes only and does not constitute an offer or solicitation of an offer to enter into securities transactions or commodity futures transactions. Although the actual data and information contained herein has been obtained from sources which we believe to be reliable and trustworthy, we are unable to vouch for the accuracy and completeness of this actual data and information.

#### Additional information for Recipients in South Korea:

This information has been provided to you free of charge for information purposes only. The information contained herein is factual and does not reflect any opinion or judgement of NORD/LB. The information contained herein should not be construed as an offer, marketing, solicitation to submit an offer or investment advice with respect to the financial investment products described herein.

#### Additional information for Recipients in Luxembourg:

Under no circumstances shall the present information constitute an offer to purchase or issue or the solicitation to submit an offer to buy or subscribe for financial instruments and financial services in Luxembourg.

#### Additional information for Recipients in New Zealand:

NORD/LB is not a bank registered in New Zealand. This information is for general information only. It does not take into account the Recipient's financial situation or objectives and is not a personalised financial advisory service under the 2008 Financial Advisers Act.

#### Additional information for Recipients in the Netherlands:

The value of your investment may fluctuate. Past performance is no guarantee for the future.

#### Additional information for Recipients in Poland:

This information does not constitute a recommendation within the meaning of the Regulation of the Polish Minister of Finance Regarding Information Constituting Recommendations Concerning Financial Instruments or Issuers thereof dated 19 October 2005.

#### Additional information for Recipients in Portugal:

This information is intended only for institutional clients and may not be (i) used by, (ii) copied by any means or (iii) distributed to any other kind of investor, in particular not to retail clients. The present information does not constitute or form part of an offer to buy or sell any of the securities covered by the report, nor should it be understood as a request to buy or sell securities where that practice may be deemed unlawful. The information contained herein is based on information obtained from sources which we believe to be reliable, but is not guaranteed as to accuracy or completeness. Unless otherwise stated, all views contained herein relate solely to our research and analysis and are subject to change without notice.

#### Additional information for Recipients in Sweden:

This information does not constitute (or form part of) a prospectus, offering memorandum, any other offer or solicitation to acquire, sell, subscribe for or otherwise trade in shares, subscription rights or other securities, nor shall it or any part of it form the basis of or be relied on in connection with any contract or commitment whatsoever. The present information has not been approved by any regulatory authority. Any offer of securities will only be made pursuant to an applicable prospectus exemption under the EC Prospectus Directive (Directive (EU) 2017/1129), and no offer of securities is being directed to any person or investor in any jurisdiction where such action is wholly or partially subject to legal restrictions or where such action would require additional prospectuses, other offer documentation, registrations or other actions.

#### Additional information for Recipients in Switzerland:

This information has not been approved by the Federal Banking Commission (merged into the Swiss Financial Market Supervisory Authority (FINMA) on 1 January 2009). NORD/LB will comply with the Directives of the Swiss Bankers Association on the Independence of Financial Research (as amended). The present information does not constitute an issuing prospectus pursuant to article 652a or article 1156 of the Swiss Code of Obligations. The information is published solely for the purpose of information on the products mentioned herein. The products do not qualify as units of a collective investment scheme pursuant to the Federal Act on Collective Investment Schemes (CISA) and are therefore not subject to supervision by FINMA.



#### Additional information for Recipients in the Republic of China (Taiwan):

This information is provided for general information only and does not take into account the individual interests or requirements, financial status and investment objectives of any specific investor. Nothing herein should be construed as a recommendation or advice for you to subscribe to a particular investment product. You should not rely solely on the information provided herein when making your investment decisions. When considering any investment, you should endeavour to make your own independent assessment and determination on whether the investment is suitable for your needs and seek your own professional financial and legal advice. NORD/LB has taken all reasonable care in producing this report and trusts that the information is reliable and suitable for your situation at the date of publication or delivery. However, no guarantee of accuracy or completeness is given. To the extent that NORD/LB has exercised the due care of a good administrator, we accept no responsibility for any errors, omissions, or misstatements in the information given. NORD/LB does not guarantee any investment results and does not guarantee that the strategies employed will improve investment performance or achieve your investment objectives.

#### Information for Recipients in the United Kingdom:

NORD/LB is subject to partial regulation by the Financial Conduct Authority (FCA) and the Prudential Regulation Authority (PRA). Details of the scope of regulation by the FCA and the PRA are available from NORD/LB on request. The present information is "financial promotion". Recipients in the United Kingdom should contact the London office of NORD/LB, Investment Banking Department, telephone: 0044 / 2079725400, in the event of any queries. An investment in financial instruments referred to herein may expose the investor to a significant risk of losing all the capital invested.

Time of going to press: Wednesday, 14 June 2023 (08:53)

Distribution: 14.06.2023 15:24:50