



## Covered Bond & SSA View

NORD/LB Markets Strategy & Floor Research



## Agenda

	rview

Covered Bonds	3
SSA/Public Issuers	10
ECBC publishes annual statistics for 2021	13
Update: Gemeinschaft deutscher Laender (Ticker: LANDER)	18
ECB tracker	
Asset Purchase Programme (APP)	21
Pandemic Emergency Purchase Programme (PEPP)	26
Aggregated purchase activity under APP and PEPP	29
Charts & Figures	
Covered Bonds	30
SSA/Public Issuers	36
Overview of latest Covered Bond & SSA View editions	39
Publication overview	40
Contacts at NORD/LB	41

#### Floor analysts:

Covered Bonds/Banks

Dr Frederik Kunze

Dr Norman Rudschuck, CIIA

frederik.kunze@nordlb.de

Melanie Kiene, CIIA

melanie.kiene@nordlb.de

Jan-Phillipp Hensing

jan-phillipp.hensing@nordlb.de

NORD/LB:NORD/LB:NORD/LB:Bloomberg:Markets Strategy & Floor ResearchCovered Bond ResearchSSA/Public Issuer ResearchRESP NRDR < GO>



# Market overview Covered Bonds

Authors: Dr Frederik Kunze / Melanie Kiene, CIIA / Stefan Rahaus

#### Primary market: running like clockwork...

Our weekly publication was last published on 7 September. Between our editorial deadline and yesterday (Tuesday 20.09.), no less than 18 (!) issuers have been active on the primary market. First on 7 September, Aareal Bank (DE), Nordea (FI) and Macquarie (AU) approached investors. Aareal issued a mortgage Pfandbrief (EUR 625m; 7y) at ms +11bp (guidance: ms +13bp area), while Nordea placed a benchmark (EUR 1.0bn; 10y) on the market at the same reoffer spread. Macquarie marked its return to the EUR benchmark segment with a bond of EUR 600m at ms +30bp (guidance: ms +32bp area). On 12 September, further issuers from German-speaking countries followed. NORD/LB made its second appearance on the market in 2022 with a green Pfandbrief (EUR 500m; WNG; 5y) at ms +1bp. The order book amounted to EUR 2.6bn, which corresponds to a bid-to-cover ratio of 5.2x. NORD/LB was therefore only the second issuer – after BHH in mid-August – to achieve a bid-to-cover ratio of more than 5x this year. It is notable that both Pfandbriefe had a green ESG background. Deutsche Bank raised the number of Pfandbriefe on this trading day to three with its dual tranche (EUR 1.0bn; 5y and EUR 500m; 10y). At ms +4bp (5y) and ms +12bp (10y), the reoffer spreads were a respective 4bp and 2bp below the guidance. Erste Group from Austria was also active on the market. Its deal of EUR 750m (8y) generated an order volume of EUR 1.4bn. After starting the marketing phase at ms +19bp, the bond was ultimately priced at ms +16bp. The next deals followed on 13 September from UniCredit Bank Austria (AT), DZ HYP (DE) and Coventry Building Society (UK). UniCredit Bank Austria issued a new benchmark (EUR 500m; 5y) at ms +10bp. DZ HYP strengthened its presence in the EUR benchmark segment with a new EUR 750m bond (9.2y; reoffer spread: ms +7bp). The first EUR benchmark from the UK since the new European legal framework came into effect was somewhat highly anticipated. Uncertainty with regard to the LCR eligibility of UK covered bonds will to some extent have been dispelled by the high percentage of EMU investors and "banks". However, the issuance of EUR 500m with a term of 4.2 years was also boosted by the rather favourable pricing at ms +27bp (guidance: ms +30bp area). Deals followed from Helaba (DE), Sparebanken Vest (NO) and ING Bank (NL) on 14 September and Eika Boligkreditt (NO) on 15 September. Helaba's bond of EUR 1.5bn ultimately generated an order book of EUR 3.7bn (bid-to-cover ratio: 2.5x) and narrowed by five basis points to ms -3bp in the marketing phase. Sparebanken Vest placed its new benchmark (EUR 750m; 5y) at ms +10bp (guidance: ms +14bp area). ING brought the new issue volume from the Netherlands for 2022 to EUR 8bn with its benchmark of EUR 1.0bn (reoffer spread: ms +9bp). Eika Boligkreditt placed a green covered bond of EUR 500m (maturity: 6y), which was met with impressive investor interest (order book: EUR 2bn; bid-to-cover ratio: 4x). The deal narrowed by 5bp over the course of the book-building process to ms +12bp.



#### ...in the new trading week as well

Despite the bank holiday in the UK, LBBW (DE) placed a EUR benchmark (EUR 1bn; 4.4y; order book: EUR 2.9bn) backed by its public sector pool at the start of the new trading week at ms -4bp (guidance: ms +1bp) and therefore once again served investor demand at the short end. Yesterday, on Tuesday, Raiffeisen Bank International AG (EUR 500m; WNG; 4y) and a green Pfandbrief from UniCredit Bank AG (EUR 500m; WNG; long 5y) were also active in the short maturity segment. RBI approached investors with guidance in the region of ms +24bp and as the order book was just EUR 500m, the final spread did not narrow. The success of NORD/LB in terms of the bid-to-cover ratio was further exceeded by HVB, which generated investor interest of EUR 3.25bn for its fourth market issuance this year, fixed at a final issue spread of ms +0bp. Initial guidance for this issue had been in the region of ms +6bp. The bid-to-cover ratio was therefore an almost record 6.5x and has, according to our records, only been exceeded twice before: in 2020, by Belfius Bank (book: EUR 3.3bn; issue volume: EUR 500m; ratio: 6.6x) and in 2019 by the Yorkshire Building Society (book: EUR 3.5bn; issue volume: EUR 500m; ratio: 7.0x). Stadshypotek from Sweden yesterday tested the waters in the 7y segment with guidance in the region of ms +16bp. The final issue spread was set at ms +12bp with a book of EUR 1.5bn, while the bond volume amounted to EUR 1.0bn. In light of the imminent Fed interest rate decision and the ECBC conference in Vienna, which will be attended by many covered bond market players, a considerable slowdown in primary market activity is expected for the rest of the week. However, it is likely to gain momentum again swiftly in the coming weeks.

Issuer	Country	Timing	ISIN	Maturity	Size	Spread	Rating	ESG
Stadshypotek	SE	20.09.	XS2536938439	7.0y	1.00bn	ms +12bp	- / Aaa / -	-
UniCredit Bank	DE	20.09.	DE000HV2AY12	5.6y	0.50bn	ms +0bp	- / Aaa / -	Х
Raiffeisen Bank International	AT	20.09.	XS2537097409	4.0y	0.50bn	ms +24bp	-/Aa1/-	-
LBBW	DE	19.09.	DE000LB38077	4.4y	1.00bn	ms -4bp	- / Aaa / -	-
Eika Boligkreditt	NO	15.09.	XS2536806289	6.0y	0.50bn	ms +12bp	- / Aaa / -	Χ
ING Bank	NL	14.09.	XS2534912485	7.4y	1.00bn	ms +9bp	AAA/ Aaa /AAA	-
Sparebanken Vest Boligkreditt	NO	14.09.	XS2536376416	5.0y	0.75bn	ms +10bp	- / Aaa / -	-
Helaba	DE	14.09.	XS2536375368	4.0y	1.50bn	ms -3bp	- / Aaa / -	-
Coventry BS	GB	13.09.	XS2534984716	4.2y	0.50bn	ms +27bp	AAA / Aaa / -	-
DZ HYP	DE	13.09.	DE000A3MQUX3	9.2y	0.75bn	ms +7bp	- / Aaa / -	-
UniCredit Bank Austria	AT	13.09.	AT000B049929	5.0y	0.50bn	ms +10bp	- / Aaa / -	-
Erste Group Bank	AT	12.09.	AT0000A306J4	8.0y	0.75bn	ms +16bp	- / Aaa / -	-
Deutsche Bank	DE	12.09.	DE000A30VPD0	10.0y	0.50bn	ms +12bp	- / Aaa / -	-
Deutsche Bank	DE	12.09.	DE000A30VPC2	5.0y	1.00bn	ms +4bp	- / Aaa / -	-
NORD/LB	DE	12.09.	DE000NLB3Z75	5.0y	0.50bn	ms +1bp	-/Aa1/-	Х
Macquarie Bank	AU	07.09.	XS2531803828	5.0y	0.60bn	ms +30bp	AAA / Aaa / -	-
Nordea	FI	07.09.	XS2532376949	10.0y	1.00bn	ms +11bp	- / Aaa / -	-
Aareal Bank	DE	07.09.	DE000AAR0363	7.0v	0.62bn	ms +11bp	- / Aaa / -	-

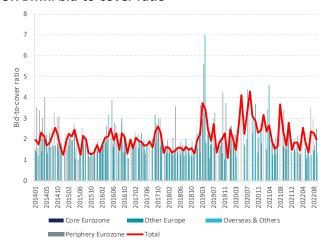
Source: Bloomberg, NORD/LB Markets Strategy & Floor Research, (Rating: Fitch / Moody's / S&P)



#### EUR benchmarks still in demand, Pfandbriefe sought, secondary market unencumbered...

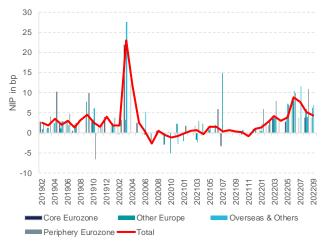
If we were to already take stock of 2022 as a whole at the present moment, it could be referred to as an exceptional covered bond year – and that would be no exaggeration. This conclusion is based not only on the volume of EUR benchmarks placed so far this year (currently: EUR 157.725bn), but also on the observed investor demand for this issue volume. Although there were intermittently phases on the primary market in early summer with rising new issue premiums and/or declining oversubscription ratios, we would still say that investor interest in these turbulent market phases continued to be more than robust in the segment at the moment. For the first time in a while, we have been seeing some bonds on the curve again, i.e. without a new issue premium, and the bid-to-cover ratios have clearly recovered from their low in mid-June. On average, the final issue spread is currently able to narrow considerably more from the initial guidance than had been the case in June. The latest new bonds in the trading weeks of September so far also exhibit a sound performance on average. Demand still tends to be greatest for shorter maturities, which continued to perform after issuance. It is our impression that German Pfandbriefe have also been purchased a little more progressively, although since the summer break alone a new issue volume of EUR 11.375bn has already been processed by investors. Secondary market prices have not (yet) been impacted by the currently high new issue volumes, although we do not rule out the possibility of continual repricing in the covered bond segment over the longer term. However, we consider the extent of secondary market curve widening over the year to be very restrained on average, even if more significant movements could be observed for individual jurisdictions and issuers. In particular, the positive performance when compared to the unsecured segment (senior preferred or senior non-preferred) this year demonstrates the attractive status of covered bonds. For this reason, particular attention should be paid to the development of the emerging quantitative tightening discussion, where changes are also pending with regard to the ECB's purchase behaviour for covered bonds.

#### **EUR BMK: bid-to-cover ratio**



Source: Market data, Bloomberg, NORD/LB Markets Strategy & Floor Research

#### **EUR BMK: new issue premiums**





#### Acquisition merry-go-round continues: OLB acquires Degussa, DNB integrates Sbanken

Although the macroeconomic environment is currently characterised by interest rate hikes, war, inflation and the threat of recession, some banks are undeterred as they push ahead with acquisitions. Last week, for example, two announcements were made on intended takeover processes by covered bond issuers in our coverage. First, Oldenburgische Landesbank AG (OLB) is acquiring Degussa Bank and second, DNB is planning the merger of its subsidiary Sbanken. This is not the first acquisition for OLB, which was acquired by the financial investor Apollo in 2017. The bank has been on a course of expansion for five years. OLB (H1 2022; total assets: EUR 24.1bn; receivables from customers: EUR 17.7bn; deposits: EUR 14.9bn; CET1 ratio: 12.2%) is acquiring Degussa Bank – which has been for sale for quite some time now - and its 340,000 customers for a price of EUR 220m (FY 2021 total assets: EUR 6.2bn; receivables from customers: EUR 4.5bn; deposits: EUR 5.0bn, CET1 ratio 11.9%). The transaction is expected to close mid-year 2023. The strategic medium-term target for the CET 1 ratio is expected to be at least 12.25%. As at 30 June 2022, OLB had issued mortgage Pfandbriefe of EUR 1,039.7m, while Degussa Bank currently has no EUR benchmark or sub-benchmark bonds outstanding. In contrast, the DNB Bank ASA is "simply" merging its wholly owned subsidiary Sbanken ASA, transferring all its business. No merger consideration will be paid.

#### Deutsche Hypo Real Estate Economic Index shows "severe setback" in September

The Deutsche Hypo Real Estate Economic Index has been a sentiment barometer for the German property market since 2008. The index history therefore covers a period spanning numerous phases of crisis and recovery. At present, the mood barometer cannot least be used to take stock of the situation on German property markets. Following signs of moderate recovery as recently as August 2022, the highly regarded index once again suffered a "severe setback" in September. In the last reporting month, the real estate climate dropped to 74.6 points, which corresponds to a decline of 9.4%. This is primarily attributable to a deterioration in the investment climate, which logged a decline of 16.2% to now stand at 58.0 points. This development reflects declining investor interest and is the weakest figure recorded since May 2009. However, we do not wish in this context to suggest that we are facing an emerging real estate crisis with an impact on the collateral pools of covered bonds. It should be borne in mind that the market has known only one direction for over ten years and that a certain easing should counteract the impending (or, in some cases, already prevailing) extremes on the real estate market. We currently interpret this as a healthy countermovement or flattening of the trend. Nevertheless, further developments must also be closely monitored with regard to the risk assessment of covered bonds. More on this in the following paragraphs on rating agencies.



#### Rating agencies I: S&P presents Covered Bond Insights Q3 2022 ...

A few days ago, the rating experts at Standard & Poor's (S&P) presented the latest issue of their Covered Bond Insights. In our opinion, the assessments of the rating agencies are of great interest to market players, especially with regard to the stability of risk assessments. In a market environment characterised by rising consumer prices, upward interest rate trends and general uncertainty, it is unsurprising that the question of when the assessments of risk experts will change has arisen. The fact that S&P is focusing on the double burden for private households and borrowers in the current report and in this context also addresses the economic downside risks is not unexpected. The direct impact on the debt service capacity of (potential) borrowers should accordingly dampen the upswing in real estate prices in the relevant covered bond markets. Even if, in the opinion of S&P, the development should differentiate between the jurisdictions being considered, risk experts continue to assume a scenario of "soft landing". With regard to S&P's assessments on covered bond ratings, we would particularly highlight the availability of "unused notches". This ratio is on average 2.3 (+5.07% Y/Y) across all programmes rated by the agency, which certainly marks a significant buffer in the event of issuer downgrades. In relation to covered bond rating downgrades in the wake of the cover pool credit quality deteriorating, S&P also highlights the fact that more credit enhancements than the minimum requirement are available. In general, S&P still assigns stable ratings to the overwhelming majority of programmes. This also applies to issuer assessments. Overall, S&P's remarks and disclosures also reflect our view that the covered bond segment continues to be characterised by high credit quality in the current market environment and that the initially expected developments should not significantly change this assessment. Nevertheless, it should not be overlooked at this point that the conclusions are based on assumptions that may need to be adjusted over time or in the event that the crisis worsens.

#### Rating agencies II: Moody's sees challenges for home financiers in New Zealand

Analysts at Moody's have recently also been focusing on the interplay between current interest rate developments and the trend in house prices, as well as the correlation here with regard to the covered bond segment. In a recent sector report for New Zealand, the risk experts note that for private households real estate is becoming less affordable. According to the authors, this situation is likely to last for a while, which in turn represents a burden for the credit quality of residential assets in the cover pools of the programmes evaluated by Moody's. However, the fact that countermovement is anticipated for housing prices should also be regarded as a dampening effect for this unfavourable development. In particular, we agree with Moody's assessment that no excessive increase in arrears of receivables is to be expected with regard to real estate financing in the cover pools. After all, the overall credit quality is more than sound and the average loan-to-value ratios are at comparatively low levels, which should keep recovery rates high if necessary. Added to this is the basic credit quality of the issuers, who are also obliged to replace outstanding receivables in the cover pools with new cover assets if necessary.



#### Rating agencies III: Moody's identifies positive aspects in latest ECB step for banks

Moody's risk experts recently commended the ECB's interest rate hike against the backdrop of its impact on the credit quality of commercial banks in the eurozone. According to the agency, the step supports the profitability of financial institutions. However, a dampening influence on lending must be expected, which should limit the effect on earnings. In our opinion, of far greater relevance for the covered bond market is whether there will be further distortions with regard to the issuing behaviour of banks.

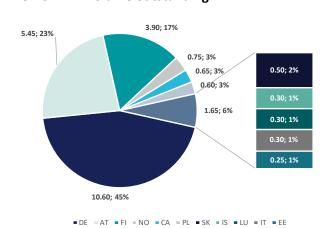
## EUR sub-benchmark segment is growing: issuers from Finland and Iceland extend our coverage under the NORD/LB Issuer Guide Covered Bonds

In recent trading days, two new issuers have focused their attention on the covered bond sub-market for EUR sub-benchmarks. On 12 September, Islandsbanki (IS) placed its inaugural public international transaction. The covered bond with a volume of EUR 300m (ISLBAN 3 09/20/27; 5y; S&P rating: A) was placed at ms +70bp, on a par with the guidance. A day later — on 13 September — a Finnish issuer made its inaugural appearance. POP Mortgage Bank placed a covered bond of EUR 250m on the market (POPBGR 2 5/8 09/22/25; 3y). After initial guidance in the region of ms +30bp, the reoffer spread narrowed 4bp during the marketing phase to ms +26bp. Currently, the issue volume in the EUR sub-benchmark segment this year amounts to EUR 6.65bn, which already significantly exceeds the values seen over the past five years and underlines the appeal of this segment, especially for smaller issuers. Growth in the EUR sub-benchmark segment is also taken into account in our coverage. Both issuers expand the circle of institutions and cover pools included in the annual NORD/LB Issuer Guide Covered Bonds.

#### **EUR SBMK: issues (EUR bn)**



**EUR SBMK: Volume outstanding** 



Source: Market data, Bloomberg, NORD/LB Markets Strategy  $\&\ Floor\ Research$ 



#### vdp: minimum standards for green Pfandbriefe now include public Pfandbriefe

In the past, we have repeatedly focused on the green Pfandbrief segment as part of our weekly publication (cf. NORD/LB Covered Bond & SSA View dated 16 February 2022, among others). In a circular dated 9 September, the Association of German Pfandbrief Banks (vdp) announced that the existing minimum standards for use of the wordmark "Green Pfandbrief" have now been amended to include the requirements for public green Pfandbriefe. When placing public Pfandbrief deals, Pfandbrief banks will in future therefore have the option of using the wordmark "Green Pfandbrief" (Grüner Pfandbrief) in addition to the established name of public Pfandbrief. A licence agreement with vdp is a prerequisite. This expansion of minimum standards is also based on the ICMA Green Bond Principles, contains transparency requirements and requires impact reporting and an external review. Eligible assets include local authority and public-sector financing operations that serve an environmentally sustainable goal. These assets can fall under categories such as: renewable energy; energy efficiency; pollution prevention and control; ecologically sustainable management of living natural resources and land use; conservation of terrestrial and marine biodiversity; clean transportation/mobility; sustainable (waste) water management; adaptation to climate change; environmentally efficient products and/or products, product technologies and processes suitable for the circular economy. The minimum standards can be found on the vdp website (Minimum standards for use of the wordmark "green public Pfandbrief"). Since the vdp sustainability frameworks have already been published for green mortgage Pfandbriefe and for social Pfandbriefe, this widening of minimum standards to include public Pfandbriefe is in our view a logical further development of the sustainable Pfandbrief segment. The only public Pfandbrief in a EUR benchmark format issued with a green background so far came from Bayerische Landesbank, which approached investors with this transaction in June 2022.



# Market overview SSA/Public Issuers

Authors: Dr Norman Rudschuck, CIIA // Jan-Phillipp Hensing

#### Kick-off for the first German joint promotional bank bond (ticker: LFIESG)

"Sustainability does not end at state borders" is the motto under which the German regional promotional banks IFB Hamburg (ticker: IFBHH), ISB Rheinland-Pfalz (ticker: ISBRLP) and ILB Brandenburg (ticker: ILBB) plan to issue a joint social bond. The bond will be for EUR 500m (WNG) and is to be divided as follows: ISBRLP and IFBHH will each be allocated EUR 175m and ILBB will be allocated EUR 150m. The breakdown is not immaterial, as each issuer will be liable in line with its quota. As far as a rating is concerned, Fitch is expected to award the joint bond its top rating AAA. This also corresponds to the individual ratings of the banks in question. As state promotional banks, all three issuers operate in the form of an Anstalt des öffentlichen Rechts (public law institution) and are subject to the respective Förderbankengesetz (promotional bank act) of their Bundesland. They therefore benefit from an Anstaltslast (institutional liability) and Gewährträgerhaftung (guarantor liability). Insolvency is meanwhile precluded by law. The promotional banks in question believe that the issue of a joint bond will bring various benefits: investors will benefit from improved bond liquidity resulting from its benchmark size. Investments will also be more widely diversified. From the issuers' perspective, they will benefit firstly from the learning effect of the promotional banks working together, while secondly, the placement of a joint bond will generate greater interest and consequently more opportunities to present the positive impact of the regional promotional banks' work. The issue proceeds will be used to finance the construction of social housing and the creation of affordable housing. The three issuers' respective frameworks have been examined by imug Rating and rated in a joint second party opinion. The bond is consistent with the ICMA Social Bond Principles from 2021. In particular, people in poverty or at risk thereof are expected to benefit from the proceeds. This also includes the elderly, people with disabilities, students and large families. The "construction of social housing", which is defined by the respective Wohnraumförderungsgesetze (affordable housing support acts) of the Laender, and support for new building and modernisation of affordable housing will be financed through low-interest loans and grants. Of the UN's 17 Sustainable Development Goals (SDG), SDG 1 (no poverty), SDG 10 (reduced inequalities) and SDG 11 (sustainable cities and communities) are addressed. A variety of measures ensure this is the case, such as defined income limits, or evidence of the entitlement to live in subsidised housing. Defined rent controls or occupancy restrictions for the housing created with these funds are guaranteed. Defined site conditions also apply. Double use of the funds is precluded in the frameworks. By and large, we welcome this step taken by the regional promotional banks to issue a joint bond. The German Laender (ticker: LANDER) have already done so and have established themselves as a fixture on the capital market – please refer to our focus article on this subject included later on in this present edition of our weekly publication.



# KfW: German cabinet approves a draft law to cover KfW's earmarked refinancing requirement via a credit authorisation

In response to the Russian war of aggression in Ukraine and the resulting repercussions on energy markets, KfW is providing financial resources for energy companies, whose operating basis is suffering as a consequence of volatile energy and commodity prices, within the framework of Zuweisungsgeschäfte (allocations) from the German government. KfW reports that its commitments at the end of August had already come to EUR 40.4bn. To date, KfW has covered its resulting funding requirement from its activities on the capital and money markets. In view of current developments on energy and commodity markets, further demand for liquidity support from companies in the energy sector must be expected in the coming months, according to the promotional bank. On 14 September, the German cabinet approved a draft law under which the Economic Stabilisation Fund (Wirtschaftsstabilisierungsfonds – WSF) is to be authorised to cover KfW's funding requirement resulting from its allocations to energy companies with the funds not used from the credit authorisation imposed in March 2020 in response to the coronavirus pandemic. However, the final decision on the legislation is still subject to approval in parliamentary proceedings. Through the draft law, the German government can also grant KfW loans to refinance KfW's liquidity support to energy sector companies via the WSF. At present, around one third of the original amount of EUR 100bn was used to combat the consequences of the coronavirus pandemic. The WSF is managed by the Germany government's Finance Agency, which is also funded from the German government's activities on the money and capital markets operating through the Finance Agency. KfW also states that the option of utilising the WSF to fund its liquidity support for energy sector companies will have no impact on the planned funding target of EUR 90bn.

#### KfW-ifo SME barometer: business climate deteriorates for the third time in succession

The SME business climate has deteriorated for the third time in succession in light of a mixture of exploding energy costs, dwindling purchasing power and growing uncertainty regarding the supply of gas due to the ongoing war in Ukraine (-1.4 points to -16.4 balance points), according to the results of the KfW-ifo SME barometer. The assessments of the business situation fell by 0.9 points to 6.8 balance points and business expectations are at the second lowest level since the time series began in January 2005, having fallen by 1.9 points to -36.2 balance points. Sentiment is worse overall than the long-term average in all main economic sectors. However, there were differences in the level of the business climate and its change compared with the previous month. The construction trade is still faring best: having fallen sharply in July, it is the only sector that is currently recovering (+1.6 points to -8.7 balance points). Second place in the ranking is taken by the services sector, where, having trended up — due to the removal of the coronavirus restrictions — sentiment is now falling (-2.2 points to -11.7 balance points). Sentiment is currently worst in the two trade sectors (wholesale and retail), where the sentiment has collapsed by -5.6 points to -26.3 balance points and -2.8 points to -31.3 balance points respectively.



#### **Primary market**

There has been some activity on the primary market since our last issue: we had already announced the deal from Wallonia (ticker: WALLOO) and it was completed shortly afterwards with EUR 1.0bn changing hands for a maturity in excess of 15 years at OLO +39bp. This corresponded to around ms +45bp at the relevant time. It was priced at one basis point tighter than the guidance figure and the order book amounted to EUR 1.39bn. The African Development Bank (ticker: AFDB) opted for a seven-year social bond. With a volume of EUR 1.25bn and pricing of ms -3bp (guidance: ms -2bp area), the order book amounted to EUR 2.3bn. Italy's Cassa Depositi e Prestiti (ticker: CDEP) approached the primary market: a sustainability bond with a five-year maturity and a volume of EUR 750m was successfully placed on the market at BTPS +45bp (guidance: BTPS +50bp area), which corresponded to around ms +120bp. The European Union (ticker: EU) issued a dual tranche, raising a further EUR 12bn on the capital market under the NGEU programme. Firstly, through a five-year bond in the amount of EUR 7.0bn at ms -28bp (guidance: ms -26bp area) and secondly through a bond with a 30-year maturity in the amount of EUR 5bn at ms +45bp (guidance: ms +47bp area). As usual, the order books were more than lavishly filled, the bid-to-cover ratios amounted to 8.6x and 10.9x, respectively. This was followed by a tap deal from the French Agence Française de Développement in the amount of EUR 400m for its AGFRNC 1.125% 03/02/37 at OAT +36bp. The EIB - which is also its ticker - provided additional impetus in the area of sustainability bonds: its climate awareness bond with a seven-year maturity and a volume of EUR 4.0bn came in at ms -17bp (guidance: ms -15bp area; order book: 33bn). A German State also came to the market during this period: the State of Schleswig-Holstein (ticker: SCHHOL) issued a tenyear bond worth EUR 750m at ms -13bp. The order book amounted to EUR 1.9bn and tightening of one basis point compared with guidance proved to be possible. The European Stability Mechanism (ticker: ESM) sent RfPs in advance of a deal that was subsequently revealed this week: the ESM 1% 09/23/25 was increased by EUR 2.0bn at ms -33bp (guidance: ms -30bp area; order book: EUR 26bn). KfW also ventured onto the primary market with a tap: KFW 1.125% 09/15/32 was tapped by EUR 1.0bn at ms -21bp (guidance: ms -19bp area; order book: EUR 4.5bn). Naturally, the French issuer CADES – which is also its ticker – was also involved with a social bond: a total of EUR 5.0bn changed hands at OAT +35bp (equivalent to around ms +3bp). Now we come to a bond, which admittedly is not in benchmark format, but is nevertheless worth mentioning: Ville de Paris issued a sustainability bond with a 20-year maturity and a volume of EUR 300m at OAT +36bp. Mandates were also issued: we have already discussed the joint bond by German promotional banks above, while the French agencies Action Logement Services (ticker: ALSFR) and Caisse Centrale du Crédit Immobilier de France (ticker: CCCI) will be approaching investors in the near future as well.

Issuer	Country	Timing	ISIN	Maturity	Size	Spread	Rating	ESG
CADES	FR	19.09.	FR001400CVE3	10.2y	5.00bn	ms +3bp	- / Aa2 / AA	Χ
SCHHOL	DE	14.09.	DE000SHFM857	10.0y	0.75bn	ms -13bp	AAA / - / -	-
EIB	SNAT	13.09.	XS2535352962	7.5y	4.00bn	ms -17bp	AAA / Aaa / AAA	Χ
EU	SNAT	12.09.	EU000A3K4DT4	30.0y	5.00bn	ms +45bp	AAA / Aaa / AA+	-
EU	SNAT	12.09.	EU000A3K4DS6	5.0y	7.00bn	ms -28bp	AAA / Aaa / AA+	-
CDEP	Other	12.09.	IT0005508954	5.0y	0.75bn	ms +120bp	BBB / - / BBB	Χ
AFDB	SNAT	06.09.	XS2532472235	7.0y	1.25bn	ms -3bp	AAA / Aaa / AAA	Χ
WALLOO	BE	06.09.	BE0002877588	15.3y	1.00bn	ms +45bp	-/A3/-	-

Source: Bloomberg, NORD/LB Markets Strategy & Floor Research (Rating: Fitch / Moody's / S&P)



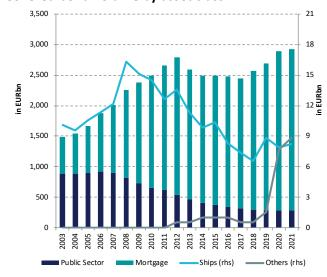
# Covered Bonds ECBC publishes annual statistics for 2021

Author: Dr Frederik Kunze

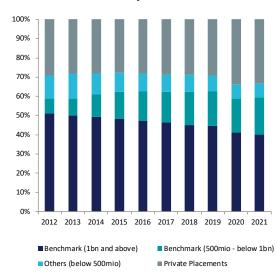
#### Outstanding covered bond volume totals EUR 2,939.6bn

The European Covered Bond Council (ECBC) recently presented its <u>annual statistics for the global covered bond market</u>. The reporting date for the database, which comprises a total of 454 programmes from 334 issuers in 35 countries in its latest edition, is 31 December 2021. The ECBC's annual statistics, which comprise a unique database in terms of coverage of the global market for covered bonds, shows that the outstanding volume has increased, having risen by EUR 31bn (+1.1% Y/Y). At EUR 2,939.6bn, the covered bond market has therefore reached its highest level since the database was first compiled in 2003. However, growth in new issues was slightly less dynamic in 2021, at EUR 514.6bn, than in 2020 when new issues totalled EUR 612.5bn. As in previous years, we now intend to look at the figures published by the ECBC this year in greater detail in our weekly publication.

#### Covered bond volume by asset class



#### Covered bond volume by issue size



Source: ECBC, NORD/LB Markets Strategy & Floor Research

#### Increase largely sustained by the "mortgage" category

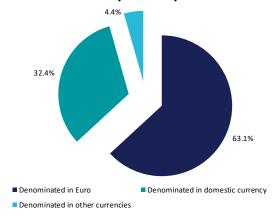
The outstanding volume for all four sub-categories increased in 2021. Not surprisingly, the largest increase, in terms of amount, was attributable to "mortgages" (EUR +28.6bn; +1.1%). The "public sector" grew by EUR 662m (+0.2%), while "ships" rose by EUR 306m (+3.9%) and "others" by EUR 1.1bn (+14.6%). Momentum in the latter category was again largely sustained by the covered bond asset class "export finance" in Spain in 2021. The "mortgage" category now accounts for EUR 2,636.6bn in the current statistics, making it by far the largest asset class in the international covered bond market with a share of the total volume of 89.7%.



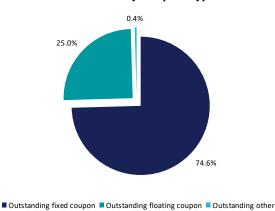
#### The end of the coronavirus-induced boom in retained covered bonds?

With regard to the placement type, details of which have also been published since 2012, some notable changes also took place in 2021 compared with the previous year. This is not surprising in and of itself, since measures implemented by central banks - especially the ECB and the Bank of Canada – have resulted in a boom in retained covered bonds, which are reported in the "private placements" category. The ending of or gradual discontinuation of the use of rather unconventional monetary policy instruments will also end the additional incentives for "retained covered bonds". This first becomes clear when looking at the Canadian market. Here, the "private placements" category recorded a massive fall of 54.7% from EUR 72.8bn to EUR 33.0bn. Public placements increased by EUR 10.0bn. In our view, the boom also seen in Canadian issues in the EUR benchmark segment this year is quite clearly associated with the issuance potential triggered by releasing retained covered bonds in conjunction with a sustained need for funding. Our expectation is that effects of this kind are likely to materialise increasingly for commercial banks in the eurozone in 2023 and will therefore only be reflected in subsequent data produced by the ECBC. In the current database, the proportion of publicly placed benchmark bonds in the outstanding volume has increased to 59.5% (previous year: 58.7%). In total, the proportion of publicly placed covered bonds was 66.6% (previous year: 66.2%). The private placements category now accounts for 33.4% (previous year: 33.8%).

#### Covered bond volume by currency



#### **Covered bond volume by coupon type**



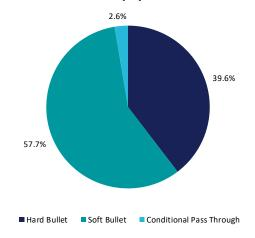
Source: ECBC, NORD/LB Markets Strategy & Floor Research

#### Issues with a fixed coupon account for the largest share and EUR issues dominate

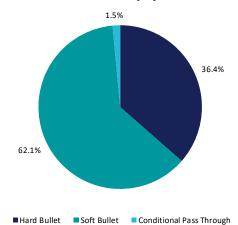
The breakdown of outstanding volume by coupon type is basically stable, meaning that there have been no drastic changes. At 74.6% (2020: 75.6%), covered bonds with a fixed coupon accordingly still comprise the largest category. Among the newly issued bonds, the proportion of fixed coupons was 69.8% (previous year: 62.0%). With regard to the currency breakdown, the proportion of EUR-denominated covered bonds also predominates, at 63.1% of total market volume, in 2021 (previous year: 63.3%). Among the newly placed bonds, the EUR share comes in at 49.6%. The proportion of "domestic currency" outside the eurozone is also comparatively high, at 46.0%. Once again, the largest covered bond market, Denmark, is significant here. In 2021, it accounted for the equivalent of EUR 116.6bn of the EUR 218.7bn worth of covered bonds placed in a domestic currency.



#### Covered bond volume – repayment structure



#### New covered bond issues – repayment structure

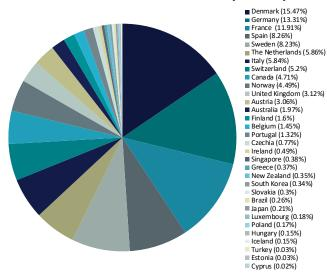


Source: ECBC, NORD/LB Markets Strategy & Floor Research

#### Repayment structures: soft bullets account for the largest share of issues in 2021

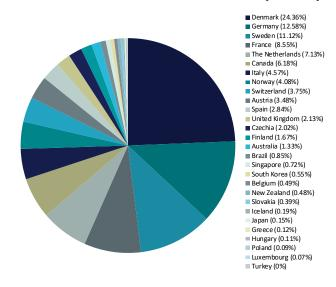
Once again, the current ECBC data point to a growing preponderance of soft bullet structures. It is therefore clear that, at 39.6% (2020: 53.5%), hard bullet structures no longer account for the largest share of the volume of outstanding bonds. Adjustments in the context of the EU's harmonisation of the covered bond market must be taken into account here as a one-time effect. For instance, all German Pfandbriefe (amounting to EUR 391.4bn in 2021) were converted into the soft bullet category in 2021. Not surprisingly, soft bullets also account for the largest proportion, at 62.1%, of newly issued bonds in 2021. Looking forward, we also expect the dominance of soft bullet covered bonds to increase. In addition to switching from hard to soft bullet, issuers (in the Netherlands, for example) are also shifting their focus from CPT issues to soft bullets.

#### Covered bond volume - distribution by country



#### Source: ECBC, NORD/LB Markets Strategy & Floor Research

#### New covered bond issues – distribution by country

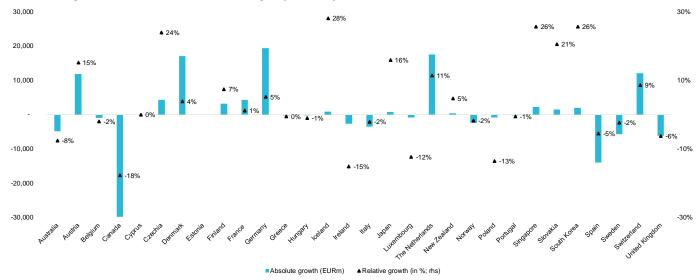




#### Danish issuers rank top in terms of outstanding volume and new issues

Denmark again accounts for the largest outstanding volume at the end of 2021 (EUR 454.7bn). Its share has even increased slightly from 15.0% to 15.5%. Germany's share stands at 13.3% (EUR 391.4bn) and has therefore also increased slightly (previously: 12.8%). As in previous years, France follows in third place (EUR 350.1bn or 11.9% (unchanged)). With regard to new issues in 2021, Denmark again takes the top spot. Its issuance volume was EUR 125.4bn, accounting for 24.4%. Germany follows in second place with EUR 64.7bn or 12.6%. Third place goes to Sweden (EUR 57.2bn or 11.1%), which is a noteworthy development. The country's issuance volume is attributable, in particular, to placements in domestic currency (equivalent of EUR 45.1bn). In terms of outstanding volume, Sweden accounts for a share of 8.2% (5th place).

#### Outstanding covered bond volume - changes year on year



Source: ECBC, NORD/LB Markets Strategy & Floor Research

# Changes in outstanding volume: marked increases, for example, in Germany, Denmark and the Netherlands in addition to familiar one-time effects in Canada

Considered on a country-by-country basis, there have definitely been tangible changes in the total amount of outstanding covered bonds. In nominal terms, Germany recorded the greatest increase – of EUR 19.4bn or 5.2%. The Danish market, which is dominated by the domestic currency, also grew considerably (EUR +17.1bn or +3.9%). The same is true of Switzerland, which reported growth of EUR 12.2bn (+8.7%). Switzerland is also a special case in that the local currency dominates and in the fact that the market for statutory covered bonds is also provided for solely by the two authorised institutions "Pfandbriefzentrale der schweizerischen Kantonalbanken AG" and "Pfandbriefbank schweizerischer Hypothekarinstitute AG". The issuance volume in 2021 (EUR 19.3bn) was largely supplied by these "statutory issuers" (EUR 18.0bn). The Netherlands (EUR +17.7bn) and Austria (EUR +11.9bn) also ranked among the growth markets in 2021. The decline in Canada is attributable to the one-time effects discussed previously and, at EUR -29.8bn (-17.7%), is very sharp.



#### ECBC focuses on data related to sustainable issuers

As is frequently the case when developing new elements of a database, a certain amount of time is required for the information that has been compiled to become reliable and meaningful. Here, the ECBC's 2021 annual statistics make a meaningful contribution as far as the details on "sustainable covered bonds" are concerned. For 2021, a figure of EUR 53.4bn (previous year: EUR 32.6bn) is reported for the amount of these bonds outstanding, which represents a share of 1.8% of the total volume (previous year: 1.1%). With respect to newly placed bonds, the proportion of ESG covered bonds can be estimated at 3.9% (2020: 2.0%) on the basis of the ECBC data. This equates to a volume of EUR 19.9bn. Of the 334 covered bond issuers included in the ECBC's statistics at present, 54 institutions are currently classified as "sustainable issuers". This means that the figure has increased by 17 issuers compared with the previous year.

#### Conclusion

We have again seized the opportunity in this turbulent year for covered bonds to draw conclusions on structural changes in the covered bond market with the help of the ECBC's annual statistics. For several years now, the evaluation of the annual database has also already helped us to regularly evaluate observations from the course of the previous year. This year, we have again focused on the special factors linked to monetary policy and the associated structural changes by type of issue. In contrast, the substantial proportion of Danish covered bonds remains virtually unchanged. These are still dominated by the domestic currency. For the 2022 reporting year, we again expect a stronger upward movement in public sector issues from Canada in our forecast. For the German Pfandbrief market and some other eurozone countries, we also expect a switch from retained issues to public placements – at least provided that the ECB does not intervene in the market again over the course of the remaining fourth quarter.



## SSA/Public Issuers

## Update: Gemeinschaft deutscher Laender (Ticker: LANDER)

Authors: Dr Norman Rudschuck, CIIA // Jan-Phillipp Hensing

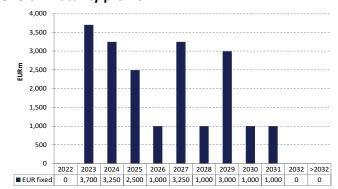
#### Introduction

An idiosyncrasy of the bond market in general, and one specific to the German subsovereign market, is the Gemeinschaft deutscher Laender issuance vehicle. Within this framework, several Laender issue joint bonds (known as "Laender jumbos;"; volumes starting from EUR 1bn), whereby each Bundesland is liable for its own share. As a result, joint and several liability structures do not exist for such deals. The first time that several Bundeslaender grouped together to issue such a joint bond was in 1996. Since then, the Gemeinschaft deutscher Laender has become an established issuer on the bond market, with several Bundeslaender placing joint bonds on a semi-regular basis (at most twice per year). The large-volume Laender jumbos enable these Bundeslaender, which – prior to the pandemic – otherwise had or continue to have comparatively low refinancing requirements, to generate economies of scale that are reflected in lower interest expenses.

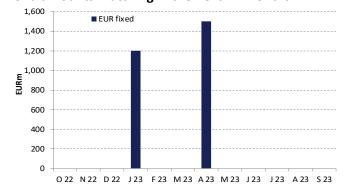
#### Participants, structure and rating

An unchanged total of eight Laender has participated in the bond issuances currently in circulation. While Saxony-Anhalt, Hesse and North Rhine-Westphalia (NRW) ceased to use Laender jumbos as a funding instrument after the first issuance in 1996, with Berlin subsequently opting not to participate in the joint issuing body since 2002, the following Bundeslaender have at times made use of Laender jumbos as key funding instruments (prior to the coronavirus pandemic): Brandenburg, Bremen, Hamburg, Mecklenburg-Western Pomerania, Rhineland-Palatinate, Saarland, Schleswig-Holstein and Thuringia. In fact, these Laender have raised substantial amounts of their funding volume via bonds from the joint issuing body currently in circulation. As a result of the particular structure of the Gemeinschaft deutscher Laender, there is no issuer rating. Instead, the rating agency Fitch rates each individual issuance in order to take account of the differing participation structures. However, this does not lead to any differences: since series No. 11, Fitch has awarded a rating of AAA to all Laender jumbos. As justification for the rating, Fitch cites the system comprising the principle of federal loyalty and the reorganised system of federal financial equalisation payments (VAT distribution calculated on a per capita basis in full), in which it generally sees an exceptionally low default risk (AAA).





#### Bond amounts maturing in the next 12 months



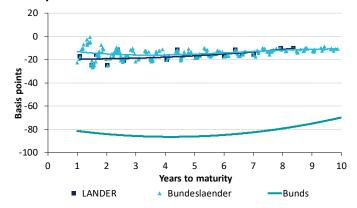
Source: Bloomberg, NORD/LB Markets Strategy & Floor Research



#### **Outstanding volumes**

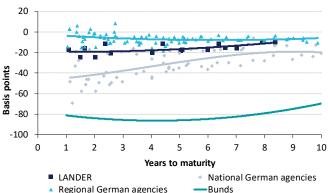
In total, the Gemeinschaft deutscher Laender issuance vehicle (ticker: LANDER) accounts for an outstanding volume of EUR 19.7bn split across 18 bonds, making it an important player within the German Bundeslaender bond market. The outstanding volume is EURdenominated in full and features a fixed coupon. Other instruments such as Schuldscheindarlehen (SSD) are not jointly issued. Having issued a Laender jumbo in the form of a floating rate note (FRN; floater) in 2008, the Gemeinschaft has subsequently refrained from using this instrument for joint refinancing. Here, too, the coupon has long since been in the region of between 0.0% and 0.01%. The first year in which a zero preceded the decimal point was 2015. There have now been 62 separate bond deals issued by the Gemeinschaft deutscher Laender. At present, the longest outstanding bond is set to fall due in February 2031 (No. 60), while the largest bonds (No. 47 and No. 50) comprise a volume of EUR 1.5bn. In 2022, there are no further bonds set to fall due under this ticker (LANDER). Looking at the calendar and based on both historical context and our gut feeling, you would have to think that a new bond deal could be issued in the not-too-distant future. However, with the Laender currently examining their finances with a fine-tooth comb, it is likely that credit authorisations will not be exhausted. As a result, funding activities may well be thin on the ground until the end of the year. In this context, there would appear, at best, to be a 50:50 chance of the LANDER ticker appearing on screens again before 2023.

#### ASW spreads vs. individual Bundeslaender & Bunds

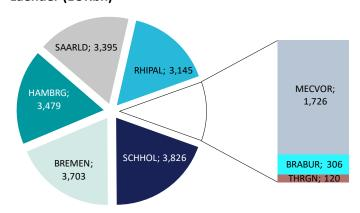


Source: Bloomberg, NORD/LB Markets Strategy & Floor Research

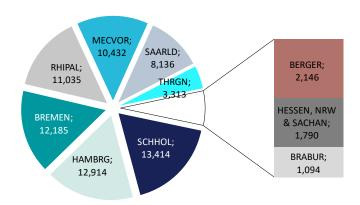
#### ASW spreads vs. German promotional banks & Bunds



# Share of current outstanding volume attributable to the Laender (EURbn)



# Cumulative share of total volume issued since 1996 (EURbn)





#### Strengths

- + Includes smaller issuers
- + More liquid bond volumes

#### Weaknesses

- Participants are primarily Bundeslaender with budgetary problems, high-level dependency on the federal financial equalisation system and/or belowaverage economic output
- Complex structure
- Each participant is liable for its own share

#### Conclusion

After the sole BULABO bond matured on 15 July 2020, the Gemeinschaft deutscher Laender issuance vehicle represents the most complex remaining construct on the German sub-sovereign market. With an outstanding volume of EUR 19.7bn split across 18 bonds, the LANDER ticker ranks among the most liquid addresses on the market. Deals designated as "Laender jumbos" are not issued on the basis of joint and several liability, which is why this method requires some explanation. However, this does not lead to any differences: Fitch has awarded a rating of AAA to all Laender jumbos. As justification for the rating, Fitch cites the system comprising the principle of federal loyalty and the reorganised system of federal financial equalisation payments, in which the rating agency generally sees an exceptionally low default risk (AAA). Looking at the calendar and based on both historical context and our gut feeling, we believe that a new bond deal could be issued in the not-too-distant future. However, increasing tax revenues, which look set to rise further due to inflationary pressures, could impede this up to the end of this year.

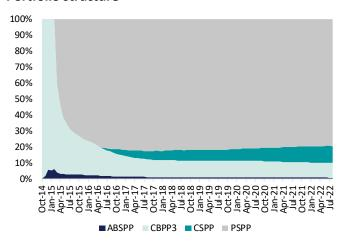


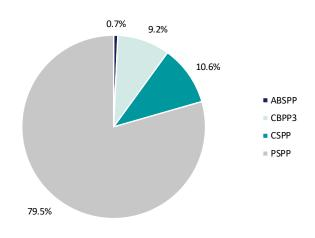
### ECB tracker

#### **Asset Purchase Programme (APP)**

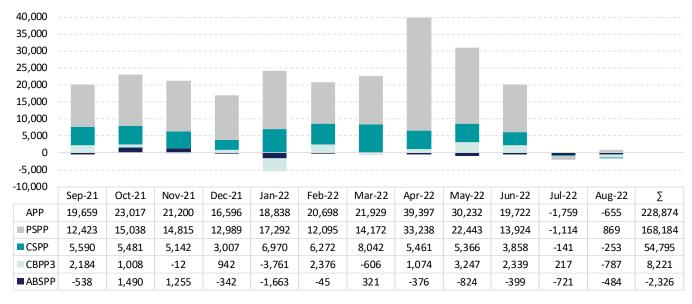
	ABSPP	СВРР3	CSPP	PSPP	APP
Jul-22	24,616	302,427	344,811	2,591,531	3,263,385
Aug-22	24,132	301,640	344,558	2,592,400	3,262,730
Δ	-484	-787	-253	+869	-655

#### Portfolio structure





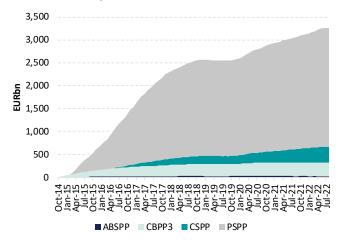
#### Monthly net purchases (in EURm)



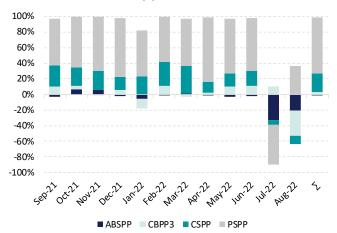
Source: ECB, NORD/LB Markets Strategy & Floor Research



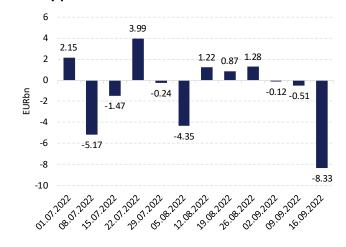
#### Portfolio development



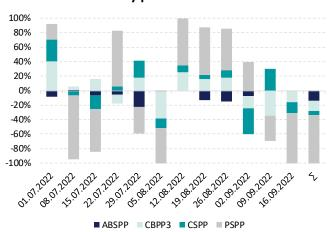
#### Distribution of monthly purchases



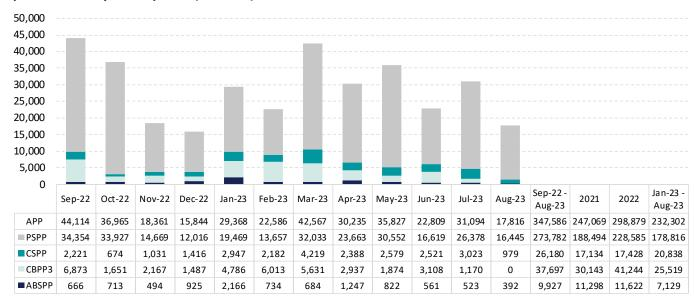
#### Weekly purchases



#### Distribution of weekly purchases



#### **Expected monthly redemptions (in EURm)**

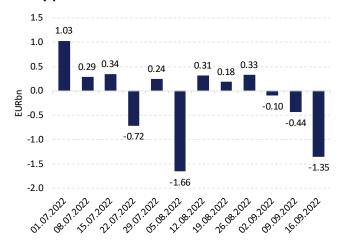


Source: ECB, Bloomberg, NORD/LB Markets Strategy & Floor Research

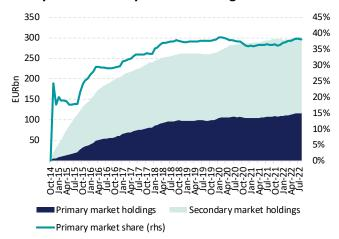


#### **Covered Bond Purchase Programme 3 (CBPP3)**

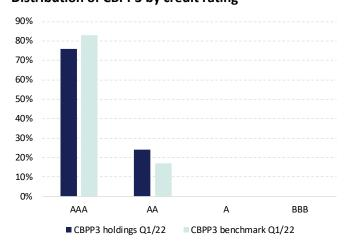
#### Weekly purchases



#### Primary and secondary market holdings

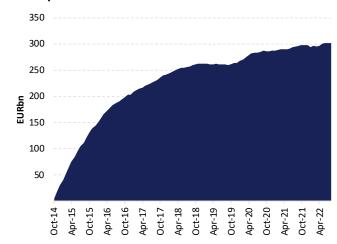


#### Distribution of CBPP3 by credit rating



Source: ECB, Bloomberg, NORD/LB Markets Strategy & Floor Research

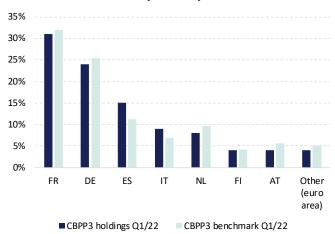
#### **Development of CBPP3 volume**



#### Change of primary and secondary market holdings



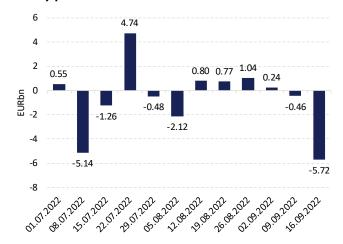
#### Distribution of CBPP3 by country of risk



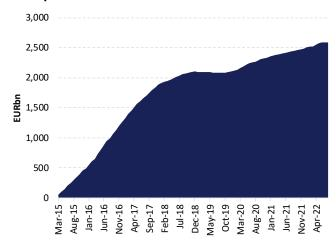


#### **Public Sector Purchase Programme (PSPP)**

#### Weekly purchases



#### **Development of PSPP volume**



#### Overall distribution of PSPP buying at month-end

Jurisdiction	Adjusted distribution key <sup>1</sup>	Holdings (EURm)	Expected holdings (EURm) <sup>2</sup>	Difference (EURm)	Current WAM of portfolio <sup>3</sup> (in years)	WAM of eligible universe <sup>4</sup> (in years)	Difference (in years)
AT	2.7%	78,139	74,117	4,022	7.2	8.4	-1.2
BE	3.4%	95,598	92,256	3,342	7.2	10.3	-3.1
CY	0.2%	4,328	5,449	-1,121	8.8	9.2	-0.4
DE	24.3%	664,195	667,541	-3,346	6.6	8.0	-1.4
EE	0.3%	444	7,133	-6,689	7.8	7.8	0.0
ES	11.0%	316,826	301,962	14,864	7.8	8.2	-0.5
FI	1.7%	44,340	46,514	-2,174	8.0	9.4	-1.5
FR	18.8%	531,745	517,196	14,549	6.8	8.8	-2.0
GR	0.0%	0	0	0	0.0	0.0	0.0
IE	1.6%	42,964	42,881	83	8.2	8.6	-0.4
IT	15.7%	447,491	430,193	17,298	7.1	10.5	-3.4
LT	0.5%	5,967	14,656	-8,689	10.3	7.9	2.4
LU	0.3%	3,864	8,341	-4,477	5.7	10.3	-4.6
LV	0.4%	3,812	9,867	-6,055	9.1	7.8	1.2
MT	0.1%	1,411	2,656	-1,245	11.3	9.1	2.2
NL	5.4%	129,560	148,401	-18,841	7.8	9.7	-1.9
PT	2.2%	55,468	59,268	-3,800	7.3	9.7	-2.4
SI	0.4%	10,944	12,193	-1,249	9.5	7.6	1.9
SK	1.1%	18,332	29,000	-10,668	7.9	9.6	-1.7
SNAT	10.0%	288,595	274,403	14,192	7.9	8.5	-0.6
Total / Avg.	100.0%	2,744,026	2,744,026	0	7.2	8.5	-1.3

 $<sup>^{\</sup>mathrm{1}}$  Based on the ECB capital key, adjusted to include supras and the disqualification of Greece

<sup>&</sup>lt;sup>2</sup> Based on the adjusted distribution key

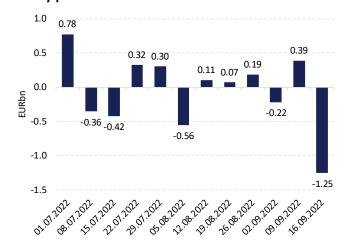
<sup>&</sup>lt;sup>3</sup> Weighted average time to maturity of PSPP portfolio holdings

 $<sup>^4</sup>$  Weighted average time to maturity of the bonds eligible for purchasing under the PSPP Source: ECB, NORD/LB Markets Strategy & Floor Research

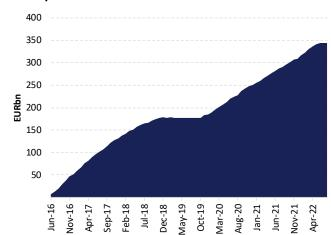


#### **Corporate Sector Purchase Programme (CSPP)**

#### Weekly purchases

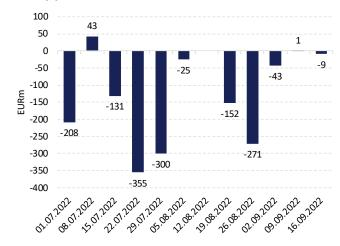


#### **Development of CSPP volume**



#### **Asset-Backed Securities Purchase Programme (ABSPP)**

#### Weekly purchases



Source: ECB, Bloomberg, NORD/LB Markets Strategy & Floor Research

#### **Development of ABSPP volume**



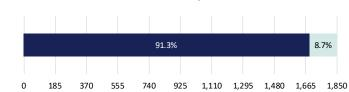


#### Pandemic Emergency Purchase Programme (PEPP)

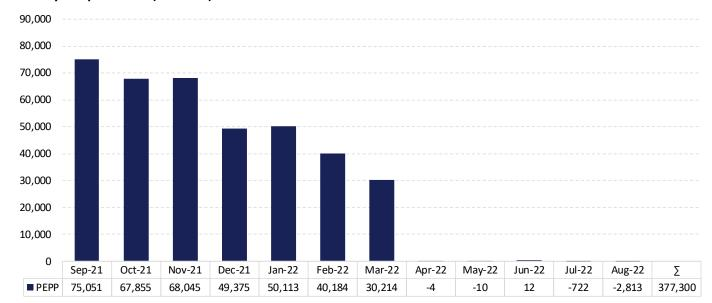
#### Holdings (in EURm)

#### Invested share of PEPP envelope (in EURbn)

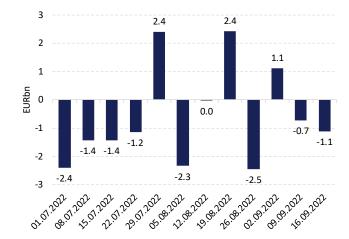
	PEPP
Jul-22	1,717,352
Aug-22	1,714,539
Δ (net purchases)	-2,813



#### Monthly net purchases (in EURm)

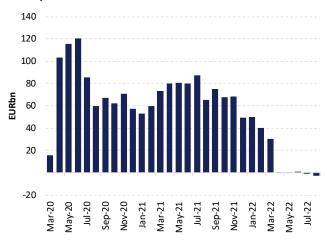


#### Weekly purchases



Source: ECB, Bloomberg, NORD/LB Markets Strategy & Floor Research

#### **Development of PEPP volume**

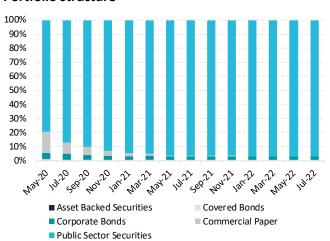


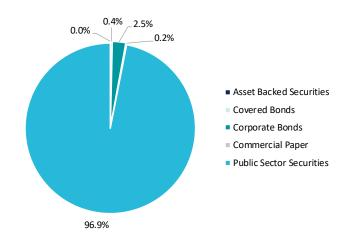


#### Holdings under the PEPP (in EURm)

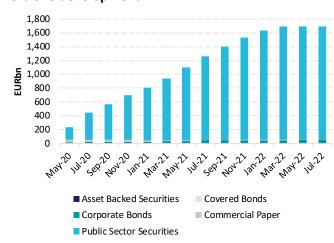
	Asset-backed Securities	Covered Bonds	Corporate Bonds	Commercial Paper	Public Sector Securities	PEPP
May-22	0	6,067	41,825	4,352	1,644,230	1,696,474
Jul-22	0	6,062	42,814	3,322	1,639,774	1,691,971
Δ (net purchases)	0	0	+1.025	-1.029	-705	-709

#### Portfolio structure

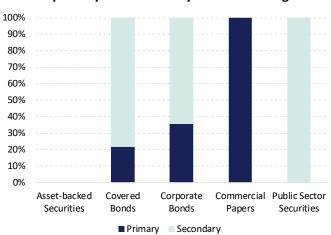




#### Portfolio development



#### Share of primary and secondary market holdings



#### Breakdown of private sector securities under the PEPP

Jul-22 Holdings in EURm	Asset-back	ked securities Covered		vered bonds Corporate bonds		ite bonds	Commercial paper	
Jui-22	Primary	Secondary	Primary	Secondary	Primary		Secondary	
Holdings in EURm	0	0	1,298	4,764	15,262	27,552	3,322	0
Share	0.0%	0.0%	21.4%	78.6%	35.7%	64.4%	100.0%	0.0%

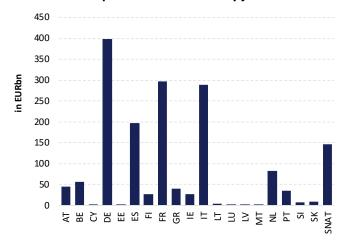
Source: ECB, Bloomberg, NORD/LB Markets Strategy & Floor Research



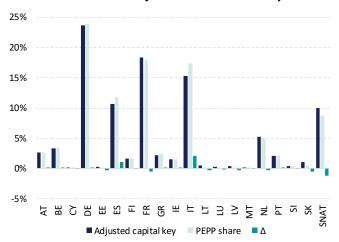
#### Breakdown of public sector securities under the PEPP

Jurisdiction	Holdings (in EURm)	Adj. distribution key <sup>1</sup>	PEPP share	Deviations from the adj. distribution key <sup>2</sup>	Current WAM <sup>3</sup> (in years)	WAM of eligible universe <sup>4</sup> (in years)	Difference (in years)
AT	44,424	2.6%	2.7%	0.0%	7.7	7.3	0.3
BE	57,057	3.3%	3.4%	0.1%	6.4	9.6	-3.2
CY	2,464	0.2%	0.1%	0.0%	8.9	8.2	0.7
DE	398,212	23.7%	23.9%	0.2%	6.6	7.0	-0.3
EE	256	0.3%	0.0%	-0.2%	7.9	6.5	1.4
ES	196,377	10.7%	11.8%	1.1%	7.5	7.4	0.1
FI	27,454	1.7%	1.6%	0.0%	7.1	8.2	-1.2
FR	297,766	18.4%	17.9%	-0.5%	8.0	7.8	0.2
GR	39,765	2.2%	2.4%	0.2%	8.4	9.4	-1.0
IE	26,004	1.5%	1.6%	0.0%	8.8	9.7	-0.8
IT	289,065	15.3%	17.4%	2.1%	7.1	7.0	0.1
LT	3,235	0.5%	0.2%	-0.3%	9.9	9.6	0.4
LU	1,865	0.3%	0.1%	-0.2%	6.2	7.0	-0.8
LV	1,890	0.4%	0.1%	-0.2%	8.4	8.3	0.1
MT	603	0.1%	0.0%	-0.1%	10.9	9.0	2.0
NL	82,741	5.3%	5.0%	-0.3%	7.9	8.7	-0.7
PT	35,315	2.1%	2.1%	0.0%	6.6	7.0	-0.4
SI	6,542	0.4%	0.4%	0.0%	9.0	9.2	-0.2
SK	7,966	1.0%	0.5%	-0.6%	8.6	8.1	0.5
SNAT	145,953	10.0%	8.8%	-1.2%	10.5	8.7	1.8
Total / Avg.	1,664,955	100.0%	100.0%	0.0%	7.6	7.6	0.0

#### Distribution of public sector assets by jurisdiction



#### Deviations from the adjusted distribution key



 $<sup>^{\</sup>mathrm{1}}$  Based on the ECB capital key, adjusted to include supras  $^{\mathrm{2}}$  Based on the adjusted distribution key

<sup>&</sup>lt;sup>3</sup> Current WAM of public sector securities holdings under the PEPP <sup>4</sup> WAM of eligible universe of public sector securities holdings under the PEPP Source: ECB, Bloomberg, NORD/LB Markets Strategy & Floor Research



#### Aggregated purchase activity under APP and PEPP

#### Holdings (in EURm)

	APP	PEPP	APP & PEPP
Jul-22	3,263,385	1,717,352	4,980,737
Aug-22	3,262,730	1,714,539	4,977,269
Δ	-655	-2,813	-3,468

#### Monthly net purchases (in EURm)

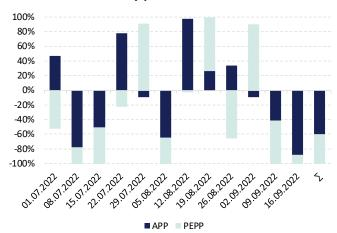


#### Weekly purchases



Source: ECB, Bloomberg, NORD/LB Markets Strategy & Floor Research

#### Distribution of weekly purchases



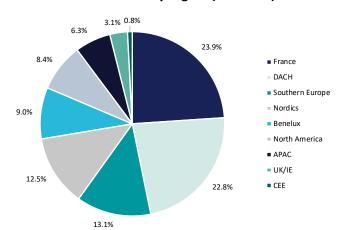


# Charts & Figures Covered Bonds

#### **EUR** benchmark volume by country (in EURbn)

#### 124.6; 13.1% 228.1; 23.9% ■ FR 30.1; 3.2% ■ DE CA 31.3; 3.3% ■ ES 42.3; 4.4% ■ NL ■ NO 48.8; 5.1% • IT AT 51.9; 5.4% • FI 175.3; 18.4% ■ AU 68.4; 7.2% Others 71.8; 7.5% 80.2; 8.4%

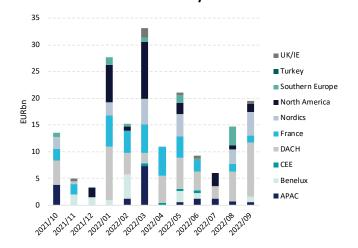
#### EUR benchmark volume by region (in EURbn)



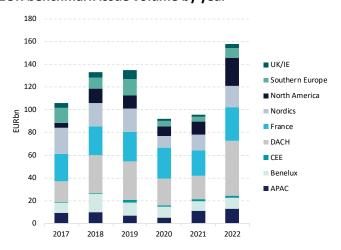
**Top-10 jurisdictions** 

Rank	Country	Amount outst. (EURbn)	No. of BMKs	There of ESG BMKs	Avg. issue size (EURbn)	Avg. initial maturity (in years)	Avg. mod. Duration (in years)	Avg. coupon (in %)
1	FR	228.1	220	14	0.94	10.0	5.4	0.86
2	DE	175.3	251	25	0.64	8.4	4.6	0.58
3	CA	80.2	62	0	1.25	5.8	3.0	0.37
4	ES	71.8	57	5	1.15	11.7	3.8	1.74
5	NL	68.4	70	1	0.92	11.4	7.2	0.82
6	NO	51.9	61	10	0.85	7.3	3.9	0.51
7	IT	48.8	59	2	0.79	9.2	4.0	1.28
8	AT	42.3	75	3	0.56	9.2	6.0	0.77
9	FI	31.3	33	2	0.95	7.6	3.8	0.51
10	AU	30.1	31	0	0.97	8.1	4.0	0.91

#### EUR benchmark issue volume by month



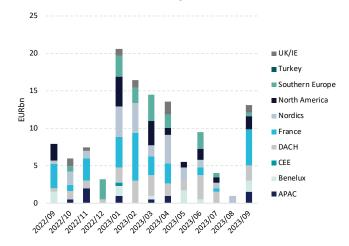
#### EUR benchmark issue volume by year



Source: Market data, Bloomberg, NORD/LB Markets Strategy & Floor Research



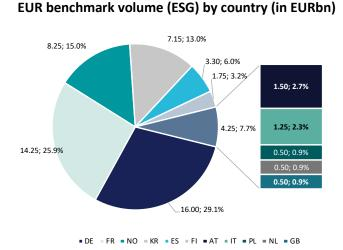
#### **EUR benchmark maturities by month**



# ATAU BE CA CZ DE DK EE ES EL ER GB GR JE JT JP KR LU NI NO NZ PL PT SE SG SK JS

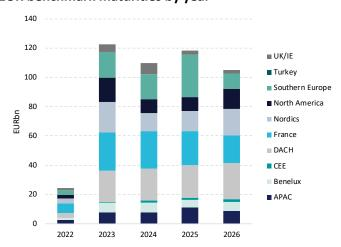
Modified duration and time to maturity by country

#### ■ Avg. remaining maturity (in years) ■ Avg. mod. duration

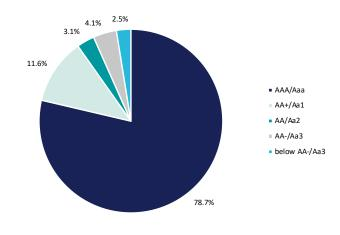


Source: Market data, Bloomberg, NORD/LB Markets Strategy & Floor Research

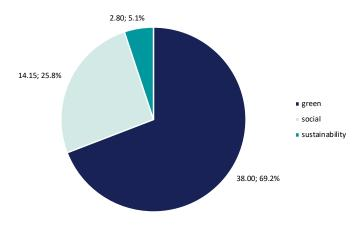
#### EUR benchmark maturities by year



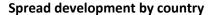
#### Rating distribution (volume weighted)

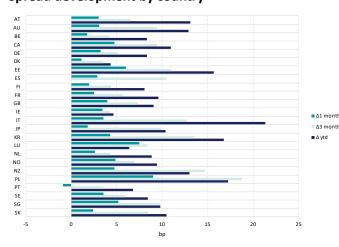


#### EUR benchmark volume (ESG) by type (in EURbn)

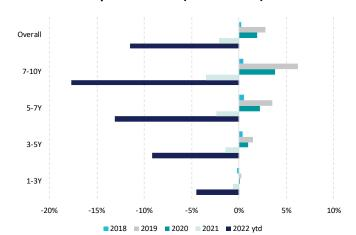




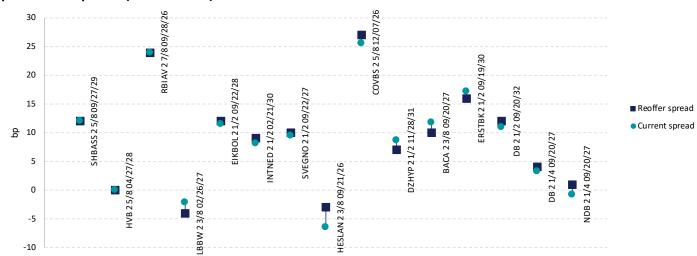




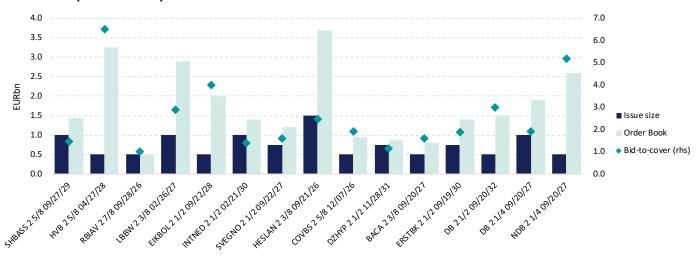
#### **Covered bond performance (Total return)**



#### Spread development (last 15 issues)



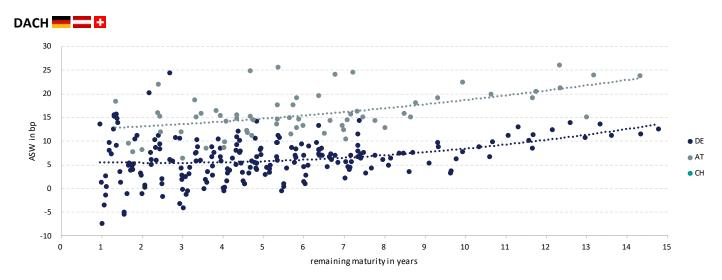
#### Order books (last 15 issues)

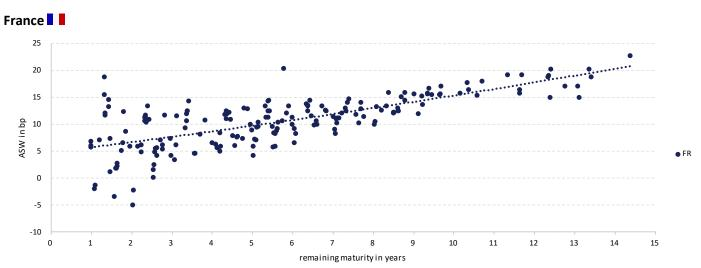


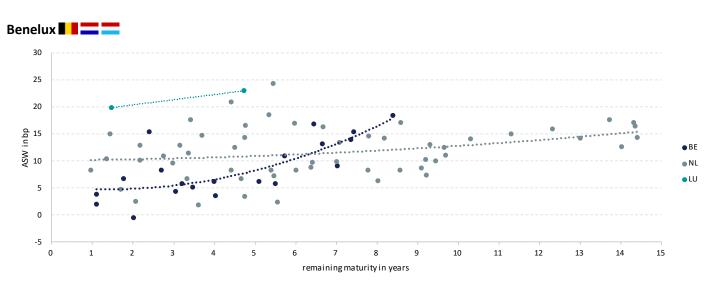
Source: Market data, Bloomberg, NORD/LB Markets Strategy & Floor Research



#### Spread overview<sup>1</sup>

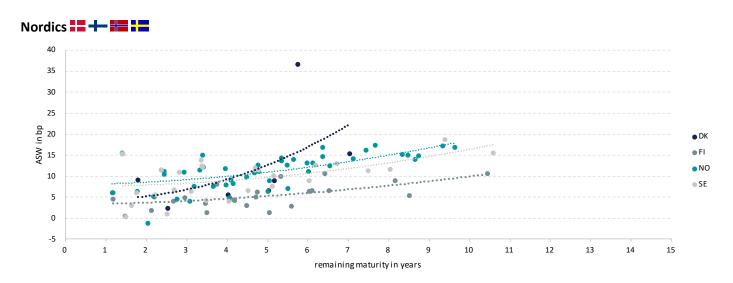


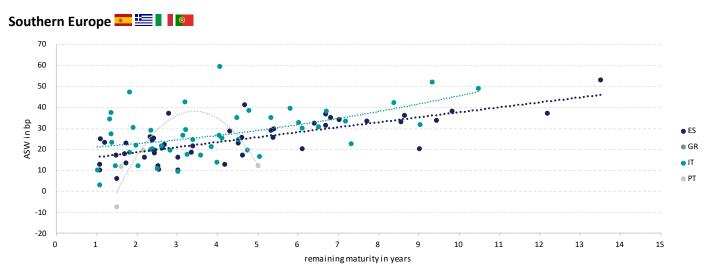


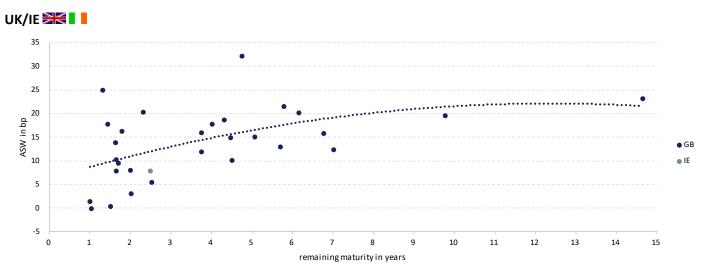


Source: Market data, Bloomberg, NORD/LB Markets Strategy & Floor Research  $^1$ Time to maturity  $1 \le y \le 15$ 



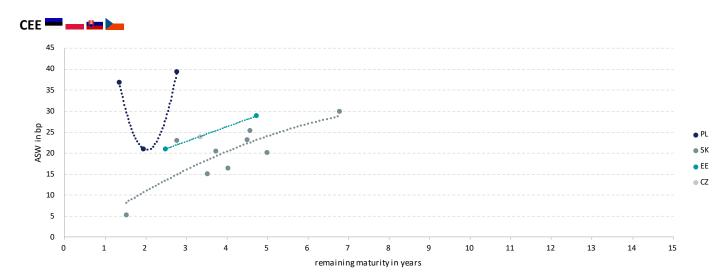


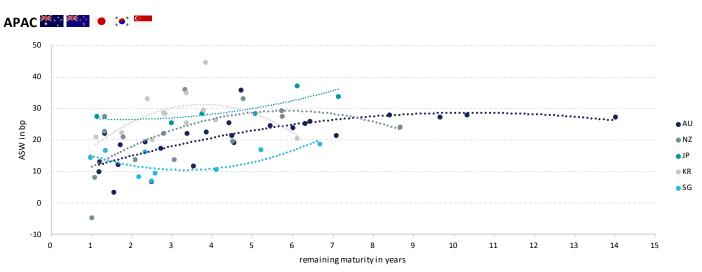


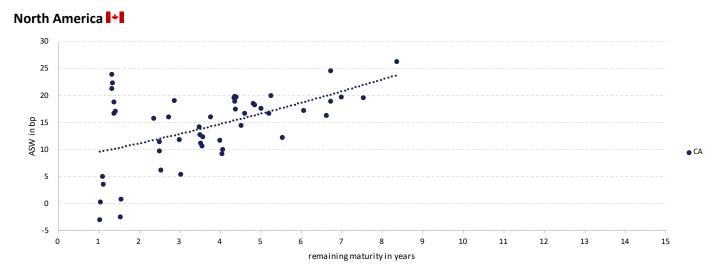


Source: Market data, Bloomberg, NORD/LB Markets Strategy & Floor Research







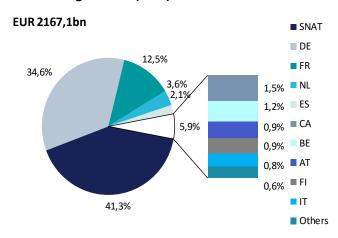


Source: Market data, Bloomberg, NORD/LB Markets Strategy & Floor Research



# Charts & Figures SSA/Public Issuers

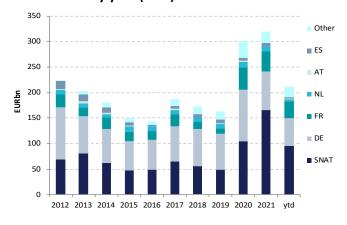
#### **Outstanding volume (bmk)**



#### Top 10 countries (bmk)

Country	Vol. (€bn)	No. of bonds	ØVol. (€bn)	Vol. weight. ØMod. Dur.
SNAT	896,0	219	4,1	8,2
DE	749,7	561	1,3	6,5
FR	270,8	181	1,5	6,1
NL	77,0	67	1,1	6,6
ES	45,8	59	0,8	4,7
CA	32,6	23	1,4	4,9
BE	25,5	29	0,9	12,2
AT	19,8	23	0,9	4,7
FI	19,2	23	0,8	5,4
IT	16,8	20	0,8	5,0

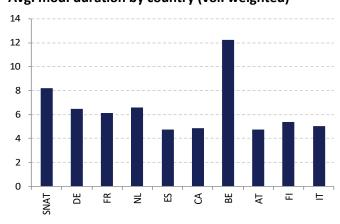
#### Issue volume by year (bmk)



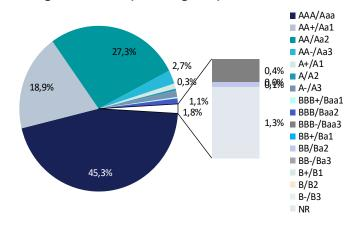
Maturities next 12 months (bmk)



Avg. mod. duration by country (vol. weighted)



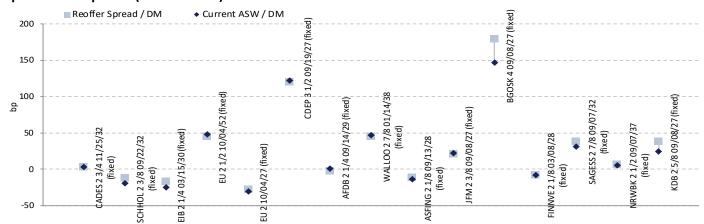
Rating distribution (vol. weighted)



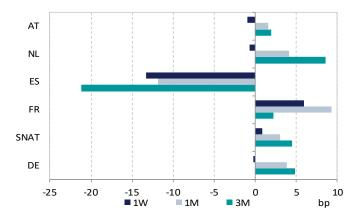
Source: Bloomberg, NORD/LB Markets Strategy & Floor Research



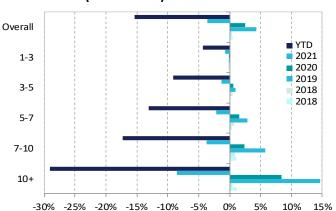
#### Spread development (last 15 issues)



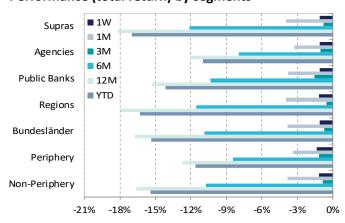
#### Spread development by country



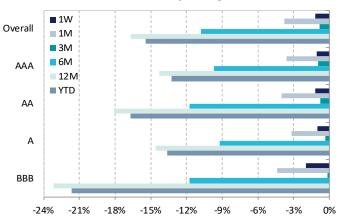
#### Performance (total return)



#### Performance (total return) by segments



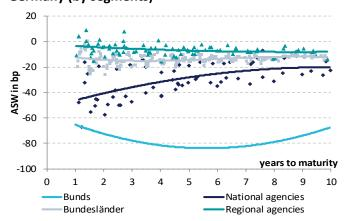
Performance (total return) by rating



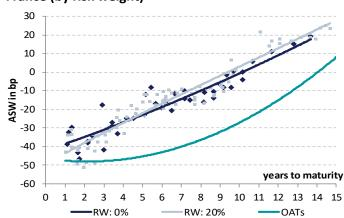
Source: Bloomberg, NORD/LB Markets Strategy & Floor Research



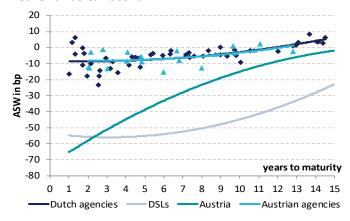
#### **Germany (by segments)**



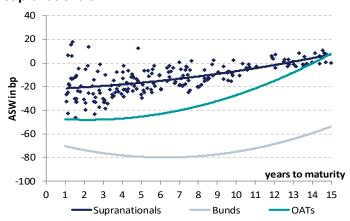
#### France (by risk weight)



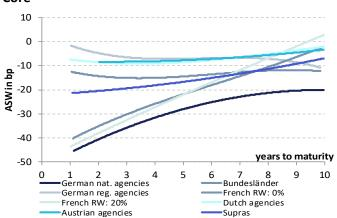
#### **Netherlands & Austria**



#### **Supranationals**

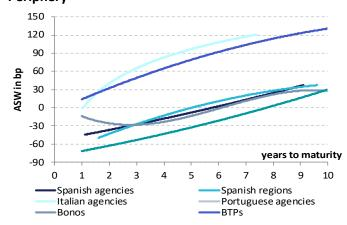


#### Core



Source: Bloomberg, NORD/LB Markets Strategy & Floor Research

#### **Periphery**





## **Appendix**

Markets Strategy & Floor Research

## Overview of latest Covered Bond & SSA View editions

	Topics		
28/2022 ♦ 07 September	Primary market: A little more to con	ne!	
	<ul><li>ECB: PEPP visibly active as first line</li></ul>	of defence	
27/2022 ♦ 31 August	■ ECB rate hikes: minimum of +100bp	still to come by year-end	
	Australia: Macquarie returns to the	EUR benchmark segment	
26/2022 ♦ 24 August	<ul> <li>Development of the German prope</li> </ul>	rty market	
	<ul> <li>Transparency requirements §28 Pfa</li> </ul>	ndBG Q2/2022	
25/2022 ♦ 27 July	■ ECB likes abbreviations: After OMT	and SMP, we now have TPI	
	<ul><li>Covereds vs. Senior Unsecured Bon</li></ul>	ds	
24/2022 ♦ 20 July	<ul> <li>A brief spotlight on the EUR sub-be</li> </ul>	nchmark segment	
	Deutsche Hypo real estate climate:	index falls again	
23/2022 ♦ 13 July	ECB preview: might the ECB go slight	itly further?	
	■ EBA Report on Asset Encumbrance:	levels increasing	
22/2022 ♦ 06 July	<ul> <li>H1 review and outlook for H2 2022</li> </ul>		
	<ul> <li>Half time in the 2022 SSA year – tak</li> </ul>	ing stock	
21/2022 ♦ 22 June	Focus on ESG covered bonds: Bayer	nLB's "green rail" public sector Pfandl	brief
	<ul> <li>Stability Council convenes for 25th</li> </ul>	•	
20/2022 ♦ 15 June	Covered bond jurisdictions in focus	a look at Australia and New Zealand	
	<ul> <li>NGEU: Green Bond Dashboard</li> </ul>		
19/2022 • 01 June	■ ECB: 3, 2, 1 – lift-off! Decisive June,	active summer ahead	
	<ul> <li>The covered bond universe of Moo</li> </ul>		
		ifies increasing risks in the eurozone: a	a brief overview of covered
	bonds		
18/2022 ♦ 25 May	<ul> <li>Transparency requirements §28 Pfa</li> </ul>	ndBG Q1 2022	
	ESG: EUR-benchmarks 2022 in the S	SA segment (ytd)	
17/2022 ♦ 18 May	Development of the German prope	rty market	
	The SSA market in 2022 a review of	the first four months	
16/2022 ♦ 11 May	Focus on covered bond jurisdictions	: a look at Austria	
	<ul><li>Update on DEUSTD – Joint German</li></ul>	cities (bond No. 1)	
15/2022 ♦ 04 May	Focus on covered bond jurisdiction:	:: Spotlight on Sweden	
	ESG covered bonds from Germany: Bond"	DKB issues social Pfandbrief in the for	m of a "Berlin Social Housing
	Issuer Guide SSA 2022: The Spanish	agency market	
14/2022 ♦ 13 April	<ul> <li>First ECB meeting after the end of t</li> </ul>		
	<ul> <li>PEPP reporting: (Not) an obituary</li> </ul>		
13/2022 ♦ 06 April	■ ECB adjusts order behaviour in time	for the new quarter	
	<ul> <li>United Kingdom: spotlight on the E</li> </ul>	•	
	<ul> <li>Issuer Guide SSA 2022: the Nordic a</li> </ul>	-	
NORD/LB:	NORD/LB:	NORD/LB:	Bloomberg:

Covered Bond Research

SSA/Public Issuer Research

RESP NRDR <GO>



# Appendix Publication overview

#### **Covered Bonds:**

**Covered Bond Directive: Impact on risk weights and LCR levels** 

**Issuer Guide Covered Bonds 2021** 

Risk weights and LCR levels of covered bonds (updated semi-annually)

<u>Transparency requirements §28 PfandBG</u> (quarterly update)

Covered bonds as eligible collateral for central banks

#### **SSA/Public Issuers:**

<u>Issuer Guide – German Laender 2021</u> (updated annually)

<u>Issuer Guide – German Agencies 2022</u>

**Issuer Guide – Dutch Agencies 2022** 

**Beyond Bundeslaender: Greater Paris (IDF/VDP)** 

**Spotlight on Belgian regions** 

**Spotlight on Spanish regions** 

#### **Fixed Income Specials:**

ESG-Update 2022

ECB frontloads rate hike by +50bp and breaches pre-commitment

ECB ready for lift-off: Every journey starts with a first step

Face-saving ECB decision: Hawks have won – for now

ECB decision: PEPP benched for now, APP comes in as Point Guard



# Appendix Contacts at NORD/LB

#### **Markets Strategy & Floor Research**



Jan-Phillipp Hensing SSA/Public Issuers

+49 172 425 2877 jan-phillipp.hensing@nordlb.de



Melanie Kiene, CIIA Covered Bonds/Banks

+49 172 169 2633 melanie.kiene@nordlb.de



**Dr Frederik Kunze**Covered Bonds/Banks

+49 172 354 8977 frederik.kunze@nordlb.de



**Dr Norman Rudschuck, CIIA** SSA/Public Issuers

+49 152 090 24094 norman.rudschuck@nordlb.de

#### Sales

Institutional Sales	+49 511 9818-9440
Sales Sparkassen & Regionalbanken	+49 511 9818-9400
Sales MM/FX	+49 511 9818-9460
Sales Europe	+352 452211-515

#### **Origination & Syndicate**

Origination FI	+49 511 9818-6600
Origination Corporates	+49 511 361-2911

#### **Treasury**

Collat. Management/Repos	+49 511 9818-9200
Liquidity Management	+49 511 9818-9620
	+49 511 9818-9650

#### **Trading**

Covereds/SSA	+49 511 9818-8040
Financials	+49 511 9818-9490
Governments	+49 511 9818-9660
Laender/Regionen	+49 511 9818-9550
Frequent Issuers	+49 511 9818-9640

#### **Sales Wholesale Customers**

Firmenkunden	+49 511 361-4003
Asset Finance	+49 511 361-8150



#### Disclaimer

The present report (hereinafter referred to as "information") was drawn up by NORDDEUTSCHE LANDESBANK GIROZENTRALE (NORD/LB). The supervisory authorities responsible for NORD/LB are the European Central Bank (ECB), Sonnemannstraße 20, D-60314 Frankfurt am Main, and the Federal Financial Supervisory Authority in Germany (Bundesanstalt für Finanzdienstleitungsaufsicht; BaFin), Graurheindorfer Str. 108, D-53117 Bonn and Marie-Curie-Str. 24-28, D-60439 Frankfurt am Main. The present report and the products and services described herein have not been reviewed or approved by the relevant supervisory authority.

The present information is addressed exclusively to Recipients in Austria, Belgium, Canada, Cyprus, the Czech Republic, Denmark, Estonia, Finland, France, Germany, Greece, Indonesia, Ireland, Italy, Japan, Korea, Luxembourg, the Netherlands, New Zealand, Poland, Portugal, Singapore, Portugal, Spain, Sweden, Switzerland, the Republic of China (Taiwan), Thailand, the United Kingdom and Vietnam (hereinafter referred to as "Relevant Persons" or "Recipients"). The contents of the information are disclosed to the Recipients on a strictly confidential basis and, by accepting such information, the Recipients shall agree that they will not forward it to third parties, copy and/or reproduce this information without the prior written consent of NORD/LB. The present information is addressed solely to the Relevant Persons and any parties other than the Relevant Persons shall not rely on the information contained herein. In particular, neither this information nor any copy thereof shall be forwarded or transmitted to the United States of America or its territories or possessions, or distributed to any employees or affiliates of Recipients resident in these jurisdictions.

The present information does not constitute financial analysis within the meaning of Art. 36 (1) of the Delegate Regulation (EU) 2017/565, but rather represents a marketing communication for your general information within the meaning of Art. 36 (2) of this Regulation. Against this background, NORD/LB expressly points out that this information has not been prepared in accordance with legal provisions promoting the independence of investment research and is not subject to any prohibition of trading following the dissemination of investment research. Likewise, this information does not constitute an investment recommendation or investment strategy recommendation within the meaning of the Market Abuse Regulation (EU) No. 596/2014.

This report and the information contained herein have been compiled and are provided exclusively for information purposes. The present information is not intended as an investment incentive. It is provided for the Recipient's personal information, subject to the express understanding, which shall be acknowledged by the Recipient, that it does not constitute any direct or indirect offer, recommendation, solicitation to purchase, hold or sell or to subscribe for or acquire any securities or other financial instruments nor any measure by which financial instruments might be offered or sold.

All actual details, information and statements contained herein were derived from sources considered reliable by NORD/LB. For the preparation of this information, NORD/LB uses issuer-specific financial data providers, own estimates, company information and public media. However, since these sources are not verified independently, NORD/LB cannot give any assurance as to or assume responsibility for the accuracy and completeness of the information contained herein. The opinions and prognoses given herein on the basis of these sources constitute a non-binding evaluation of the employees of the Markets Strategy & Floor Research division of NORD/LB. Any changes in the underlying premises may have a material impact on the developments described herein. Neither NORD/LB nor its governing bodies or employees can give any assurances as to or assume any responsibility or liability for the accuracy, appropriateness and completeness of this information or for any loss of return, any indirect, consequential or other damage which may be suffered by persons relying on the information or any statements or opinions set forth in the present Report (irrespective of whether such losses are incurred due to any negligence on the part of these persons or otherwise).

Past performance is not a reliable indicator of future performance. Exchange rates, price fluctuations of the financial instruments and similar factors may have a negative impact on the value and price of and return on the financial instruments referred to herein or any instruments linked thereto. Fees and commissions apply in relation to securities (purchase, sell, custody), which reduce the return on investment. An evaluation made on the basis of the historical performance of any security does not necessarily provide an indication of its future performance.

The present information neither constitutes any investment, legal, accounting or tax advice nor any assurance that an investment or strategy is suitable or appropriate in the light of the Recipient's individual circumstances, and nothing in this information constitutes a personal recommendation to the Recipient thereof. The securities or other financial instruments referred to herein may not be suitable for the Recipient's personal investment strategies and objectives, financial situation or individual needs.

Moreover, the present report in whole or in part is not a sales or other prospectus. Accordingly, the information contained herein merely constitutes an overview and does not form the basis for any potential decision to buy or sell on the part of an investor. A full description of the details relating to the financial instruments or transactions which may relate to the subject matter of this report is given in the relevant (financing) documentation. To the extent that the financial instruments described herein are NORD/LB's own issues and subject to the requirement to publish a prospectus, the conditions of issue applicable to any individual financial instrument and the relevant prospectus published with respect thereto as well NORD/LB's relevant registration form, all of which are available for download at www.nordlb.de and may be obtained free of charge from NORD/LB, Georgsplatz 1, 30159 Hanover, shall be solely binding. Furthermore, any potential investment decision should be made exclusively on the basis of such (financing) documentation. The present information cannot replace personal advice. Before making an investment decision, each Recipient should consult an independent investment adviser for individual investment advice with respect to the appropriateness of an investment in financial instruments or investment strategies subject to this information as well as for other and more recent information on certain investment opportunities.

Each of the financial instruments referred to herein may involve substantial risks, including capital, interest, index, currency and credit risks in addition to political, fair value, commodity and market risks. The financial instruments could experience a sudden and substantial deterioration in value, including a total loss of the capital invested. Each transaction should only be entered into on the basis of the relevant investor's assessment of his or her individual financial situation as well as of the suitability and risks of the investment.



NORD/LB and its affiliated companies may participate in transactions involving the financial instruments described in the present information or their underlying basis values for their own account or for the account of third parties, may issue other financial instruments with the same or similar features as those of the financial instruments presented in this information and may conduct hedging transactions to hedge positions. These measures may affect the price of the financial instruments described in the present information.

If the financial instruments presented in this information are derivatives, they may, depending on their structure, have an initial negative market value from the customer's perspective at the time the transaction is concluded. NORD/LB further reserves the right to transfer its economic risk from a derivative concluded with it to a third party on the market by means of a mirror-image counter transaction.

More detailed information on any commission payments which may be included in the selling price can be found in the "Customer Information on Securities Business" brochure, which is available to download at <a href="https://www.nordlb.de">www.nordlb.de</a>.

The information contained in the present report replaces all previous versions of corresponding information and refers exclusively to the time of preparation of the information. Future versions of this information will replace this version. NORD/LB is under no obligation to update and/or regularly review the data contained in such information. No guarantee can therefore be given that the information is up-to-date and continues to be correct. By making use of this information, the Recipient shall accept the terms and conditions outlined above.

NORD/LB is a member of the protection scheme of Deutsche Sparkassen-Finanzgruppe. Further information for the Recipient is indicated in clause 28 of the General Terms and Conditions of NORD/LB or at <a href="https://www.dsgv.de/sicherungssystem">www.dsgv.de/sicherungssystem</a>.

#### Additional information for Recipients in Australia:

NORD/LB IS NOT A BANK OR DEPOSIT TAKING INSTITUTION AUTHORISED UNDER THE 1959 BANKING ACT OF AUSTRALIA. IT IS NOT SUPERVISED BY THE AUSTRALIAN PRUDENTIAL REGULATION AUTHORITY. NORD/LB does not provide personal advice with this information and does not take into account the objectives, financial situation or needs of the Recipient (other than for the purpose of combating money laundering).

#### Additional information for Recipients in Austria:

None of the information contained herein constitutes a solicitation or offer by NORD/LB or its affiliates to buy or sell any securities, futures, options or other financial instruments or to participate in any other strategy. Only the published prospectus pursuant to the Austrian Capital Market Act should be the basis for any investment decision of the Recipient. For regulatory reasons, products mentioned herein may not be on offer in Austria and therefore not available to investors in Austria. Therefore, NORD/LB may not be able to sell or issue these products, nor shall it accept any request to sell or issue these products to investors located in Austria or to intermediaries acting on behalf of any such investors.

#### Additional information for Recipients in Belgium:

Evaluations of individual financial instruments on the basis of past performance are not necessarily indicative of future results. It should be noted that the reported figures relate to past years.

#### Additional information for Recipients in Canada:

This report has been prepared solely for information purposes in connection with the products it describes and should not, under any circumstances, be construed as a public offer or any other offer (direct or indirect) to buy or sell securities in any province or territory of Canada. No financial market authority or similar regulatory body in Canada has made any assessment of these securities or reviewed this information and any statement to the contrary constitutes an offence. Potential selling restrictions may be included in the prospectus or other documentation relating to the relevant product.

#### Additional information for Recipients in Cyprus:

This information constitutes an analysis within the meaning of the section on definitions of the Cyprus Directive D1444-2007-01 (No. 426/07). Furthermore, this information is provided for information and promotional purposes only and does not constitute an individual invitation or offer to sell, buy or subscribe to any investment product.

#### Additional information for Recipients in the Czech Republic:

There is no guarantee that the invested amount will be recouped. Past returns are no guarantee of future results. The value of the investments may rise or fall. The information contained herein is provided on a non-binding basis only and the author does not guarantee the accuracy of the content.

#### Additional information for Recipients in Denmark:

This Information does not constitute a prospectus under Danish securities law and consequently is not required to be, nor has been filed with or approved by the Danish Financial Supervisory Authority, as this Information either (i) has not been prepared in the context of a public offering of securities in Denmark or the admission of securities to trading on a regulated market within the meaning of the Danish Securities Trading Act or any executive orders issued pursuant thereto, or (ii) has been prepared in the context of a public offering of securities in Denmark or the admission of securities to trading on a regulated market in reliance on one or more of the exemptions from the requirement to prepare and publish a prospectus in the Danish Securities Trading Act or any executive orders issued pursuant thereto.

#### Additional information for Recipients in Estonia:

It is advisable to closely examine all the terms and conditions of the services provided by NORD/LB. If necessary, Recipients of this information should consult an expert.

#### Additional information for Recipients in Finland:

The financial products described herein may not be offered or sold, directly or indirectly, to any resident of the Republic of Finland or in the Republic of Finland, except pursuant to applicable Finnish laws and regulations. Specifically, in the case of shares, such shares may not be offered or sold, directly or indirectly, to the public in the Republic of Finland as defined in the Finnish Securities Market Act (746/2012, as amended). The value of investments may go up or down. There is no guarantee of recouping the amount invested. Past performance is no guarantee of future results.



#### Additional information for Recipients in France:

NORD/LB is partially regulated by the "Autorité des Marchés Financiers" for the conduct of French business. Details concerning the extent of our regulation by the respective authorities are available from us on request. The present information does not constitute an analysis within the meaning of Article 24 (1) Directive 2006/73/EC, Article L.544-1 and R.621-30-1 of the French Monetary and Financial Code, but does represent a marketing communication and does qualify as a recommendation pursuant to Directive 2003/6/EC and Directive 2003/125/EC.

#### Additional information for Recipients in Greece:

The information contained herein gives the view of the author at the time of publication and may not be used by its Recipient without first having confirmed that it remains accurate and up to date at the time of its use. Past performance, simulations or forecasts are therefore not a reliable indicator of future results. Investment funds have no guaranteed performance and past returns do not guarantee future performance.

#### Additional information for Recipients in Indonesia:

This report contains generic information and has not been tailored to the circumstances of any individual or specific Recipient. This information is part of NORD/LB's marketing material.

#### Additional information for Recipients in the Republic of Ireland:

This information has not been prepared in accordance with Directive (EU) 2017/1129 (as amended) on prospectuses (the "Prospectus Directive") or any measures made under the Prospectus Directive or the laws of any Member State or EEA treaty adherent state that implement the Prospectus Directive or such measures and therefore may not contain all the information required for a document prepared in accordance with the Prospectus Directive or the laws.

#### Additional information for Recipients in Japan:

This information is provided to you for information purposes only and does not constitute an offer or solicitation of an offer to enter into securities transactions or commodity futures transactions. Although the actual data and information contained herein has been obtained from sources which we believe to be reliable and trustworthy, we are unable to vouch for the accuracy and completeness of this actual data and information.

#### Additional information for Recipients in South Korea:

This information has been provided to you free of charge for information purposes only. The information contained herein is factual and does not reflect any opinion or judgement of NORD/LB. The information contained herein should not be construed as an offer, marketing, solicitation to submit an offer or investment advice with respect to the financial investment products described herein.

#### Additional information for Recipients in Luxembourg:

Under no circumstances shall the present information constitute an offer to purchase or issue or the solicitation to submit an offer to buy or subscribe for financial instruments and financial services in Luxembourg.

#### Additional information for Recipients in New Zealand:

NORD/LB is not a bank registered in New Zealand. This information is for general information only. It does not take into account the Recipient's financial situation or objectives and is not a personalised financial advisory service under the 2008 Financial Advisers Act.

#### Additional information for Recipients in the Netherlands:

The value of your investment may fluctuate. Past performance is no guarantee for the future.

#### Additional information for Recipients in Poland:

This information does not constitute a recommendation within the meaning of the Regulation of the Polish Minister of Finance Regarding Information Constituting Recommendations Concerning Financial Instruments or Issuers thereof dated 19 October 2005.

#### Additional information for Recipients in Portugal:

This information is intended only for institutional clients and may not be (i) used by, (ii) copied by any means or (iii) distributed to any other kind of investor, in particular not to retail clients. The present information does not constitute or form part of an offer to buy or sell any of the securities covered by the report, nor should it be understood as a request to buy or sell securities where that practice may be deemed unlawful. The information contained herein is based on information obtained from sources which we believe to be reliable, but is not guaranteed as to accuracy or completeness. Unless otherwise stated, all views contained herein relate solely to our research and analysis and are subject to change without notice.

#### Additional information for Recipients in Sweden:

This information does not constitute (or form part of) a prospectus, offering memorandum, any other offer or solicitation to acquire, sell, subscribe for or otherwise trade in shares, subscription rights or other securities, nor shall it or any part of it form the basis of or be relied on in connection with any contract or commitment whatsoever. The present information has not been approved by any regulatory authority. Any offer of securities will only be made pursuant to an applicable prospectus exemption under the EC Prospectus Directive (Directive (EU) 2017/1129), and no offer of securities is being directed to any person or investor in any jurisdiction where such action is wholly or partially subject to legal restrictions or where such action would require additional prospectuses, other offer documentation, registrations or other actions.

#### Additional information for Recipients in Switzerland:

This information has not been approved by the Federal Banking Commission (merged into the Swiss Financial Market Supervisory Authority (FINMA) on 1 January 2009). NORD/LB will comply with the Directives of the Swiss Bankers Association on the Independence of Financial Research (as amended). The present information does not constitute an issuing prospectus pursuant to article 652a or article 1156 of the Swiss Code of Obligations. The information is published solely for the purpose of information on the products mentioned herein. The products do not qualify as units of a collective investment scheme pursuant to the Federal Act on Collective Investment Schemes (CISA) and are therefore not subject to supervision by FINMA.



#### Additional information for Recipients in the Republic of China (Taiwan):

This information is provided for general information only and does not take into account the individual interests or requirements, financial status and investment objectives of any specific investor. Nothing herein should be construed as a recommendation or advice for you to subscribe to a particular investment product. You should not rely solely on the information provided herein when making your investment decisions. When considering any investment, you should endeavour to make your own independent assessment and determination on whether the investment is suitable for your needs and seek your own professional financial and legal advice. NORD/LB has taken all reasonable care in producing this report and trusts that the information is reliable and suitable for your situation at the date of publication or delivery. However, no guarantee of accuracy or completeness is given. To the extent that NORD/LB has exercised the due care of a good administrator, we accept no responsibility for any errors, omissions, or misstatements in the information given. NORD/LB does not guarantee any investment results and does not guarantee that the strategies employed will improve investment performance or achieve your investment objectives.

#### Information for Recipients in the United Kingdom:

NORD/LB is subject to partial regulation by the Financial Conduct Authority (FCA) and the Prudential Regulation Authority (PRA). Details of the scope of regulation by the FCA and the PRA are available from NORD/LB on request. The present information is "financial promotion". Recipients in the United Kingdom should contact the London office of NORD/LB, Investment Banking Department, telephone: 0044 / 2079725400, in the event of any queries. An investment in financial instruments referred to herein may expose the investor to a significant risk of losing all the capital invested.

Time of going to press: Wednesday, 21 September 2022 (08:28h)

Distribution: 21.09.2022 16:01:29