NORD/LB



Covered Bond & SSA View

NORD/LB Markets Strategy & Floor Research





Agenda

			•	
N/Iar	VΔt	$\Delta V C$	erview	•
IVIAL	ver	OVE	SI VICV	,

Covered Bonds	3
SSA/Public Issuers	7
Spotlight on the EUR benchmark segment: a look at the covered bond markets in Belgium and the Netherlands	10
24th meeting of the Stability Council (Dec. 2021)	18
ECB tracker	
Asset Purchase Programme (APP)	23
Pandemic Emergency Purchase Programme (PEPP)	28
Aggregated purchase activity under APP and PEPP	31
Charts & Figures	
Covered Bonds	32
SSA/Public Issuers	38
Overview of latest Covered Bond & SSA View editions	41
Publication overview	42
Contacts at NORD/LB	43

Floor analysts:

Melanie Kiene, CIIA	Dr Frederik Kunze	Dr Norman Rudschuck, CIIA
Covered Bonds	Covered Bonds	SSA/Public Issuers
melanie.kiene@nordlb.de	frederik.kunze@nordlb.de	norman.rudschuck@nordlb.de

NORD/LB:	NORD/LB:	NORD/LB:	Bloomberg:
Markets Strategy & Floor Research	Covered Bond Research	SSA/Public Issuer Research	RESP NRDR <go></go>



Market overview Covered Bonds

Authors: Melanie Kiene, CIIA // Dr Frederik Kunze

Primary market: issuance wave continues with 14 fresh EUR benchmarks...

The primary market remained exceptionally active over the past five trading days. Last Wednesday, three issuers approached investors offering a total of five bonds. Both Credit Agricole Italia (EUR 1bn; 10y & EUR 500m; 20y) and BPCE SFH from France (EUR 1bn; 5y & EUR 1bn; 10y) offered dual tranche deals, while Hamburg Commercial Bank (HCOB) placed a mortgage Pfandbrief (EUR 500m; 5y). The benchmark from HCOB started out in the marketing phase in the area of ms +3bp before eventually being issued at ms +2bp. In terms of investor breakdown, the largest portion went to Germany and Austria (63%). Looking at the investor types, the high share attributable to category of Central Banks/OI (41%) was striking, although this can be explained by the fact that the deal is eligible for purchase under the CBPP3. Similarly, this reasoning can likewise be applied to the eurozone deals that we shall outline below. The two deals from Italy represented the first activity from the country since October 2021 and were priced at ms +10bp (10y; guidance: ms +13bp area) and ms +20bp (20y; guidance: ms +20bp area). The order books amounted to EUR 1.6bn (10y) and EUR 650m (20y) respectively, while new issue premiums of five (10y) and seven (20y) basis points were also in evidence. The two EUR benchmarks from BPCE featured even higher oversubscription ratios, with bid-to-cover ratios of 2.5x (5y) and 1.7x (10y) respectively recorded here. These deals were ultimately priced at ms -3bp (5y; guidance: ms +2bp area) and ms +2bp (10y; guidance: ms +6bp area). Our calculations show that the benchmarks were priced near to the curve (NIP 5y: -1bp; NIP 10y: +1bp). The trading day of Wednesday alone generated an issuance volume of EUR 4bn. Then, on Thursday, Bayerische Landesbank followed up with what was only the second public sector covered bond of the new year. For this public sector Pfandbrief worth EUR 500m (WNG), the final reoffer spread came in at ms -4bp following initial guidance of ms flat. The order books for this deal totalled EUR 1.06bn, with a huge 90% of the allocation going to accounts from Germany and Austria. On the same trading day, two Norwegian issuers in the form of Sparebanken Vest and SpareBank 1 were also active on the market. While SpareBank 1 opted for a benchmark in the amount of EUR 1.25bn with a term to maturity of six years, Sparebanken Vest approached its investors with a 10y deal worth EUR 750m that generated a sizeable order volume (EUR 1.45bn) in the midst of a competitive market environment. During the marketing phase, the spread accordingly tightened by five basis points before eventually being fixed at ms +5bp. In terms of the allocation breakdown, the majority of this deal was snapped up by accounts in Germany and Austria (64%), followed by those in the Benelux countries (17%) and the Nordics (10%). In terms of investor type, Funds (50%) and Banks (43%) dominated proceedings, with Central Banks/OI accounting for a rather paltry share of just 6%. SpareBank 1 placed its benchmark at ms flat (guidance: ms +4bp area). Here, too, the largest share (59%) went in the direction of Germany and Austria, followed by the Nordics (17%) and Benelux countries (9%). The investor group of Banks (61%) claimed the largest share here, followed by Central Banks/OI (20%) and Funds (19%). These two deals mean that Norwegian banks have joined the issuing community for the first time in 2022, with Sparebank 1 having also been responsible for the last issuance activity in the benchmark segment from Norway (October 2021).



...from seven jurisdictions

On Friday, LBBW announced the issuance of its first mortgage Pfandbrief of the year. On Monday, the deal (7.5y; EUR 750m) was priced at ms -5bp after the bond had entered the marketing phase at ms flat area. The order book totalled EUR 1.05bn. This deal was then followed by two further issuers making their first appearance on the market in 2022. From the Netherlands, ABN AMRO approached investors with a 15y deal with a volume of EUR 1bn. The order book here came in at EUR 1.15bn. ABN AMRO was most recently active on the market in September 2021, when it placed a benchmark-sized deal worth EUR 1.5bn over 20 years. The re-offer spread yesterday stood at ms +8bp (guidance: ms +10bp), while the issuing yield came in at 0.634%. The new issue premium for this deal amounted to five basis points, which according to our records makes it the highest NIP since September 2021. The EUR benchmark segment of the Netherlands and Belgium is also the topic of a focus article in today's edition of our weekly publication. From Canada, the Bank of Nova Scotia (BNS) became the first EUR benchmark issuer of the year from this jurisdiction, placing a bond in the amount of EUR 1.25bn at ms +10bp (guidance: ms +12bp area). The marketing phase for this deal was carried out in parallel with a GBP deal (GBP 1.3bn; 4y FRN; SONIA +28bp) as part of a dual tranche transaction. The bid-to-cover ratio stood at 1.2x. Further Canadian activity was then registered yesterday, when the Royal Bank of Canada (RBC) popped up with the largest deal seen so far this year in the EUR benchmark segment. The bond worth EUR 2bn was priced at ms +6bp (guidance: ms +10bp area) and attracted an order book totalling EUR 3.15bn. With a term to maturity of 5.25y, we take the view that this deal satisfied current investor preferences. EUR benchmarks from Aktia Bank in Finland and Credit Agricole Home Loan SFH from France then brought the number of deals recorded in our reporting period extending across the previous five trading days to nine, while the number of active jurisdictions now stands at seven. The benchmark from Aktia Bank started the marketing phase in the area of ms +4bp, with this bond (EUR 500m; just under 7y) ultimately being priced five basis points tighter at ms -1bp. The order book for this deal totalled EUR 1.5bn. CA Home Loan opted for a significantly longer term of 11y and placed its soft bullet covered bond (volume: EUR 1.25bn) at ms +5bp (guidance: ms +8bp area). The volume of the order book for this deal ultimately amounted to EUR 1.4bn.

Issuer	Country	Timing	ISIN	Maturity	Size	Spread	Rating	ESG
CA Home Loan	FR	18.01.	FR0014007VS7	11.0y	1.25bn	ms +5bp	AAA/Aaa/AAA	-
RBC	CA	18.01.	XS2436159847	5.3y	2.00bn	ms +6bp	AAA/Aaa/-	-
Aktia Bank	FI	18.01.	XS2436153139	6.8y	0.50bn	ms -1bp	- / Aaa / -	-
BNS	CA	17.01.	XS2435614693	8.2y	1.25bn	ms +10bp	AAA/Aaa/-	-
LBBW	DE	17.01.	DE000LB2ZSM3	7.5y	0.75bn	ms -5bp	- / Aaa / -	-
ABN AMRO	NL	17.01.	XS2435570895	15.0y	1.00bn	ms +8bp	AAA/Aaa/-	-
SpareBank 1	NO	13.01.	XS2434677998	6.0y	1.25bn	ms +0bp	- / Aaa / -	-
Sparebanken Vest	NO	13.01.	XS2434412859	10.0y	0.75bn	ms +5bp	- / Aaa / -	-
Bayerische Landesbank	DE	13.01.	DE000BLB6JM4	8.3y	0.50bn	ms -4bp	- / Aaa / -	-
BPCE SFH	FR	12.01.	FR0014007QS7	5.0y	1.00bn	ms -3bp	- /Aaa/AAA	-
BPCE SFH	FR	12.01.	FR0014007QT5	10.0y	1.00bn	ms +2bp	- /Aaa/AAA	-
HCOB	DE	12.01.	DE000HCB0BH9	5.0y	0.50bn	ms -2bp	-/Aa1/-	-
Credit Agricole Italia	IT	12.01.	IT0005481038	20.0y	0.50bn	ms +20bp	- / Aa3 / -	-
Credit Agricole Italia	IT	12.01.	IT0005481046	10.0y	1.00bn	ms +10bp	- / Aa3 / -	-

Source: Bloomberg, NORD/LB Markets Strategy & Floor Research, (Rating: Fitch / Moody's / S&P)



Issuance volume totals EUR 21.5bn so far this year - medium maturities in demand:

Due to the lively primary market activity seen so far this year, the cumulative issuance volume for January 2022 already stands at EUR 21.5bn. In fact, yesterday's issuance activity generated a total of EUR 3.75bn alone. The total volume seen so far in January is significantly above the figures for the whole of January 2021 EUR 12.8bn) and is on course to equal the January volumes recorded in 2020 (EUR 28.3bn) or even 2019 (EUR 37.3bn). In our view, the most recent data on primary market deals supports the conclusion that covered bonds continue to be subject to high levels of demand. However, investor interest is evidently concentrated more towards the medium maturity segment. Moreover, investors are acting in a price-sensitive manner - particularly in connection with bonds that are not eligible for purchase by the Eurosystem under the CBPP3. The rather restrained demand for longer maturities is also reflected in the occasional higher new issue premium and lower bid-to-cover ratios. On balance, oversubscription rates are trending downwards. However, we would not equate this development with a sustained exodus of investors against the background of less strongly inflated order books, although some eurozone deals are characterised by a higher relative weight of ECB orders (approximated by the Central Banks/OI category). According to our records so far in 2022, EMU deals total EUR 16.25bn overall with an average oversubscription ratio of 2.0x and an average share of 32% (where this data is available) attributable to the category of Central Banks/OI.

Additional capital buffer for banks from February 2023 onwards...

As the Federal German Financial Supervisory Authority (BaFin) outlined in a <u>press release</u> dated 12 January 2022, it is weighing up the introduction of a countercyclical capital buffer of 0.75% (presently: 0%) of risk-weighted assets (RWA) for domestic risk positions as well as a systemic risk buffer of 2.0% (0%) of RWAs for loans secured by real estate assets. Both buffers would take effect and require full compliance from 01 February 2023 onwards. We do not expect that banks would face any difficulties in complying with these requirements. As BaFin writes in the press release, the additional capital requirements would likely be satisfied using existing excess capital at most institutions. In total, around EUR 22bn in hard core capital is to be set aside to meet the buffer requirements: EUR 17bn for the countercyclical capital buffer and EUR 5bn for the systemic risk buffer. The context behind the introduction of these measures is related, among other aspects, to the relatively solid state of the financial system during the coronavirus crisis.

...in order to maintain resilience in the banking sector

Nevertheless, the risk situation on the residential property market has increased, which can be attributed to recent dynamic price trends and growth in lending. As a result, BaFin is being forced to act in order to ensure that the financial sector remains resilient. In its decision, BaFin takes into account both analyses carried out by the European Systemic Risk Boards (ERSB) in addition to data from its Financial Stability Committee. In addition to these measures, the supervisory authority warns that lenders should proceed with caution in terms of their lending activities. In particular, they should aim to be restrictive in the case of high LTVs. In this regard, particular attention will be paid in future to the development of lending standards. In relation to credit conditions, the higher equity backing for residential real estate loans will lead to an increase here. The German Banking Industry Committee (Deutsche Kreditwirtschaft – DK) takes a critical view of the increase in the countercyclical capital buffer. In December 2021, the DK had already spoken out against any increase, pointing to the restraining impact this could have on lending, which in the midst of the current economic situation would be counter-productive, it argued.



European covered bond harmonisation: Moody's presents analysis on national implementation efforts in terms of maturity extensions and liquidity buffers

In July 2022, the EU covered bond harmonisation project will enter the home stretch. At suitable moments, we have taken the opportunity to express our unbiased view that this project is more about establishing minimum standards than any formal harmonisation of national legislative texts. One example of this would be the national implementation of the requirements relating to the mandatory introduction of the liquidity buffer in conjunction with the "optional requirement" to implement maturity extensions. Moody's has now also recently commented on this situation. While the rating agency expects that, on balance, the covered bond harmonisation project will lead to an improvement in credit quality, it also discusses differences within the frameworks of its report, which produces a varied picture when the individual case considerations are combined for each jurisdiction. This can be attributed to the potential variations in implementation approaches. For example, some jurisdictions (e.g. Germany and Slovakia) have opted to use the original maturity date of a soft bullet covered bond as the reference point for the liquidity buffer, while others (e.g. France, Italy and the Netherlands) are applying the maturity date when the repayment date is postponed (extended maturity date). Moody's also identifies significant differences in relation to the trigger events for a maturity extension – i.e. the implementation of the requirements of the covered bond directive, according to which trigger events must be explicitly defined in the legal framework. For example, the entities involved (regulator or cover pool administrator, among other parties) and trigger events (insolvency and insufficient liquidity, among other aspects) vary significantly. Moreover, Moody's highlights potential conflicts of interest for trustees and/or insolvency administrators, which could ultimately also lead to an increased degree of uncertainty. Without wanting to downplay the importance and relevance of the case-by-case considerations, we do not see the differences as a "trigger" for differentiation in the EUR benchmark segment as far as spread movements are concerned. We would justify this stance not least by citing the historical consideration of spread differences for soft and hard bullets, but also with the liquidity buffer in terms of the covered bond directive that has not yet been implemented in some jurisdictions.



Market overview SSA/Public Issuers

Author: Dr Norman Rudschuck, CIIA

Teaser: Stability Council

In today's SSA focus article, we look at the 24th meeting of the Stability Council, which took place in mid-December and in which the Stability Council noted that the German government (Bund) and the Laender Baden-Wuerttemberg, Bavaria, Berlin, Brandenburg, Bremen, Hamburg, Mecklenburg-Western Pomerania, Lower Saxony, North Rhine-Westphalia, Saarland, Saxony, Schleswig-Holstein and Thuringia will comply with the debt brake pursuant to Article 109 (3) GG and in accordance with the federal or respective state law regulations in the years of 2020, 2021 and 2022. Attentive readers will have noted the absence of two Laender, as the Stability Council also noted that Saxony-Anhalt complied with the debt brake pursuant to Article 109 (3) GG and in accordance with state law in 2020 and 2021, but that Saxony-Anhalt indicated that the draft budget for 2022 had not yet been completed. The state government intends to introduce a draft budget for 2022 to the state parliament that will comply with the requirements of the state debt brake. In turn, Hesse indicated that the State Constitutional Court of Hesse has declared that the "Hessens gute Zukunft sichern" (Securing a Good Future for Hesse) special fund established in 2020 to finance the costs incurred by the Land in combatting the effects of the COVID-crisis is not compatible with the constitution of Hesse. However, until a new regulation is adopted, no later than 31 March, the contested provisions will apply unchanged. Hesse will adjust the 2022 draft budget in line with the requirements of the State Constitutional Court and, consequently, comply with the state debt brake.

Outlook Moody's: German Laender

In recent weeks, Moody's has published various outlooks for sub-sovereigns in 2022. For us, the key report was, of course, that on the German Laender. It offers a fundamentally stable outlook for the sector following the fall in tax revenues caused by the pandemic and substantial countercyclical expenses in the past, which is also reflected in stable individual ratings. Baden-Wuerttemberg, Bavaria and Brandenburg are unchanged at Aaa. Berlin, North Rhine-Westphalia and Saxony-Anhalt are a notch lower at Aa1. Five of the six Laender have (as of 18 January) a stable outlook, only Brandenburg had to contend with a negative outlook since August 2021. Moody's bases its assessment on five thematic areas: the economic recovery will gradually lead to rising tax revenues, resulting in falling deficits. Expenditure will converge with its pre-crisis level, as the costs triggered by the pandemic will gradually peter out. Budgets will recover rapidly meaning that the Laender will largely be able to finance their investment expenditure themselves. The regional debt burden will mainly increase further this year, as the debt brake is still suspended; it will peak soon and subsequently fall. The annual funding requirement for new borrowing and the refinancing of maturing debt will decline as the economic recovery becomes stronger. Favourable market conditions will still make it easy for Laender to secure low-cost funding and consequently refinance maturing debt (long maturities expected).



2022 will not be a repeat of the bumper election year 2021 – but still thrilling

It was a bumper election year in 2021: elections to the Bundestag plus six regional parliamentary (Landtag) elections. Many elections also took place on the same Sunday last year, which will not be the case in 2022. Saarland will kick off the 2022 season on 27 March. It will be followed by Schleswig-Holstein on 8 May before the NRW goes to the polls only a week later (15 May). In the autumn, attention will turn to Lower Saxony on 9 October, when the Landtag in Hanover will be newly elected. Looking at the elections in order, SAARLD, the smallest of the German non-city states with around 1 million inhabitants, has been governed by a coalition of the CDU and SPD in the last five years. Currently, the CDU provides the Minister-President; a continuation of the coalition is definitely possible albeit with the parties' share of the vote being reversed as forecasts indicate that the SPD may become the dominant partner in the coalition. SCHHOL, the northernmost sub-sovereign with just over 3m inhabitants, has been governed by a coalition of the CDU, Greens and the FDP for the last five years. Known as the "Jamaica" coalition, these parties would certainly like to remain in government, but the SPD has been gaining ground significantly here recently. The SSW (Southern Schleswig Voters Association) is a distinctive feature of the political landscape in the far north. Following the disaster for Armin Laschet at a federal level, all eyes will be focused on NRW only a week later: there are almost 18m people living in Germany's most populous sub-sovereign. At present, there are no signs of a relaunch of the CDU/FDP government. Hendrik Wüst only took on the role of MP a few months ago. Besides the upcoming election, he still has to chair the Conference of MP's. According to political observers, he still has just four months to turn the tide. In autumn, we will be reporting on changes to the state parliament in our beautiful state capital of Hanover. Stephan Weil has been the MP for around 8m inhabitants since 2013. As a member of the SPD, he has already governed with the Greens, but is currently in coalition with the CDU. The SPD is currently indicating that it would definitely prefer a red-green coalition in future. On 13 February, the Federal Assembly will be asked to elect a new Federal President or re-elect the current incumbent. In fact, the chances of Frank-Walter Steinmeier being re-elected for a second term in office are better than ever, as things stand at present.

Provisional dates for the next Laender parliamentary (Landtag) elections (and frequency)

Baden-Wuerttemberg	Spring 2026	5 years
Bavaria	Autumn 2023	5 years
Berlin	Autumn 2026	5 years
Brandenburg	Autumn 2024	5 years
Bremen	Spring 2023	4 years
Hamburg	Spring 2025	5 years
Federal election	Autumn 2025	4 years
Hesse	Autumn 2023	5 years
Mecklenburg-Western Pomerania	Autumn 2026	5 years
Lower Saxony	09 October 2022	5 years
North Rhine-Westphalia	15 May 2022	5 years
Rhineland-Palatinate	Spring 2026	5 years
Saarland	27 March 2022	5 years
Saxony	27 March 2022 Summer 2024	5 years 5 years
		•
Saxony	Summer 2024	5 years
Saxony Saxony-Anhalt	Summer 2024 Summer 2026	5 years 5 years

Source: Bundesrat, NORD/LB Markets Strategy & Floor Research



Primary market

Having seen an action-packed start to the year, this week we have even bigger, longer deals to report. However, we have a few loose ends to tie up first to fulfil our duties as chroniclers: a ten-year bond from the SDG (Sustainable Development Goals) Housing segment was issued under the NEDWBK ticker back at the start of last week. The bond is worth EUR 1.75bn and was priced at ms -5bp. The books exceeded EUR 2.6bn and the guidance was ms -3bp area at the beginning of the book-building process. It was absolutely not our intention to omit this deal from our coverage in last week's edition. As was correctly anticipated in the previous week, NRW did not keep investors waiting long after mandating banks and got started with its Methuselah bond before 9 am on Wednesday. EUR 1.5bn changed hands for 100 years at ms +106bp. The bond was almost twice oversubscribed, with the books ultimately reaching EUR 2.8bn. It was priced one basis point tighter than guidance (ms +107bp area). The 50Y EUR swap rate is always used for such a long maturity. It was followed by the Council of Europe Development Bank (COE) from the Supras segment, which had announced a deal worth EUR 1bn (WNG, 10y). No details were disclosed regarding the order books, although the reoffer spread was fixed at ms -13bp (in line with the guidance). After NRW placed the longest deal of the year so far, we also saw the largest bond so far in 2022 in the SSA universe defined by us: CADES raised 6bn for ten years in a social bond at OAT +18bp. Here, as so often, one had to interpolate between two bonds (FRTR 0% 11/25/31 & FRTR 0% 05/25/32). According to our calculations, this equates to approx. ms +6bp. The books were filled to bursting, at EUR 26.5bn. Consequently, tightening compared with guidance (OAT +20bp area) was possible. The next deal also comes from France: Agence France Locale (AFLBNK) had a sustainability bond in mind. It featured a seven-year maturity and was ultimately worth EUR 500m. It came in at OAT +25bp, which equated to approx. ms -2bp at the relevant date. NRWBK was also out and about in the ESG segment with its ten-year bond of EUR 500m (WNG). The deal started with a guidance of ms -3bp area but narrowed by three basis points to ms -6bp in the course of orders (more than EUR 2bn) being accepted. The Canadian regions are seldom seen on the market but are always popular. However, Quebec and Ontario, in particular, always offer jumbosized deals - and this proved the case again on this occasion. Quebec, or Q, to use the shortest ticker in our coverage, raised a total of EUR 2.25bn for ten years at ms +18bp. The books finally reached EUR 4.1bn, meaning that the guidance of ms +20bp area was only short-lived. Finland's Municipality Finance Plc, which likewise opted for a ten-year maturity, is also seen rarely. It raised EUR 1bn at ms -5bp under its ticker KUNTA. Guidance started at ms -3bp area and the books grew to EUR 2.05bn. Finally, two taps should be mentioned: KFW, EUR 1bn at ms -9bp (2039 bond) and RENTEN, EUR 750m at ms -15bp (2028 bond). Last but not least, Berlin issued mandates for a 30-year deal.

Issuer	Country	Timing	ISIN	Maturity	Size	Spread	Rating	ESG
KUNTA	Nordics	17.01.	XS2435663393	10.1y	1.00bn	ms -5bp	- / Aa1 / AA+	-
Q	CA	17.01.	XS2435787283	10.0y	2.25bn	ms +18bp	AA- / Aa2 / AA-	-
NRWBK	DE	17.01.	DE000NWB0AQ0	10.0y	0.50bn	ms -6bp	AAA / Aa1 / AA	Χ
AFLBNK	FR	12.01.	FR0014007RX5	7.2y	0.50bn	ms -2bp	- / Aa3 / AA-	Χ
CADES	FR	11.01.	FR0014007RB1	10.0y	6.00bn	ms +6bp	- / Aa2 / AA	Χ
COE	SNAT	11.01.	XS2433831885	10.0y	1.00bn	ms -13bp	AA+ / Aa1 / AAA	-
NRW	DE	11.01.	DE000NRW0M92	100.0y	1.50bn	ms +106bp	AAA / Aa1 / AA	-
NEDWBK	NL	10.01.	XS2433385650	10.0y	1.75bn	ms -5bp	- / Aaa / AAA	Χ

 $Source: Bloomberg, NORD/LB\ Markets\ Strategy\ \&\ Floor\ Research\ (Rating:\ Fitch\ /\ Moody's\ /\ S\&P)$



Covered Bonds Spotlight on the EUR benchmark segment: a look at the covered bond markets in Belgium and the Netherlands

Author: Dr Frederik Kunze

Belgium and the Netherlands: promising outlook for 2022?

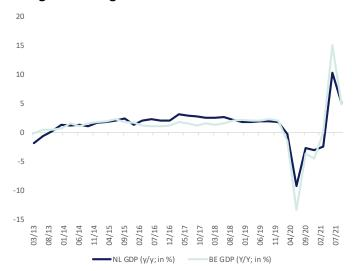
In the current issue of our weekly publication, we shall provide a compact overview of the covered bond markets in Belgium and the Netherlands. We expect significant primary market activity in 2022. The Dutch ABN AMRO has already made its first market appearance of the new year (cf. Market Overview). Initial appearances in the ESG sub-segment can also be expected with a certain degree of anticipation. In the following, we intend to highlight the current macroeconomic conditions, place the covered bond markets in a global context and briefly examine the legal framework in both jurisdictions. In addition, we will provide an overview of the currently active benchmark issuers. In doing so, we address both current structural trends and the expected implications of the EU covered bond harmonisation project. Suffice to say, then, that overall we would definitely count Belgium and the Netherlands among the most promising jurisdictions in 2022.

Macroeconomic conditions: solid fundamentals

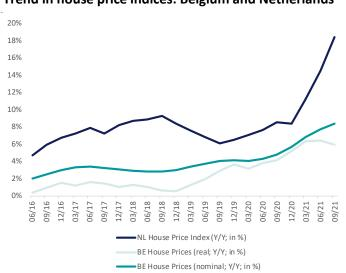
The macroeconomic environment in Belgium and the Netherlands is characterised by both the sharp slump in economic activity in the wake of the outbreak of the coronavirus crisis in spring 2020 and the subsequent strong economic recovery. The unemployment rate in the Netherlands in November 2021 of 2.7% (sa) was lower than the level shortly before the outbreak of COVID-19. For Belgium, at 5.9% (sa; also in November 2021), this time series is moving successively towards the initial level (March 2020: 4.9%). The inflationary trends in consumer prices were far more symmetrical in the two economies. Accordingly, CPI growth of 5.7% year on year was reported for the Netherlands in December 2021 (November: 5.2% Y/Y). For Belgium, the same period also saw a value of +5.7% year on year (previous month: +5.6% Y/Y). Not least as a result of the low interest rates and a supply of liquidity that can be described as more than merely adequate, there is strong upward pressure on property prices in both countries, although the increase in the Netherlands is much more rapid. This in turn is a consequence of relatively high employment as well as significant and sustained excess demand on the housing markets. Although an overheating property market does pose significant downside economic risks, we believe that the covered bond segment in the Netherlands is comfortably shielded from pronounced price setbacks - also because of the legal framework. In the case of both countries, this is due to the design of the legal frameworks at jurisdictional level as well as the contractually specified conditions of the covered bond programmes and the market standards. In both jurisdictions, there is a focus on the domestic market for residential property. Impetus for a further – albeit more modest – improvement in credit quality in Belgium and the Netherlands should also come from European covered bond harmonisation efforts.







Trend in house price indices: Belgium and Netherlands



Source: Bloomberg, NORD/LB Markets Strategy & Floor Research

Covered bond harmonisation: Belgium and the Netherlands on the home straight

Even though neither the legislative bodies in Belgium nor the responsible authorities in the Netherlands have transposed the requirements of the European Covered Bond Directive into national law on time (see <u>European Commission</u>), we do not see any significant negative implications for the covered bond market arising from this non-compliance. We would initially justify this by stating that, although adoption into national law should have taken place on 8 July 2021, application is only envisaged to be binding from 8 July 2022. We do not consider this date to be in danger at the moment. Moreover, the two jurisdictions are not or were not among those countries for which the requirements of the Covered Bond Directive resulted in an above-average need for adjustment. Both new legal frameworks are also on the home straight, so to speak. In addition, given the expected manageable adjustments to the legal framework, we would like to briefly present the two covered bond laws at this point – despite the upcoming revision – and summarise them in tabular form.

Current legal framework for Belgian covered bonds

The current legal framework for Belgian covered bonds is set out in the Banking Law of 25 April 2014 and has already been amended several times. Belgian covered bonds can be issued by credit institutions headquartered in Belgium. Credit institutions must be authorised by the National Bank of Belgium (NBB) as covered bond issuers (general authorisation as issuer). Moreover, their covered bond programmes must be approved by the NBB (specific programme licence). At programme level, a distinction is made between different covered bonds in terms of requirements: Belgian Pandbrieven (shown in the table below), which comply with the requirements under Article 129 CRR, and Belgian Covered Bonds (not considered in any more detail here), which are not Article 129 CRR-compliant but which meet the requirements of Art. 52 (4) UCITS. In addition, there is a cover pool limit, where the amount of cover assets is limited to 8% of the balance sheet according to Belgian GAAP.



Legislation overview: Belgian Pandbrieven and Geregistreerde Gedekte Obligaties

Jurisdiction	Belgium	Netherlands
Designation	Belgian Pandbrieven	Geregistreerde Gedekte Obligaties
Special law	Yes	Yes
Cover assets (incl. substitute cover assets)	Residential mortgage loans, RMBS, commercial mortgage loans, CMBS, public sector exposures; loans to banks; derivatives	No legal guideline (in practice: mort- gage loans)
Owner of the assets	Issuer	SPV
Special bank principle	No	No
Geographical scope – mortgage loans	EEA	EEA
Geographical scope – public sector loans	OECD	OECD
Loan to Value – mortgage loans limit	Private: 80% Commercial: 60%	Private: 80% Commercial: 60%
Derivatives in the cover pool	Yes	Ships: 60% Yes
Substitute assets	Yes	Yes
Substitute assets Substitute cover limit	15%	20%
Minimum OC	5% nominal	5% nominal
Asset encumbrance	8% of total assets	Case-by-case based on healthy ratio
UCITS compliant	Yes	Yes
CRD compliant	Yes	Yes
ECB eligible	Yes	Yes

Source: National laws, ECBC, NORD/LB Markets Strategy & Floor Research

Current legal framework for Dutch covered bonds

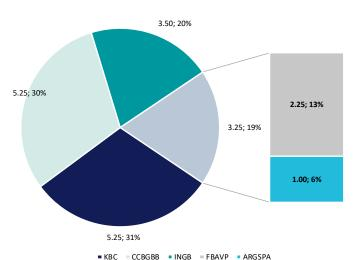
The Dutch legal framework for the issuance of covered bonds, known as Geregistreerde Gedekte Obligaties (GGO), first came into force on 1 July 2008 and has also been amended several times. GGOs may be issued by authorised banks domiciled in the Netherlands. The issuing bank must apply for registration with the Dutch Central Bank, which in turn decides that (i) the issuer and (ii) the category of the covered bonds are entered in a public register. When registering a covered bond programme with the Dutch Central Bank, specific framework parameters must be specified – including the maximum programme size, the rights and obligations of the covered bond holders, the type of cover assets and the structure of the covered bond (hard bullet, soft bullet, conditional pass through [CPT]). The Dutch covered bond legislation also provides for a restriction on the issuance of covered bonds. The central bank ensures on a case-by-case basis that there is a "healthy ratio" between the nominal value of outstanding covered bonds and the consolidated total assets of the issuing bank.



Global comparison of the Belgian and Dutch covered bond markets

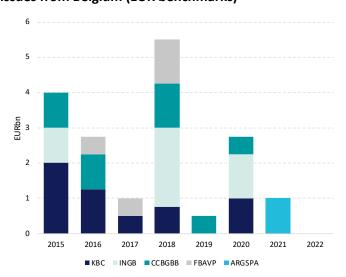
Although we clearly focus on the EUR benchmark segment in our weekly publication, we consider the annual statistics of the European Covered Bond Council (ECBC) to be a very suitable data basis for an initial quantitative or comparative classification of national covered bond markets at global level. Particularly given that retained issues have been gaining ground again in the last two calendar years, we believe it makes sense to look at the ECBC annual statistics, as these retained covered bonds have recently accounted for a significantly higher share of the outstanding volume in some jurisdictions. In this context, it should however be borne in mind that the current ECBC annual statistics refer to the reporting date of 31 December 2020, so this trend for 2021 is not yet reflected in the ECBC data. Based on currently available statistics, the Dutch covered bond market ranks eighth in terms of outstanding volume (EUR 154bn; share: 5.3%) behind Canada (EUR 168bn) and ahead of Switzerland (EUR 140bn). Belgium is in 15th place with EUR 43.5bn (share of total market: 1.5%) behind Finland (EUR 43.8bn) and ahead of Portugal (EUR 39bn). Based on issuance volumes in 2020, the Netherlands ranked sixth with a volume of EUR 44bn (share: 7.2%), while Belgium is in twelfth place with EUR 19.3bn (share: 3.4%). In the context of the above-mentioned importance of retained covered bonds, the comparatively high proportion of non-publicly place issues of EUR 16.5bn (Belgium) and EUR 37.3bn (Netherlands) should also be emphasised. Based on a different data basis (Bloomberg), we derive retained covered bonds with a volume of EUR 28.5bn (Netherlands) and EUR 1.5bn (Belgium) for 2021. In 2022, we expect retained covered bonds to also play more of a minor role in the Netherlands and Belgium, which is also reflected in our EUR benchmark issuance forecast. If there was even an unexpectedly strong reduction in ECB liquidity (keyword: TLTRO III repayments), especially in the Netherlands, the market could present itself even more strongly here than we have expected so far.

EUR benchmark segment: Belgium (EUR bn)



Source: Market data, NORD/LB Markets Strategy & Floor Research

Issues from Belgium (EUR benchmarks)





EUR benchmark issuers in Belgium: exclusively soft bullet covered bonds

The following table summarises the Belgian covered bond programmes with EUR benchmark placements. The EUR benchmark segment in Belgium consists solely of soft bullet covered bonds. The current EUR benchmark volume for Belgium amounts to EUR 17.25bn spread over 24 bonds. The share is therefore 1.9%. The most recent newcomer in Belgium in 2021 was Argenta Spaarbank, which approached investors with its EUR benchmark debut back in February and was already successfully active on the primary market again less than eight months later in September. The largest EUR benchmark issuer is KBC Bank with an outstanding volume of EUR 5.5bn, which was last active on the market in 2020. The last issues of ING Belgium and Belfius Bank also date back to 2020. Last year, only the debutant Argenta Spaarbank placed covered bonds in EUR benchmark format. Following its debut last year, the issuer is also positioning itself for appearances in the ESG format. A few days ago, Argenta Spaarbank presented its new Green Bond Framework, which is designed for the issuance of unsecured bonds as well as for the placement of covered bonds.

Overview: Belgian EUR benchmark issuers

lssuer (Link)	Cover pool volume (mEUR)	Total amount out- standing (mEUR)	ос	Programme size	Maturity type (BMK)	CB-Rating (Fitch / Moody's/ S&P)	Main region	Owner occupied
Argenta Spaarbank ¹	1,235	1,000	23.5%	EUR 7.5bn	Soft Bullet	-/-/AAA	Antwerpen 32.8%	96.3%
Belfius Bank (Mortgage)1	8,777	7,292	21.4%	EUR 10bn	Soft Bullet	AAA / - / AAA	Antwerpen 14.3%	N.A.
Belfius Bank (Public)1	1,678	1,211	39.8%	EUR 10bn	Soft Bullet	- / Aaa / AAA	Brussel 15.0%	N.A.
BNP Paribas Fortis ¹	2,94	2,250	30.8%	EUR 10bn	Soft Bullet	- / Aaa / AAA	Antwerpen 16.6%	N.A.
ING Belgium ²	11,373	7,750	46.7%	EUR 10bn	Soft Bullet	AAA / Aaa / -	Flanders 54.7%	100.0%
KBC Bank ¹	16,572 ¹	12,770 ¹	$37.4\%^{1}$	EUR 17.5bn	Soft Bullet	AAA / Aaa / -	Antwerpen 27.7%	75.5%

Source: Issuers, rating agencies, NORD/LB Markets Strategy & Floor Research

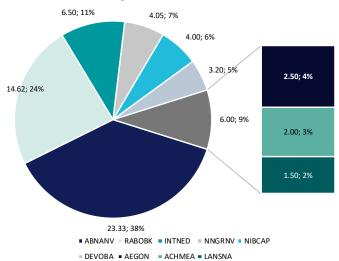
EUR benchmark issuers in the Netherlands: new soft bullet programmes in 2021

The following table summarises the Dutch covered bond programmes with EUR benchmark placements. As we explain below, the EUR benchmark segment in the Netherlands consists of both soft bullet issues and placements in CPT format. The whole EUR benchmark volume for the Netherlands currently amounts to EUR 61.70bn spread over 64 bonds. This makes the Netherlands the third-largest covered bond jurisdiction in the EUR benchmark segment after Spain (EUR 79.05bn) and ahead of Canada (EUR 62.25bn). The share of the total market is 6.8%. The largest EUR benchmark issuer, with an outstanding volume of EUR 23.33bn, is ABN AMRO, which was also the first Dutch institution to be active on the market this year. The primary covered bond market in the Netherlands was characterised by surprisingly lively activity in 2021, resulting in a positive net supply of EUR 3.85bn.

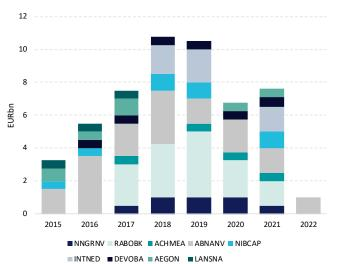
¹ Reporting month December 2021; ² Reporting month November 2021



EUR benchmark segment: Netherlands (EUR bn)



Issues from the Netherlands (EUR benchmarks)



Source: Market data, NORD/LB Markets Strategy & Floor Research

Overview: Dutch EUR benchmark issuers

Issuer (<i>Link)</i>	Cover pool volume (mEUR)	Total amount out- standing (mEUR)	ос	Programme size	Maturity type (BMK)	CB-Rating (Fitch / Moody's/ S&P)	Main region	Owner occupied
ABN AMRO	36,330	29,138	24.7%	EUR 40bn	HB and SB	AAA / Aaa / -	Noord-Holland 25.1%	100.0%
Achmea Bank	1,908	1,500	27.2%	EUR 5bn	CPT	AAA / Aaa / -	Zuid-Holland 19.9%	100.0%
AEGON Bank	567	500	13.3%	EUR 5bn	SB	-/-/AAA	Zuid-Holland 19.0%	100.0%
AEGON Bank	2,387	2,000	19.8%	EUR 5bn	CPT	-/-/AAA	Zuid-Holland 20.2%	100.0%
De Volksbank	5,213	4,390	18.7%	EUR 15bn	SB	AAA / Aaa / -	Nord-Brabant 16.0%	100.0%
ING Bank	18,121	14,614	24.0%	EUR 30bn	HB and SB	AAA / Aaa / AAA	Zuid-Holland 22.1%	100.0%
NIBC Bank	4,732	4,000	18.3%	EUR 5bn	CPT	AAA / - / AAA	Noord-Holland 23.0%	100.0%
NN Bank	1,929	1,750	10.2%	EUR 7.5bn	SB	-/-/AAA	Zuid-Holland 27.8%	100.0%
NN Bank	2,979	2,595	14.8%	EUR 5bn	CPT	-/-/AAA	Zuid-Holland 25.9%	100.0%
<u>Rabobank</u>	16,790	13,703	22.5%	EUR 25bn	SB	- / Aaa / -	Zuid-Holland 18.6%	100.0%
Van Lanschot Kempen	1,792	1,500	19.4	EUR 5bn	CPT	AAA / - / AAA	Noord-Holland 36.5%	100.0%

Source: Issuers, rating agencies, NORD/LB Markets Strategy & Floor Research

Repayment structures of benchmarks in the Netherlands

The introduction of the CPT repayment structure by NIBC Bank in 2013 was followed by four more issuers in the shape of Achmea Bank, Van Lanschot, Aegon Bank and NN Bank issuing bonds in CPT format. Consequently, the Netherlands not only has the most EUR benchmark issuers in CPT format, but also by far the most outstanding CPT benchmarks in the world. At EUR 48.7bn, the outstanding volume of soft bullet bonds is around four times higher than that of the CPT bonds (EUR 11.55bn). However, the gap is smaller when it comes to the number of issues: 41 soft bullet deals versus 23 bonds in CPT format. With NN Bank's debut soft bullet bond in June 2020 and the subsequent soft bullet launches by Achmea Bank and Aegon Bank, three institutions in the Netherlands now have outstanding EUR benchmarks featuring two different maturity structures.



Repayment structures in the Netherlands

	Soft	CPT		Soft	CPT
ABN AMRO Bank	Χ		de Volksbank	Х	
Achmea Bank	Χ	Χ	ING Bank	Х	
Aegon Bank	Χ	Χ	Nationale-Nederlanden Bank	Х	Χ
Cooperatieve Rabobank	Χ		NIBC Bank		Χ
			Van Lanschot Kempen		Χ

Source: Market data, NORD/LB Markets Strategy & Floor Research

Regulatory aspects: risk weighting and LCR classification

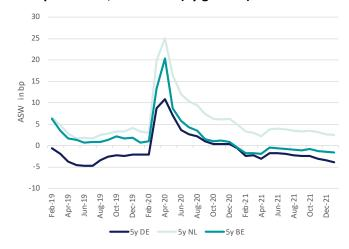
A detailed description of the derivation of the risk weight and the LCR classification can be found in our corresponding NORD/LB Covered Bond Special (last published on 8 October 2021). With regard to the EUR benchmarks from Belgium and the Netherlands, it can be said that all currently outstanding benchmarks benefit from a preferred risk weight of 10% and, in our view, should be classified as Level 1 assets in the context of LCR management. In addition, soft bullets (and hard bullets) can generally be purchased under the PEPP or APP, whereas CPT structures cannot be purchased by the Eurosystem central banks. In the context of the ECB Collateral Framework, on the other hand, CPT covered bonds and soft bullets definitely qualify as eligible collateral, although the haircuts for (retained) CPT covered bonds can be significantly higher in individual cases.

Spread development: sideways movement also for Belgium and the Netherlands

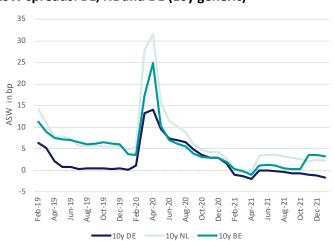
The generic spread curves for Belgium and the Netherlands basically show a sideways movement parallel to Pfandbriefe. Accordingly, modest widening of ASW spreads was also observed here at the beginning of 2021, but – analogous to the ASW spreads in most other regions – this did not continue over the rest of the year. In relation to the short-term outlook, we see – as for other jurisdictions (cf. Market Overview) – in principle the potential for pressure on spreads. A high issuance volume coupled with some uncertainty about the ECB's future course – especially with regard to the pace of CBPP3 purchases – could be responsible for sentiment-driven widening and lead some covered bond traders to adopt a wait-and-see stance. However, we see this as more of a temporary phenomenon, as a technical market analysis and fundamental data as a whole do not point to sustained widening for Belgium and the Netherlands either. Even the developments mentioned above, especially in the Dutch property market, should, in our view, not cloud the picture of solid fundamentals for covered bonds in the long term.



ASW spreads: BE, NL and DE (5y generic)



ASW spreads: BE, NL and DE (10y generic)



Source: Bloomberg, NORD/LB Markets Strategy & Floor Research

Conclusion

The covered bond markets in Belgium and the Netherlands are already characterised by solid framework conditions, even by international standards, due to both the legal framework and the fundamentals. In the Netherlands, a trend towards soft bullet programmes can be observed. In our opinion, this is partly but not exclusively due to the fact that it is no longer possible to purchase CPT covered bonds under the CBPP3. We expect a less pronounced focus on retained covered bonds by some issuers compared with previous years, which is linked to the fact that the ECB is not reviving the extremely attractive conditions for longer-term refinancing operations. All in all, publicly placed EUR benchmarks from Belgium and the Netherlands should play a pretty significant role in 2022. According to our current assessment, the delayed implementation of covered bond harmonisation should not have any acute disruptive potential for spreads here. We see the presentation of the new Green Bond Framework of Argenta Spaarbank as anecdotal evidence that supports the theory of growing significance of the ESG segment in Belgium too (and the Netherlands). In our view, the fact that the property sector combined with (green) covered bonds may represent a natural constellation, especially for the refinancing of green assets, is also true for Belgium and the Netherlands.



SSA/Public Issuers 24th meeting of the Stability Council (Dec. 2021)

Author: Dr Norman Rudschuck, CIIA

Foreword on the Stability Council and the economic situation

On 10 December 2021, the Stability Council convened for its 24th meeting. The meeting was chaired by Lutz Lienenkämper, Finance Minister of North Rhine-Westphalia, and Christian Lindner, the new Federal Minister of Finance. The Stability Council is a joint body operated by the federal government (Bund) and federal states (German Laender). The establishment of the Stability Council can be traced back to the Federalism Reform II (Foederalismusreform II), since which time its existence has been governed by Article 109a of the Basic Law (GG). The impacts of the coronavirus crisis are still clearly reflected in the financial situations of both Bund and Laender despite the improvements in the economic outlook in the meantime. The containment of the pandemic and the investment required in digitalisation and transforming the economy to achieve climate neutrality are, in the opinion of the Stability Council, crucial to a sustained, robust economic recovery. The federal government forecasts growth in nominal gross domestic product (GDP) of +6.4% for 2022 and an increase of +3.3% for 2023. In the medium term, average annual growth of +2.6% is expected from 2024 to 2026.

Reduction in the structural deficit by 2025

In terms of the public budget, the Stability Council is expecting a structural deficit of 3.5% of GDP for 2021. Looking forward, assuming the economic recovery expected by the federal government materialises, it is forecasting a reduction in the structural deficit. The European medium-term budgetary target — a maximum structural deficit in the overall public budget of 0.5% of GDP — is not expected to be met again until 2024: the Council expects higher structural deficits in 2022 and 2023. In the opinion of the Stability Council, these are permissible due to the European exemption clause and regulatory requirements of European budgetary monitoring to reduce the structural deficit. A surplus of 0.5% of GDP is expected for 2025. It should also be noted that non-quantified measures in the new federal government's coalition agreement have not been taken into account.

Debt brake compliance check

In its 24th meeting, the Stability Council continued to monitor the debt brake pursuant to Article 109 (3) GG. Taking into account the exceptional situation, both Bund and Laender will, in accordance with the federal or respective state law regulations, comply with the debt brake in 2020, 2021 and 2022, as this has been suspended. The exception for 2022 is Saxony-Anhalt, as it is currently in process of preparing its budget. Consequently, there are no complaints. The Stability Council is of the view that the Covid-19 pandemic will continue to constitute a natural disaster/unusual emergency situation as set out in Article 109 GG.



Stability Council review on the basis of individual stability reports

As part of its regular budgetary monitoring procedures, the Stability Council reviewed the budgetary situation of both Bund and Laender on the basis of their stability reports. The restructuring programmes agreed in December 2017 with the Laender of Bremen and Saarland expired last year. According to the stability report, there are indications (based on key metrics) of an impending budgetary emergency for Bremen once again. In this respect, the Stability Council will set up an Evaluation Committee to determine whether there is such an impending emergency in Bremen. The Stability Council will discuss the results of its investigations during its next meeting (June 2022). There were no indications of an impending budgetary emergency in any other Laender, including Saarland.

Number of anomalies at a historic low

The number of anomalies decreased by one year on year to stand at 16. The peak value of 29 anomalies was registered in 2011, the lowest number of anomalies, also 16, was determined in 2019. The current number of anomalies has therefore reached its historic low despite the crisis. The Stability Council identifies an anomaly as soon as one of the relevant key metrics (budget balance, credit financing ratio, interest/tax ratio, debt level) in one of the analysis periods (1. Current situation = last two financial years and current financial year; 2. Planning = financial planning of the coming years) breaches the permissible limit several times. Since 2020, an updated system to assess the budgetary situations has been used. Details on the new version can be accessed here. Information on the function of the Stability Council, its key metrics and unchanged definitions is available in the current version of our NORD/LB Issuer Guide Deutsche Bundeslaender 2021.

Anomalies identified by the Stability Council

	Budget	Budget balance Credit finan		ncing ratio	cing ratio Interest-tax ratio			Debt level	
	Current	Planning	Current	Planning	Current	Planning	Current	Planning	
Baden-Wuerttemberg	No	No	No	No	No	No	No	No	
Bavaria	No	No	No	No	No	No	No	No	
Brandenburg	Yes	No	Yes	No	No	No	No	No	
Hesse	No	No	No	No	No	No	No	No	
Mecklenburg-Western Pomerania	No	No	No	No	No	No	No	No	
Lower Saxony	No	No	No	No	No	No	No	No	
North Rhine-Westphalia	No	No	No	No	No	No	No	No	
Rhineland-Palatinate	No	No	No	No	No	No	No	No	
Saarland	No	No	No	No	Yes	Yes	Yes	Yes	
Saxony	No	No	No	No	No	No	No	No	
Saxony-Anhalt	No	No	No	No	No	No	No	No	
Schleswig-Holstein	No	No	No	No	No	No	Yes	Yes	
Thuringia	No	No	No	No	No	No	No	No	
Berlin	No	No	No	No	Yes	No	No	No	
Bremen	Yes	Yes	Yes	No	Yes	Yes	Yes	Yes	
Hamburg	No	No	No	No	No	No	No	No	

Source: Stability Council, NORD/LB Markets Strategy & Floor Research



Structural net lending/borrowing in EUR per capita

	Cur	Current		Limit		Financial	planning		Limit
	2019	2020	2021	violations	2022	2023	2024	2025	violations
Baden-Wuerttemberg	333	-484	-175	No	-137	133	163	-	No
Bavaria	18	-433	-977	No	-94	-91	-57	-	No
Brandenburg	-382	-576	-1,222	Yes	-715	-245	-81	9	No
Hesse	283	-398	-410	No	-273	-141	9	60	No
Mecklenburg-Western Pomer	82	-1,806	-198	No	8	-9	58	146	No
Lower Saxony	178	-609	-194	No	-76	-52	-10	14	No
North Rhine-Westphalia	121	-651	-311	No	-238	-30	21	36	No
Rhineland-Palatinate	249	-310	-317	No	-206	-94	15	-	No
Saarland	-176	-210	-411	No	-276	115	140	142	No
Saxony	220	-378	-469	No	-316	271	356	419	No
Saxony-Anhalt	97	-384	-40	No	-616	-548	-473	-	No
Schleswig-Holstein	43	-50	-504	No	-291	-257	-156	-68	No
Thuringia	231	-498	-748	No	101	149	179	-	No
Berlin	304	-194	-1,013	No	-453	-438	195	206	No
Bremen	-133	-568	-1,989	Yes	-1,080	-884	-326	-159	Yes
Hamburg	810	-167	-925	No	-651	-238	-287	-	No
Laender average*	163	-492	-503		-332	-147	-16	81	
Threshold (universal)	-37	-692	-703		-753	-753	-753	-753	

^{*} The Laender average from 2022 was determined using estimates. Red = Violation of permitted threshold values; several times = value exceeded Source: Stability Council, NORD/LB Markets Strategy & Floor Research

Credit financing ratio in %

3	Cur	rent	Target	Limit		Financial	planning		Limit
	2019	2020	Target 2021	violations	2022	2023	2024	2025	violations
Baden-Wuerttemberg	-3.2	18.0	5.8	No	-2.3	-1.6	-2.3	-	No
Bavaria	-0.5	10.3	34.4	No	-0.4	-0.3	-1.1	-	No
Brandenburg	5.9	10.4	21.7	Yes	1.3	1.6	0.8	0.6	No
Hesse	-1.9	7.0	8.2	No	4.8	2.1	-1.8	-1.8	No
Mecklenburg-Western Pomer	-1.4	21.8	-1.4	No	-1.4	-1.4	-1.4	-3.0	No
Lower Saxony	0.6	19.6	3.1	No	0.6	0.3	-0.1	-0.5	No
North Rhine-Westphalia	-0.3	10.3	6.2	No	4.8	-0.1	-0.3	-0.6	No
Rhineland-Palatinate	-2.1	7.1	6.4	No	3.9	1.6	-0.5	-	No
Saarland	6.4	5.9	8.6	No	5.8	-1.3	-1.8	-1.8	No
Saxony	-4.9	4.1	5.7	No	2.3	-5.5	-7.2	-8.2	No
Saxony-Anhalt	0.7	5.7	-4.0	No	-2.5	-2.7	-2.8	-	No
Schleswig-Holstein	-0.3	39.4	1.4	No	-0.1	0.8	-0.4	-0.7	No
Thuringia	-0.7	9.8	3.6	No	-2.9	-4.3	-4.3	-	No
Berlin	-2.4	17.4	0.0	No	2.0	0.2	-1.1	-1.1	No
Bremen	4.4	6.9	17.9	Yes	10.4	8.8	3.3	1.8	No
Hamburg	-7.6	9.6	15.2	No	9.5	6.5	7.2	-	No
Laender average*	-1.2	12.9	11.4		2.2	0.3	-0.9	-1.5	
Threshold (universal)	1.8	15.9	14.4		16.4	16.4	16.4	16.4	

^{*} The Laender average from 2022 was determined using estimates. Red = Violation of permitted threshold values; several times = value exceeded Source: Stability Council, NORD/LB Markets Strategy & Floor Research



Interest/tax ratio in %

	Current Target		Target	Limit	Financial planning				Limit
	2019	2020	2021	violations	2022	2023	2024	2025	violations
Baden-Wuerttemberg	3.1	3.0	4.3	No	3.2	3.2	3.1	-	No
Bavaria	1.1	1.0	1.1	No	1.0	1.0	1.1	-	No
Brandenburg	2.8	2.2	3.0	No	2.3	2.7	2.7	2.9	No
Hesse	3.9	4.0	3.9	No	3.5	3.5	3.4	3.4	No
Mecklenburg-Western Pomer	3.2	3.4	3.1	No	2.8	3.5	2.9	2.9	No
Lower Saxony	3.4	2.2	4.0	No	3.6	3.5	3.3	3.3	No
North Rhine-Westphalia	3.1	2.2	2.9	No	2.2	2.3	2.8	3.0	No
Rhineland-Palatinate	3.2	2.6	3.0	No	2.8	2.6	2.4	-	No
Saarland	8.5	8.0	8.4	Yes	8.3	7.1	6.9	6.9	Yes
Saxony	0.8	0.2	0.5	No	0.4	0.4	0.5	0.6	No
Saxony-Anhalt	4.1	3.9	3.7	No	4.2	4.1	4.0	-	No
Schleswig-Holstein	3.9	3.1	4.3	No	3.5	4.3	5.0	5.3	No
Thuringia	3.8	3.5	4.2	No	3.8	3.6	3.4	-	No
Berlin	4.8	4.3	4.9	Yes	4.4	4.1	4.0	3.8	No
Bremen	13.4	14.2	13.8	Yes	12.6	11.6	10.9	10.4	Yes
Hamburg	3.4	3.4	3.6	No	2.9	2.9	2.9	-	No
Laender average*	3.2	2.7	3.4		3.8	3.8	3.7	4.3	
Threshold (non-city states)	4.5	3.8	4.7		5.7	5.7	5.7	5.7	
Threshold (city states)	4.8	4.1	5.1		6.1	6.1	6.1	6.1	

^{*} The Laender average from 2022 was determined using estimates. Red = Violation of permitted threshold values; several times = value exceeded Source: Stability Council, NORD/LB Markets Strategy & Floor Research

Debt level in EUR per capita

	Current		Target	Limit		Financial	planning		Limit
	2019	2020	2021	violations	2022	2023	2024	2025	violations
Baden-Wuerttemberg	4,063	5,042	5,374	No	5,332	5,332	5,302	-	No
Bavaria	2,056	2,597	5,004	No	5,000	4,996	4,954	-	No
Brandenburg	6,085	6,699	7,990	No	8,064	8,140	8,171	8,192	No
Hesse	6,395	7,211	7,661	No	7,944	8,095	8,047	7,999	No
Mecklenburg-Western Pomer	5,833	7,603	7,603	No	7,603	7,603	7,603	7,514	No
Lower Saxony	7,581	8,595	8,735	No	8,763	8,777	8,775	8,752	No
North Rhine-Westphalia	7,959	8,649	8,959	No	9,215	9,215	9,204	9,176	No
Rhineland-Palatinate	7,400	7,900	8,209	No	8,404	8,487	8,462	-	No
Saarland	14,125	14,772	15,357	Yes	15,657	15,633	15,655	15,734	Yes
Saxony	2,658	3,033	3,523	No	3,836	3,764	3,615	3,420	No
Saxony-Anhalt	9,071	9,462	9,416	No	9,370	9,325	9,279	-	No
Schleswig-Holstein	9,846	10,331	10,520	Yes	10,672	10,855	10,979	11,101	Yes
Thuringia	6,801	7,029	7,165	No	6,959	6,750	6,538	-	No
Berlin	14,812	16,329	16,329	No	16,534	16,579	16,505	16,431	No
Bremen	29,446	31,646	33,515	Yes	34,466	35,292	35,545	35,647	Yes
Hamburg	12,624	13,552	15,197	No	16,062	16,621	17,271	-	No
Laender average*	6,689	7,454	8,122		10,868	10,967	10,994	12,397	
Threshold (non-city states)	8,696	9,690	10,558		10,658	10,758	10,858	10,958	
Threshold (city states)	14,715	16,398	17,868		17,968	18,068	18,168	18,268	

^{*} The Laender average from 2021 was determined using estimates. Red = Violation of permitted threshold values; several times = value exceeded Source: Stability Council, NORD/LB Markets Strategy & Floor Research



Bremen: potential impending budgetary emergency

Together with Saarland, Bremen has also been undergoing a restructuring programme since 2011, which expired at the end of 2020. As mentioned previously, the stability report (based on key metrics) indicates an impending budgetary emergency for Bremen, in response to which an Evaluation Committee was established. This Evaluation Committee takes place at the level of state secretaries and will verify whether there is an impending emergency budgetary situation in Bremen by the next meeting of the Stability Council (June 2022). If it decides that this is the case, Bremen will have to launch a new restructuring programme pursuant to Section 5 (1) of the Stability Council Act (Stabilitätsratsgesetz) in consultation with the Stability Council. A restructuring programme usually lasts five years and includes targets for cutting annual net borrowing in stages and suitable restructuring measures. The Senate in Bremen takes the view that launching a new restructuring programme is not helpful. It justifies this, firstly, by questioning whether the key metrics are currently comparable and, secondly, by the current pandemic and the emergency situation applied to the 2021 budget, which it would like to be extended to the 2022/23 budget. Therefore, according to the Senate in Bremen, it would not be possible to agree any specific restructuring targets due to the uncertainty associated with the emergency situation.

Lower Saxony: balanced budget and stable debt level

And how is our major shareholder faring? Lower Saxony has not exceeded the threshold value for any of the key figures taken into account by the Stability Council and is therefore again not required to undergo restructuring. Accordingly, no anomalies have again been recorded for Lower Saxony — even when taking account of the emergency pandemic situation. Due to solid budget management in recent years, Lower Saxony will be able to navigate the challenges presented by the coronavirus pandemic. The current situation proves that its ability to act remains unaffected by the introduction of the debt brake. In line with current budget and financial planning, the structural financial deficits in Lower Saxony will decrease up to 2024. From 2025, a structural financial surplus should be achieved again.

Implementation of the Budgetary Frameworks Directive (Directive 2011/85/EU)

With immediate effect, the following items will always be published in the autumn:

- Presentation of the new measures contained in the projection by the BMF and their medium-term financial impacts.
- Presentation of a scenario, based on no changes in policy, which shows how the projection would develop without these measures for the state as a whole and for the levels (Bund, Laender, local authorities and social insurance).
- Estimate of the impact of the new measures on the long-term viability of public finances.

Conclusion

The 24th meeting of the Stability Council was dominated by the impacts of the coronavirus crisis. Since its first meeting in April 2010, the financial situation of the German Laender has steadily improved. This is evident from the decreasing number of anomalies and/or limit violations identified by the Stability Council. The meeting in 2011 identified 29 anomalies, whereas the latest figure for 2021 equalled the record low seen in 2019 of just 16 anomalies despite the onset of the pandemic. By and large, it is clear that the trend is positive. Bremen is the only Land where there are indications of an impending budgetary emergency. The Evaluation Committee established by the Stability Council will investigate whether this is the case before the next meeting in June 2022.

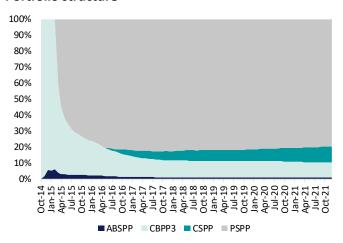


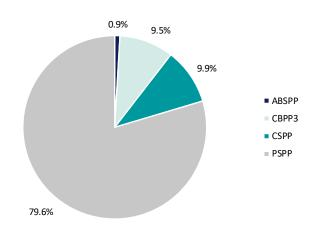
ECB tracker

Asset Purchase Programme (APP)

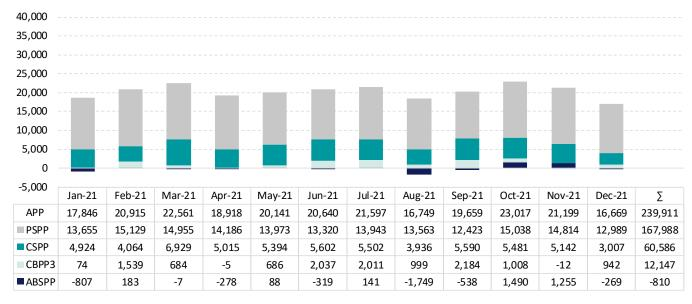
	ABSPP	СВРР3	CSPP	PSPP	APP
Nov-21	28,757	297,586	307,026	2,479,130	3,112,499
Dec-21	28,477	298,167	309,676	2,487,136	3,123,456
Δ	-269	+942	+3,007	+12,989	+16,669

Portfolio structure





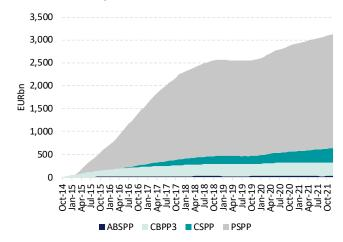
Monthly net purchases (in EURm)



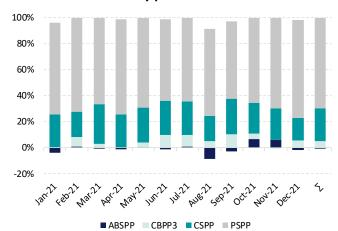
Source: ECB, NORD/LB Markets Strategy & Floor Research



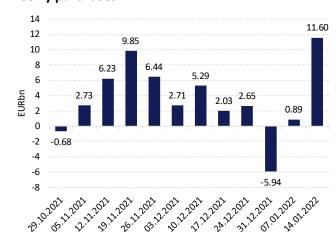
Portfolio development



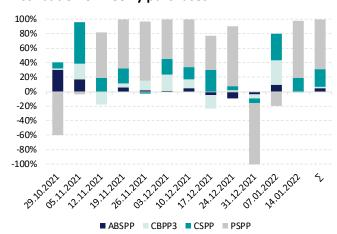
Distribution of monthly purchases



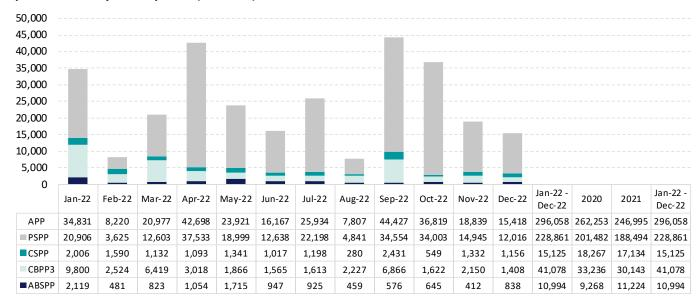
Weekly purchases



Distribution of weekly purchases



Expected monthly redemptions (in EURm)

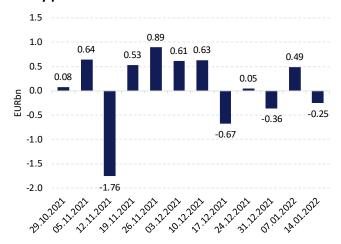


Source: ECB, Bloomberg, NORD/LB Markets Strategy & Floor Research

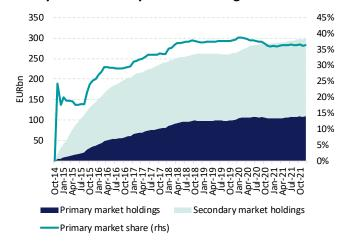


Covered Bond Purchase Programme 3 (CBPP3)

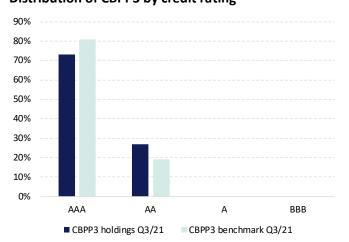
Weekly purchases



Primary and secondary market holdings

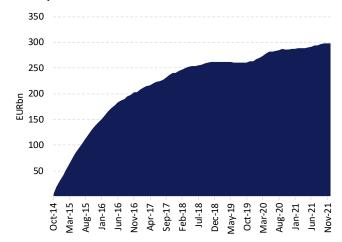


Distribution of CBPP3 by credit rating

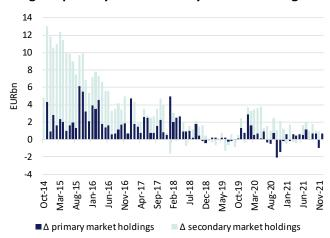


Source: ECB, Bloomberg, NORD/LB Markets Strategy & Floor Research

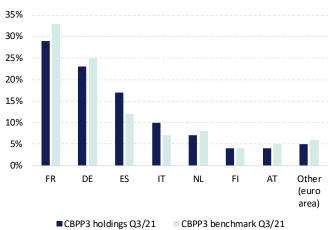
Development of CBPP3 volume



Change of primary and secondary market holdings



Distribution of CBPP3 by country of risk



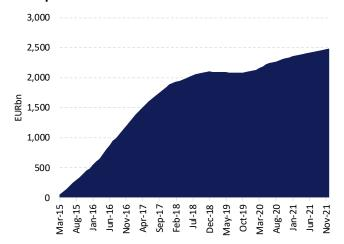


Public Sector Purchase Programme (PSPP)

Weekly purchases



Development of PSPP volume



Overall distribution of PSPP buying at month-end

Jurisdiction	Adjusted distribution key ¹	Purchases (EURm)	Expected purchases (EURm) ²	Difference (EURm)	Avg. time to maturity ³ (in years)	Market average ³ (in years) ³	Difference (in years)
AT	2.7%	72,409	71,067	1,342	7.5	7.6	-0.1
BE	3.4%	91,027	88,460	2,567	8.0	10.2	-2.2
CY	0.2%	4,144	5,225	-1,081	9.9	8.8	1.1
DE	24.3%	634,814	640,071	-5,257	6.6	7.6	-1.0
EE	0.3%	408	6,840	-6,432	9.2	7.5	1.7
ES	11.0%	305,333	289,536	15,797	8.0	8.4	-0.4
FI	1.7%	41,170	44,600	-3,430	6.9	7.7	-0.8
FR	18.8%	516,032	495,913	20,119	7.2	8.1	-0.9
GR	0.0%	0	0	0	0.0	0.0	0.0
IE	1.6%	41,029	41,116	-87	8.5	10.1	-1.6
IT	15.7%	429,415	412,490	16,925	7.1	7.9	-0.8
LT	0.5%	5,493	14,053	-8,560	10.2	10.6	-0.4
LU	0.3%	3,870	7,998	-4,128	5.6	7.2	-1.7
LV	0.4%	3,344	9,461	-6,117	11.3	10.4	0.9
MT	0.1%	1,362	2,547	-1,185	9.5	9.2	0.3
NL	5.4%	126,966	142,294	-15,328	7.7	9.0	-1.4
PT	2.2%	51,035	56,829	-5,794	7.0	7.2	-0.2
SI	0.4%	10,349	11,691	-1,342	9.9	10.2	-0.3
SK	1.1%	17,034	27,807	-10,773	8.2	8.3	-0.1
SNAT	10.0%	275,874	263,111	12,763	7.7	8.9	-1.2
Total / Avg.	100.0%	2,631,107	2,631,107	0	7.3	8.2	-0.9

 $^{^{\}rm 1}$ Based on the ECB capital key, adjusted to include supras and the disqualification of Greece

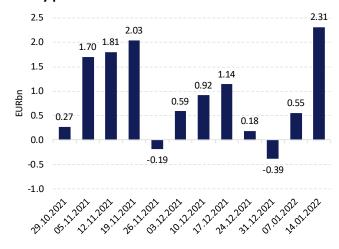
 $^{^{\}rm 2}$ Based on the adjusted distribution key

³ Weighted average time to maturity of the bonds eligible for purchasing under the PSPP (semi-annual data, Q1/2021) Source: ECB, NORD/LB Markets Strategy & Floor Research

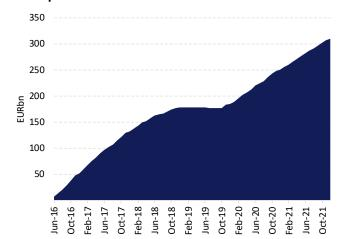


Corporate Sector Purchase Programme (CSPP)

Weekly purchases

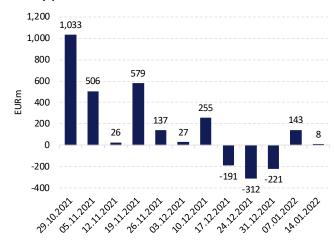


Development of CSPP volume



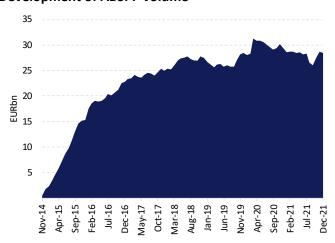
Asset-Backed Securities Purchase Programme (ABSPP)

Weekly purchases



Source: ECB, Bloomberg, NORD/LB Markets Strategy & Floor Research

Development of ABSPP volume





Pandemic Emergency Purchase Programme (PEPP)

Holdings (in EURm)

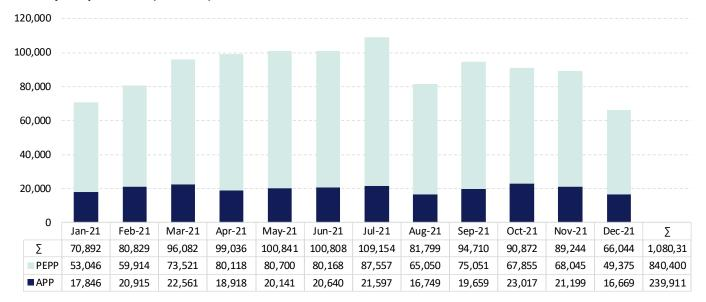
Volume already invested (in EURbn)

	PEPP											
Nov-21	1,548,190					86.7	%				13.3	%
Dec-21	1,597,565											
Δ	+49,375	0	185	370	555	740	925	1,110	1,295	1,480	1,665	1,850

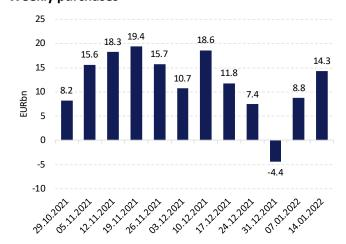
Estimated portfolio development

Assumed pace of purchases	Weekly net purchase volume	PEPP limit hit in
Average weekly net purchase volume so far	EUR 17.1bn	14 weeks (22.04.2022)

Monthly net purchases (in EURm)

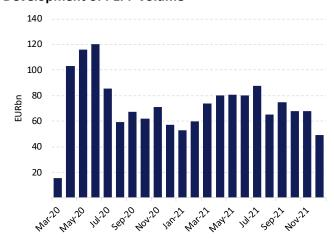


Weekly purchases



Source: ECB, Bloomberg, NORD/LB Markets Strategy & Floor Research

Development of PEPP volume

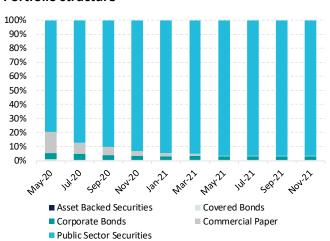


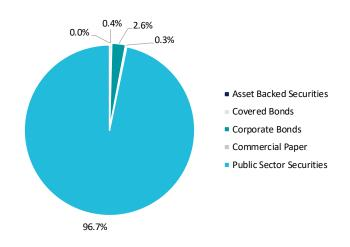


Holdings under the PEPP (in EURm)

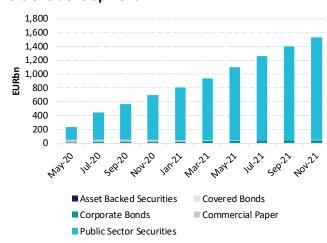
	Asset-backed Securities	Covered Bonds	Corporate Bonds	Commercial Paper	Public Sector Securities	PEPP
Sep-21	0	6,079	37,139	3,314	1,353,076	1,399,609
Nov-21	0	6,079	39,871	4,032	1,485,567	1,535,549
Δ	0	0	+2,732	+717	+132,491	+135,940

Portfolio structure

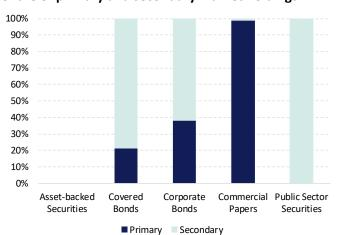




Portfolio development



Share of primary and secondary market holdings



Breakdown of private sector securities under the PEPP

Nov-21	Asset-backed securities		Covered bonds		Corpora	ite bonds	Commercial paper	
	Primary	Secondary	Primary	Secondary	Primary	Secondary	Primary	Secondary
Holdings in EURm	0	0	1,298	4,781	15,101	24,770	3,989	43
Share	0.0%	0.0%	21.4%	78.7%	37.9%	62.1%	98.9%	1.1%

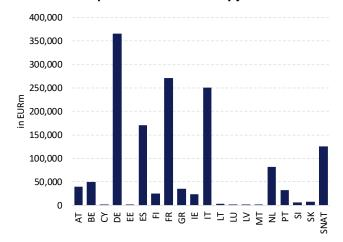
Source: ECB, Bloomberg, NORD/LB Markets Strategy & Floor Research



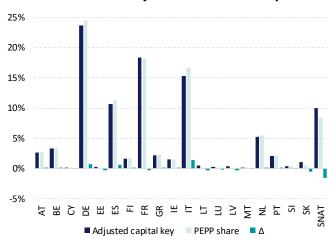
Breakdown of public sector securities under the PEPP

Jurisdiction	Holdings (in EURm)	Adj. distribution key ¹	PEPP share	Deviations from the adj. distribution key²	ø time to maturity (in years)	Market average ³ (in years)	Difference (in years)
AT	40,331	2.6%	2.7%	0.1%	8.4	7.0	1.3
BE	50,666	3.3%	3.4%	0.1%	6.7	9.1	-2.4
CY	2,418	0.2%	0.2%	0.0%	8.7	8.1	0.6
DE	366,630	23.7%	24.5%	0.7%	6.2	6.8	-0.6
EE	256	0.3%	0.0%	-0.2%	8.5	6.8	1.7
ES	170,306	10.7%	11.4%	0.6%	8.0	7.6	0.4
FI	25,499	1.7%	1.7%	0.0%	7.1	7.4	-0.3
FR	271,410	18.4%	18.1%	-0.3%	8.2	7.5	0.7
GR	34,935	2.2%	2.3%	0.1%	8.9	9.6	-0.7
IE	23,549	1.5%	1.6%	0.0%	8.8	9.1	-0.3
IT	250,889	15.3%	16.7%	1.5%	7.1	6.9	0.2
LT	2,939	0.5%	0.2%	-0.3%	11.0	10.1	0.9
LU	1,904	0.3%	0.1%	-0.2%	6.5	6.1	0.4
LV	1,625	0.4%	0.1%	-0.2%	9.5	9.2	0.3
MT	480	0.1%	0.0%	-0.1%	10.8	9.1	1.7
NL	81,494	5.3%	5.4%	0.2%	7.4	8.6	-1.2
PT	33,097	2.1%	2.2%	0.1%	6.8	7.2	-0.4
SI	6,143	0.4%	0.4%	0.0%	9.4	9.2	0.1
SK	7,262	1.0%	0.5%	-0.5%	7.5	8.5	-1.0
SNAT	126,308	10.0%	8.4%	-1.6%	10.5	8.5	2.0
Total / Avg.	1,498,141	100.0%	100.0%	0.0%	7.6	7.5	0.1

Distribution of public sector assets by jurisdiction



Deviations from the adjusted distribution key



 $^{^{\}mathrm{1}}$ Based on the ECB capital key, adjusted to include supras $^{\mathrm{2}}$ Based on the adjusted distribution key

Source: ECB, Bloomberg, NORD/LB Markets Strategy & Floor Research

 $^{^{\}rm 3}$ Weighted average time to maturity of the bonds eligible for purchasing under the PEPP

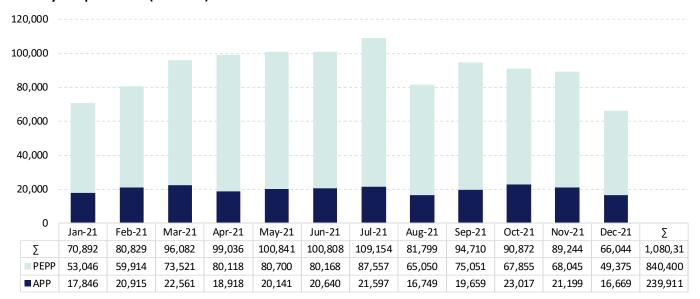


Aggregated purchase activity under APP and PEPP

Holdings (in EURm)

	APP	PEPP	APP & PEPP
Nov-21	3,112,499	1,548,190	4,660,689
Dec-21	3,123,456	1,597,565	4,721,021
Δ	+16,669	+49,375	+66,044

Monthly net purchases (in EURm)

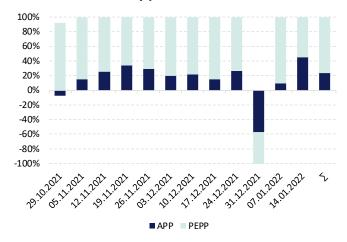


Weekly purchases



Source: ECB, Bloomberg, NORD/LB Markets Strategy & Floor Research

Distribution of weekly purchases



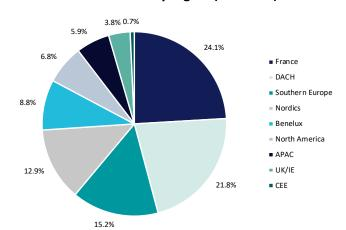


Charts & Figures Covered Bonds

EUR benchmark volume by country (in EURbn)

126.5; 13.9% ■ FR 219.2; 24.1% ■ DE 29.6: 3.2% ES 30.9; 3.4% ■ CA 34.5; 3.8% NL ■ IT 51.0; 5.6% ■ NO AT ■ GB 53.4: 5.9% 162.6; 17.9% ■ SE Others 61.7; 6.8% 62.3; 6.8% 79.0; 8.7%

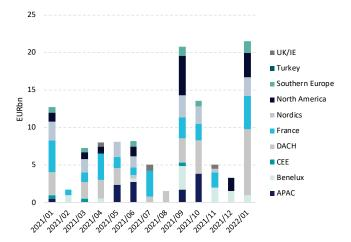
EUR benchmark volume by region (in EURbn)



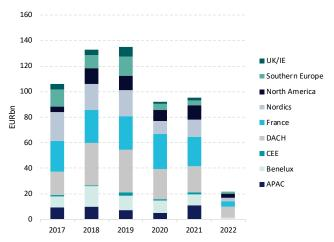
Top-10 jurisdictions

Rank	Country	Amount outst. (EURbn)	No. of BMKs	There of ESG BMKs	Avg.	Avg. initial maturity	Avg. mod. Duration	Avg. coupon (in %)
	ED	240.2	240	4.4	(EURbn)	(in years)	(in years)	
1	FR	219.2	210	11	0.93	10.2	5.7	0.85
2	DE	162.6	239	16	0.62	8.4	4.6	0.41
3	ES	79.0	64	4	1.13	11.7	3.6	1.82
4	CA	62.3	53	0	1.14	6.1	3.2	0.22
5	NL	61.7	64	0	0.91	11.7	7.8	0.71
6	IT	53.4	63	1	0.82	9.2	4.2	1.27
7	NO	51.0	59	9	0.86	7.4	4.0	0.38
8	AT	34.5	63	2	0.54	9.9	6.3	0.58
9	GB	30.9	37	1	0.86	8.5	3.5	0.91
10	SE	29.6	36	0	0.82	7.6	3.4	0.41

EUR benchmark issue volume by month



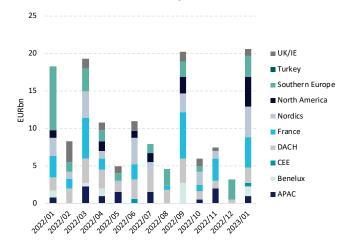
EUR benchmark issue volume by year



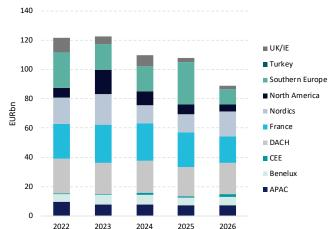
Source: Market data, Bloomberg, NORD/LB Markets Strategy & Floor Research



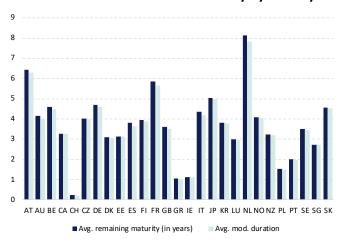
EUR benchmark maturities by month



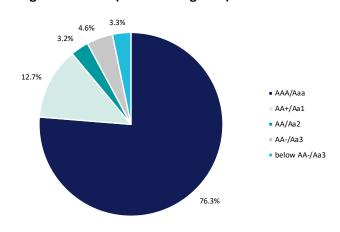
EUR benchmark maturities by year



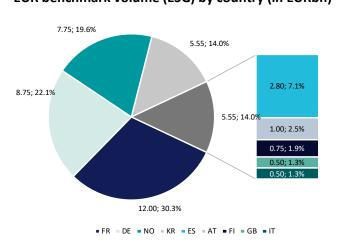
Modified duration and time to maturity by country



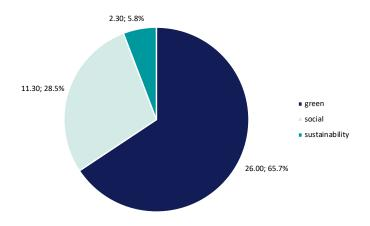
Rating distribution (volume weighted)



EUR benchmark volume (ESG) by country (in EURbn)



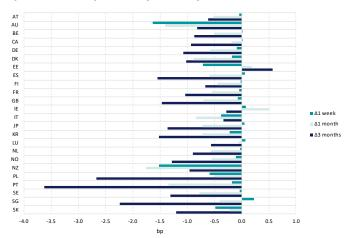
EUR benchmark volume (ESG) by type (in EURbn)



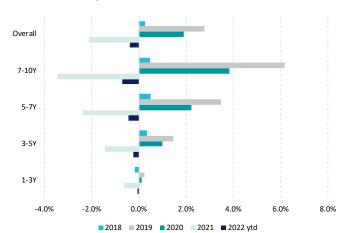
Source: Market data, Bloomberg, NORD/LB Markets Strategy & Floor Research



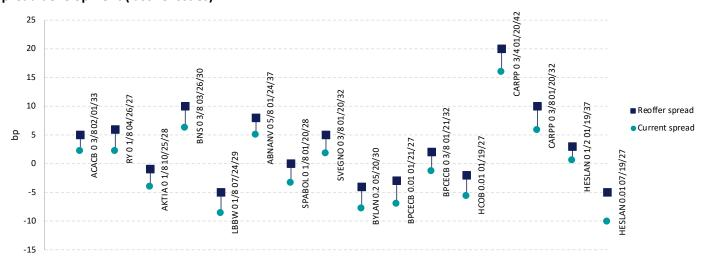
Spread development by country



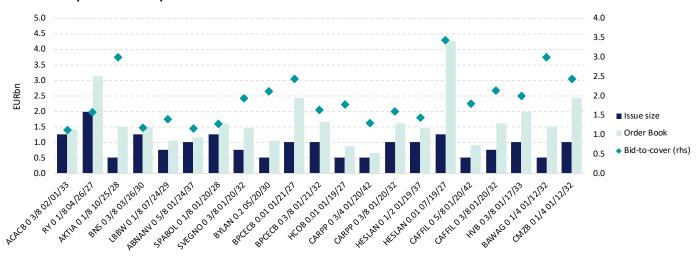
Covered bond performance (Total return)



Spread development (last 15 issues)



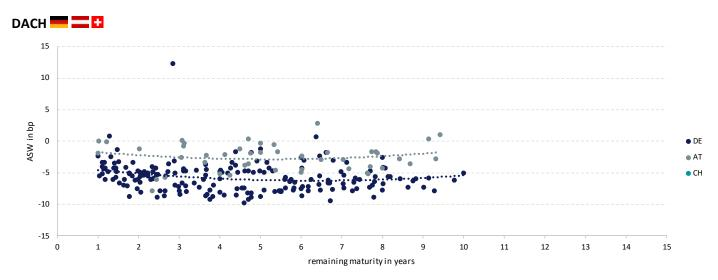
Order books (last 15 issues)

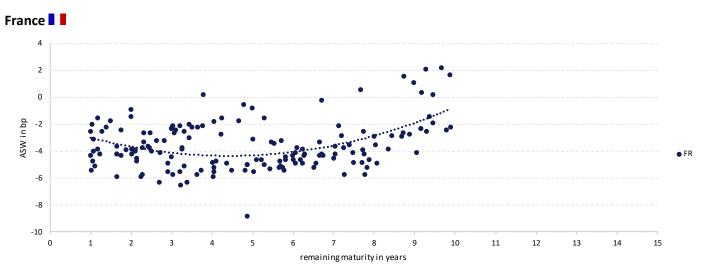


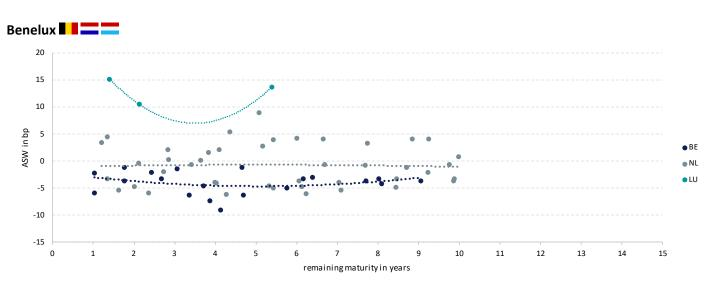
Source: Market data, Bloomberg, NORD/LB Markets Strategy & Floor Research



Spread overview¹

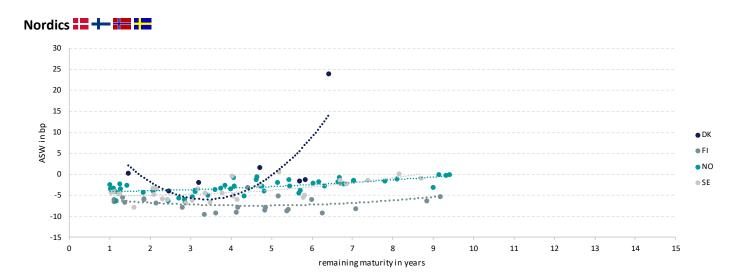


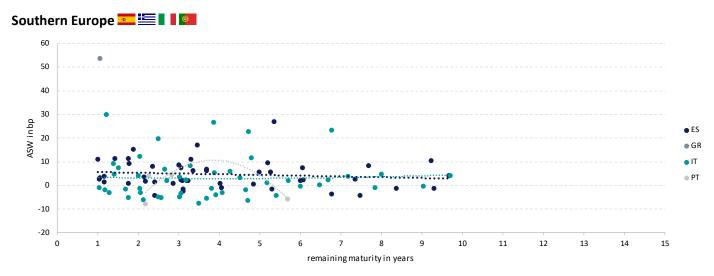


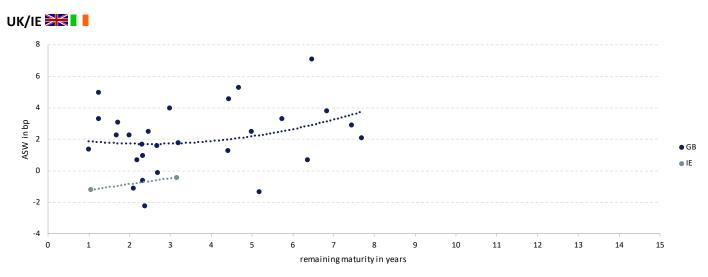


Source: Market data, Bloomberg, NORD/LB Markets Strategy & Floor Research 1 Time to maturity $1 \le y \le 15$



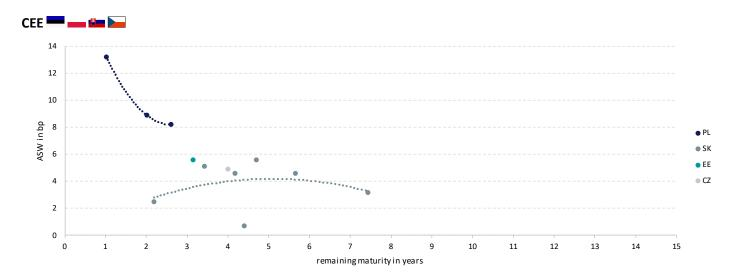


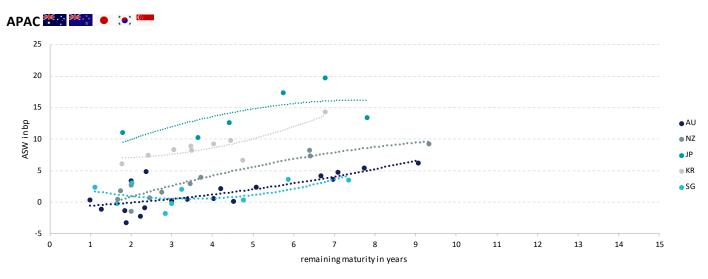


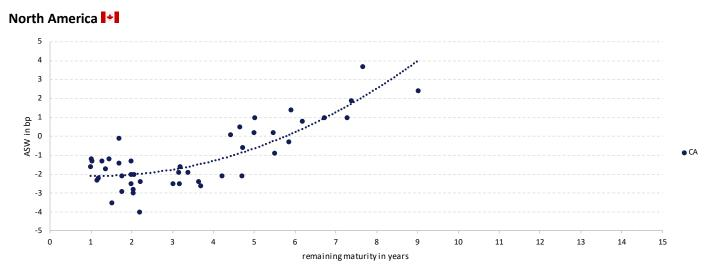


Source: Market data, Bloomberg, NORD/LB Markets Strategy & Floor Research







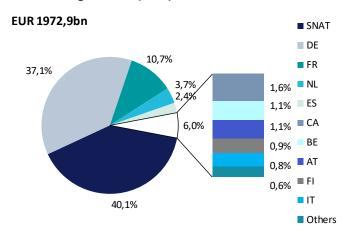


Source: Market data, Bloomberg, NORD/LB Markets Strategy & Floor Research



Charts & Figures SSA/Public Issuers

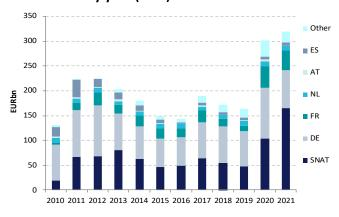
Outstanding volume (bmk)



Top 10 countries (bmk)

Country	Vol. (€bn)	No. of bonds	ØVol. (€bn)	Vol. weight. ØMod. Dur.
SNAT	791,3	195	4,1	8,6
DE	732,2	571	1,3	6,8
FR	211,5	147	1,4	5,7
NL	73,6	69	1,1	6,7
ES	46,8	59	0,8	5,0
CA	30,7	21	1,5	5,5
BE	21,7	25	0,9	13,7
AT	21,2	23	0,9	4,9
FI	17,0	21	0,8	6,2
IT	15,0	19	0,8	5,5

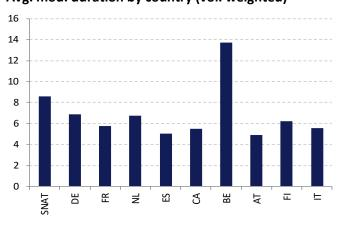
Issue volume by year (bmk)



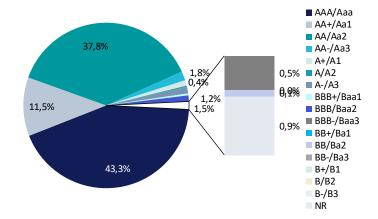
Maturities next 12 months (bmk)



Avg. mod. duration by country (vol. weighted)



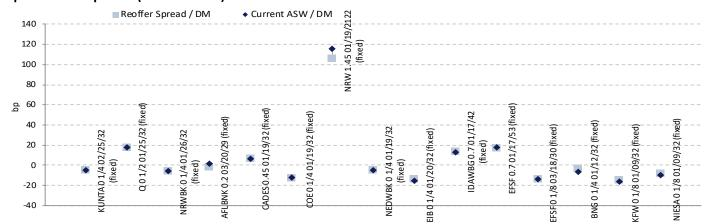
Rating distribution (vol. weighted)



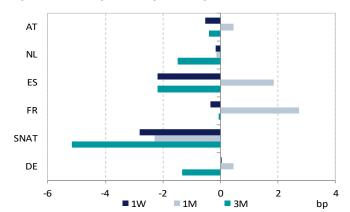
Source: Bloomberg, NORD/LB Markets Strategy & Floor Research



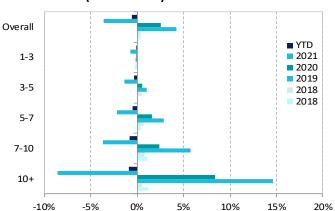
Spread development (last 15 issues)



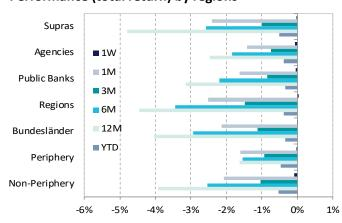
Spread development by country



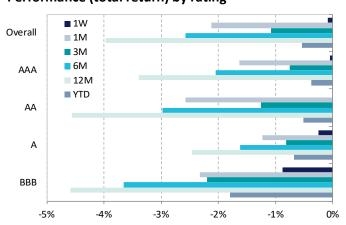
Performance (total return)



Performance (total return) by regions



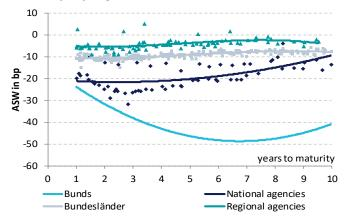
Performance (total return) by rating



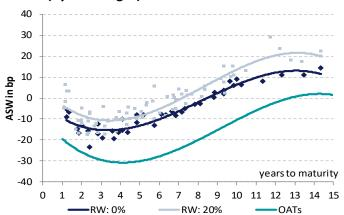
Source: Bloomberg, NORD/LB Markets Strategy & Floor Research



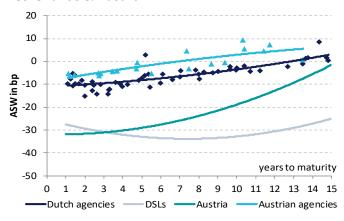
Germany (by segments)



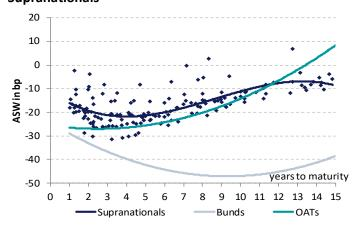
France (by risk weight)



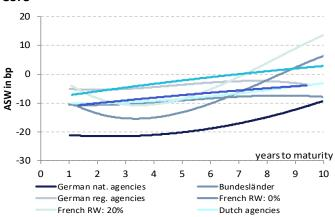
Netherlands & Austria



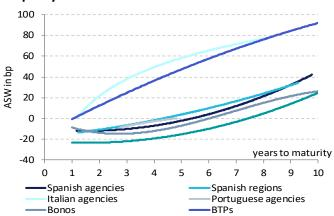
Supranationals



Core



Periphery



Source: Bloomberg, NORD/LB Markets Strategy & Floor Research



Appendix

Overview of latest Covered Bond & SSA View editions

Publication	Topics
01/2022 ♦ 12 January	Covered Bonds Annual Review 2021
	 The Moody's covered bond universe – an overview
	SSA Annual Review 2021: Record after record
40/2021 ♦ 15 December	■ ECB preview: End of PEPP, booster for APP?!
	 Our view of the covered bond market in 2022
	 SSA Outlook 2022: Public sector caught between ECB & COVID
39/2021 ♦ 08 December	■ The ECB, monetary policy and covered bond market: Hypothetical "What if?" considerations
	■ The Moody's rating approach
38/2021 ♦ 01 December	 United Kingdom: Spotlight on the EUR benchmark segment
	 Beyond Bundeslaender: Region Pays de la Loire (PDLL)
37/2021 ♦ 24 November	Benchmark deals outside the euro: momentum has returned!
	 Transparency regulations under Section 28 of the Pfandbriefgesetz (PfandBG - German Pfandbrief Act) Q3 2021
	 Beyond Bundeslaender: Auvergne-Rhône-Alpes Region (ARA)
36/2021 ♦ 17 November	Primary market forecast 2022: time for a comeback?
	 Development of the German property market
	Beyond Bundeslaender: Spotlight on Belgian regions
35/2021 ♦ 10 November	■ PEPP approaching notional end — will the APP be pepped up?
	Spain's major move – will the amended covered bond legislation breathe new life into the market?
34/2021 ♦ 03 November	Repayment structures on the covered bond market: EU harmonisation is already leaving its mark
	 Beyond Bundeslaender: Spanish regions in the spotlight
33/2021 ♦ 27 October	Insurance firms as covered bond investors: A look at Solvency II and EIOPA statistics
	■ The Scope rating approach
32/2021 ♦ 20 October	■ ECB preview: interim step before a landmark December?
	ECBC publishes annual statistics for 2020
	 Covered bonds in the context of the ECB collateral framework
31/2021 ♦ 22 September	Covered bond primary market: a September to remember
	 Announcement: Issuer Guide German Laender 2021
30/2021 ♦ 15 September	■ Transparency requirements § 28 PfandBG Q2 2021
	Fitch: rating approach covered bonds
	Update: Joint Laender (Ticker: LANDER)
29/2021 ♦ 08 September	New dynamic on the Canadian covered bond market: Two debut EUR issuers
•	 Development of the German property market
	■ NGEU in the starting blocks: 3, 2, 1 EU auctions!
28/2021 ♦ 01 September	■ ECB preview: focus on the pace of PEPP purchases?
•	 France – largest jurisdiction in EUR benchmark bond segment: a covered bond overview of the "Grande Nation"

NORD/LB: Markets Strategy & Floor Research NORD/LB: Covered Bond Research NORD/LB: SSA/Public Issuer Research Bloomberg: RESP NRDR <GO>



Appendix Publication overview

Covered Bonds:

Issuer Guide Covered Bonds 2021

Risk weights and LCR levels of covered bonds

Transparency requirements §28 PfandBG

Transparenzvorschrift §28 PfandBG Sparkassen (German only)

SSA/Public Issuers:

Issuer Guide – German Bundeslaender 2021

Issuer Guide - Canadian Provinces & Territories 2020

Issuer Guide - Supranationals & Agencies 2019

Issuer Guide - Down Under 2019

Fixed Income:

ESG update

Analysis of ESG reporting

ECB decision: PEPP benched for now, APP comes in as Point Guard

ECB holds course, but ups the ante – PEPP running until 2022

ECB launches corona pandemic emergency



Appendix Contacts at NORD/LB

Markets Strategy & Floor Research



Melanie Kiene
Banks
+49 511 361-4108
+49 172 169 2633
melanie.kiene@nordlb.de



Dr Frederik Kunze
Covered Bonds
+49 511 361-5380
+49 172 354 8977
frederik.kunze@nordlb.de



Dr Norman Rudschuck
SSA/Public Issuers
+49 511 361-6627
+49 152 090 24094
norman.rudschuck@nordlb.de

Said	es
------	----

Institutional Sales	+49 511 9818-9440
Sales Sparkassen & Regionalbanken	+49 511 9818-9400
Sales MM/FX	+49 511 9818-9460
Sales Europe	+352 452211-515

Origination & Syndicate

Origination FI	+49 511 9818-6600
Origination Corporates	+49 511 361-2911

Treasury

Collat. Management/Repos	+49 511 9818-9200
Liquidity Management	+49 511 9818-9620
	+49 511 9818-9650

Trading

Covereds/SSA	+49 511 9818-8040
Financials	+49 511 9818-9490
Governments	+49 511 9818-9660
Laender/Regionen	+49 511 9818-9550
Frequent Issuers	+49 511 9818-9640

Sales Wholesale Customers

Firmenkunden	+49 511 361-4003
Asset Finance	+49 511 361-8150



Disclaimer

The present report (hereinafter referred to as "information") was drawn up by NORDDEUTSCHE LANDESBANK GIROZENTRALE (NORD/LB). The supervisory authorities responsible for NORD/LB are the European Central Bank (ECB), Sonnemannstraße 20, D-60314 Frankfurt am Main, and the Federal Financial Supervisory Authority in Germany (Bundesanstalt für Finanzdienstleitungsaufsicht; BaFin), Graurheindorfer Str. 108, D-53117 Bonn and Marie-Curie-Str. 24-28, D-60439 Frankfurt am Main. The present report and the products and services described herein have not been reviewed or approved by the relevant supervisory authority.

The present information is addressed exclusively to Recipients in Austria, Belgium, Canada, Cyprus, the Czech Republic, Denmark, Estonia, Finland, France, Germany, Greece, Indonesia, Ireland, Italy, Japan, Korea, Luxembourg, the Netherlands, New Zealand, Poland, Portugal, Singapore, Portugal, Spain, Sweden, Switzerland, the Republic of China (Taiwan), Thailand, the United Kingdom and Vietnam (hereinafter referred to as "Relevant Persons" or "Recipients"). The contents of the information are disclosed to the Recipients on a strictly confidential basis and, by accepting such information, the Recipients shall agree that they will not forward it to third parties, copy and/or reproduce this information without the prior written consent of NORD/LB. The present information is addressed solely to the Relevant Persons and any parties other than the Relevant Persons shall not rely on the information contained herein. In particular, neither this information nor any copy thereof shall be forwarded or transmitted to the United States of America or its territories or possessions, or distributed to any employees or affiliates of Recipients resident in these jurisdictions.

The present information does not constitute financial analysis within the meaning of Art. 36 (1) of the Delegate Regulation (EU) 2017/565, but rather represents a marketing communication for your general information within the meaning of Art. 36 (2) of this Regulation. Against this background, NORD/LB expressly points out that this information has not been prepared in accordance with legal provisions promoting the independence of investment research and is not subject to any prohibition of trading following the dissemination of investment research. This information also constitutes an investment recommendation or investment strategy recommendation within the meaning of Market Abuse Regulation (EU) No. 596/2014 and complies with the applicable provisions of this regulation and Delegated Regulation (EU) 2016/958 as well as the Securities Trading Act (see the supplementary details at the end of this information).

This information has been prepared by the Markets Strategy & Floor Research division, which is organisationally assigned to the Markets trading division within NORD/LB and which offers comprehensive securities services to the clients of the bank. Information may therefore be exchanged between the Floor Research and Trading divisions which may influence the content of this information. Against this background, the possibility cannot be ruled out that NORD/LB has its own holdings in the financial instruments described herein or in the issuers described herein and participates in the issue of such financial instruments as well as providing other services to such issuers or has other financial interests in these financial instruments or issuers. It also cannot be ruled out that the remuneration of the employees of the Markets Strategy & Floor Research division is indirectly linked to the overall performance of the Markets division, however, a direct linking of remuneration to transactions in investment services or trading fees is prohibited. Against this background, there are potential conflicts of interest that could fundamentally influence the objectivity of the recommendations contained herein.

NORD/LB has, however, taken extensive precautions to deal with potential conflicts of interest and to avoid them:

Arrangements for dealing with and avoiding conflicts of interest and for the confidential treatment of sensitive client and business data:

Business areas that may have regular access to sensitive and confidential information are classified as confidentiality areas by the Compliance Office and separated from other areas in terms of function, location and technical data processing measures. The trading division (Markets) is classified as such a confidentiality area. The exchange of information between individual confidentiality areas requires the approval of the Compliance Office.

The forwarding of confidential information which may have an impact on securities' prices is monitored by the NORD/LB Compliance Office, which is independent of the trading, business and settlement departments. The Compliance Office can issue any trading prohibitions and restrictions which may be necessary to ensure that information which may have an influence on securities' prices is not misused and to prevent confidential information from being passed on to areas which may only use publicly accessible information. Employees of the Markets Strategy & Floor Research unit are obliged to inform the Compliance Office of all transactions (including external) that they carry out for their own account or on behalf of a third party or in the interests of a third party. This will enable the Compliance Office to identify any unauthorised transactions by these employees.

Further information on this can be found in our Conflict of Interest Policy, which is available on request from the NORD/LB Compliance Office.

Supplementary important information:

This information and the details contained herein have been prepared and are provided for information purposes only. It is not intended to be an incentive for investment activities. It is provided for the personal information of the Recipient with the express understanding, acknowledged by the Recipient, that it does not constitute a direct or indirect offer, an individual recommendation, solicitation to buy, hold or sell, an invitation to subscribe or acquire any securities or other financial instruments, nor any measure by which financial instruments might be offered or sold.

All actual details, information and statements contained herein were derived from sources considered reliable by NORD/LB. However, since these sources are not verified independently, NORD/LB cannot give any assurance as to or assume responsibility for the accuracy and completeness of the information contained herein. The opinions and prognoses given herein on the basis of these sources constitute a non-binding evaluation of the employees of the Markets Strategy & Floor Research division of NORD/LB. Any changes in the underlying premises may have a material impact on the developments described herein. Neither NORD/LB nor its governing bodies or employees can give any assurances as to or assume any responsibility or liability for the accuracy, appropriateness and completeness of this information or for any loss of return, any indirect, consequential or other damage which may be suffered by persons relying on the information or any statements or opinions expressed in the present Report (irrespective of whether such losses are incurred due to any negligence on the part of such persons or otherwise).



Past performance is not a reliable indicator of future performance. Exchange rates, price fluctuations of the financial instruments and similar factors may have a negative impact on the value and price of and return on the financial instruments referred to herein or any instruments linked thereto. Fees and commissions apply in relation to securities (purchase, sell, custody), which reduce the return on investment. An evaluation made on the basis of the historical performance of any security does not necessarily give an indication of its future performance.

The present information neither constitutes any investment, legal, accounting or tax advice nor any assurance that an investment or strategy is suitable or appropriate in the light of the Recipient's individual circumstances, and nothing in this information constitutes a personal recommendation to the Recipient thereof. The securities or other financial instruments referred to herein may not be suitable for the Recipient's personal investment strategies and objectives, financial situation or individual needs.

Moreover, the present report in whole or in part is not a sales or other prospectus. Accordingly, the information contained herein merely constitutes an overview and does not form the basis for any potential decision to buy or sell on the part of an investor. A full description of the details relating to the financial instruments or transactions which may relate to the subject matter of this report is given in the relevant (financing) documentation. To the extent that the financial instruments described herein are NORD/LB's own issues and subject to the requirement to publish a prospectus, the conditions of issue applicable to any individual financial instrument and the relevant prospectus published with respect thereto as well NORD/LB's relevant registration form, all of which are available for download at www.nordlb.de and may be obtained free of charge from NORD/LB, Georgsplatz 1, 30159 Hanover, shall be solely binding. Furthermore, any potential investment decision should be made exclusively on the basis of such (financing) documentation. The present information cannot replace personal advice. Before making an investment decision, each Recipient should consult an independent investment adviser for individual investment advice with respect to the appropriateness of an investment in financial instruments or investment strategies subject to this information as well as for other and more recent information on certain investment opportunities.

Each of the financial instruments referred to herein may involve substantial risks, including capital, interest, index, currency and credit risks in addition to political, fair value, commodity and market risks. The financial instruments could experience a sudden and substantial deterioration in value, including a total loss of the capital invested. Each transaction should only be entered into on the basis of the relevant investor's assessment of his or her individual financial situation as well as of the suitability and risks of the investment.

NORD/LB and its affiliated companies may participate in transactions involving the financial instruments described in the present information or their underlying basis values for their own account or for the account of third parties, may issue other financial instruments with the same or similar features as those of the financial instruments presented in this information and may conduct hedging transactions to hedge positions. These measures may affect the price of the financial instruments described in the present information.

If the financial instruments presented in this information are derivatives, they may, depending on their structure, have an initial negative market value from the customer's perspective at the time the transaction is concluded. NORD/LB further reserves the right to transfer its economic risk from a derivative concluded with it to a third party on the market by means of a mirror-image counter transaction.

More detailed information on any commission payments which may be included in the selling price can be found in the "Customer Information on Securities Business" brochure, which is available to download at www.nordlb.de.

The information contained in the present report replaces all previous versions of corresponding information and refers exclusively to the time of preparation of the information. Future versions of this information will replace this version. NORD/LB is under no obligation to update and/or regularly review the data contained in such information. No guarantee can therefore be given that the information is up-to-date and continues to be correct.

By making use of this information, the Recipient shall accept the terms and conditions outlined above.

NORD/LB is a member of the protection scheme of Deutsche Sparkassen-Finanzgruppe. Further information for the Recipient is indicated in clause 28 of the General Terms and Conditions of NORD/LB or at www.dsgv.de/sicherungssystem.

Additional information for Recipients in Australia

NORD/LB IS NOT A BANK OR DEPOSIT TAKING INSTITUTION AUTHORISED UNDER THE 1959 BANKING ACT OF AUSTRALIA. IT IS NOT SUPERVISED BY THE AUSTRALIAN PRUDENTIAL REGULATION AUTHORITY.

NORD/LB does not provide personal advice with this information and does not take into account the objectives, financial situation or needs of the Recipient (other than for the purpose of combating money laundering).

Additional information for Recipients in Austria

None of the information contained herein constitutes a solicitation or offer by NORD/LB or its affiliates to buy or sell any securities, futures, options or other financial instruments or to participate in any other strategy. Only the published prospectus pursuant to the Austrian Capital Market Act should be the basis for any investment decision of the Recipient. For regulatory reasons, products mentioned herein may not be on offer in Austria and therefore not available to investors in Austria. Therefore, NORD/LB may not be able to sell or issue these products, nor shall it accept any request to sell or issue these products to investors located in Austria or to intermediaries acting on behalf of any such investors.

Additional information for Recipients in Belgium

Evaluations of individual financial instruments on the basis of past performance are not necessarily indicative of future results. It should be noted that the reported figures relate to past years.



Additional information for Recipients in Canada

This report has been prepared solely for information purposes in connection with the products it describes and should not, under any circumstances, be construed as a public offer or any other offer (direct or indirect) to buy or sell securities in any province or territory of Canada. No financial market authority or similar regulatory body in Canada has made any assessment of these securities or reviewed this information and any statement to the contrary constitutes an offence. Potential selling restrictions may be included in the prospectus or other documentation relating to the relevant product.

Additional information for Recipients in Cyprus

This information constitutes an analysis within the meaning of the section on definitions of the Cyprus Directive D1444-2007-01 (No. 426/07). Furthermore, this information is provided for information and promotional purposes only and does not constitute an individual invitation or offer to sell, buy or subscribe to any investment product.

Additional information for Recipients in the Czech Republic

There is no guarantee that the invested amount will be recouped. Past returns are no guarantee of future results. The value of the investments may rise or fall. The information contained herein is provided on a non-binding basis only and the author does not guarantee the accuracy of the content.

Additional information for Recipients in Denmark

This Information does not constitute a prospectus under Danish securities law and consequently is not required to be, nor has been filed with or approved by the Danish Financial Supervisory Authority, as this Information either (i) has not been prepared in the context of a public offering of securities in Denmark or the admission of securities to trading on a regulated market within the meaning of the Danish Securities Trading Act or any executive orders issued pursuant thereto, or (ii) has been prepared in the context of a public offering of securities in Denmark or the admission of securities to trading on a regulated market in reliance on one or more of the exemptions from the requirement to prepare and publish a prospectus in the Danish Securities Trading Act or any executive orders issued pursuant thereto.

Additional information for Recipients in Estonia

It is advisable to closely examine all the terms and conditions of the services provided by NORD/LB. If necessary, Recipients of this information should consult an expert.

Additional information for Recipients in Finland

The financial products described herein may not be offered or sold, directly or indirectly, to any resident of the Republic of Finland or in the Republic of Finland, except pursuant to applicable Finnish laws and regulations. Specifically, in the case of shares, such shares may not be offered or sold, directly or indirectly, to the public in the Republic of Finland as defined in the Finnish Securities Market Act (746/2012, as amended). The value of investments may go up or down. There is no guarantee of recouping the amount invested. Past performance is no guarantee of future results.

Additional information for Recipients in France

NORD/LB is partially regulated by the "Autorité des Marchés Financiers" for the conduct of French business. Details concerning the extent of our regulation by the respective authorities are available from us on request.

The present information does not constitute an analysis within the meaning of Article 24 (1) Directive 2006/73/EC, Article L.544-1 and R.621-30-1 of the French Monetary and Financial Code, but does represent a marketing communication and does qualify as a recommendation pursuant to Directive 2003/6/EC and Directive 2003/125/EC.

Additional information for Recipients in Greece

The information contained herein gives the view of the author at the time of publication and may not be used by its Recipient without first having confirmed that it remains accurate and up to date at the time of its use.

Past performance, simulations or forecasts are therefore not a reliable indicator of future results. Investment funds have no guaranteed performance and past returns do not guarantee future performance.

Additional information for Recipients in Indonesia

This report contains generic information and has not been tailored to the circumstances of any individual or specific Recipient. This information is part of NORD/LB's marketing material.

Additional information for Recipients in the Republic of Ireland

This information has not been prepared in accordance with Directive (EU) 2017/1129 (as amended) on prospectuses (the "Prospectus Directive") or any measures made under the Prospectus Directive or the laws of any Member State or EEA treaty adherent state that implement the Prospectus Directive or such measures and therefore may not contain all the information required for a document prepared in accordance with the Prospectus Directive or the laws.

Additional information for Recipients in Japan

This information is provided to you for information purposes only and does not constitute an offer or solicitation of an offer to enter into securities transactions or commodity futures transactions. Although the actual data and information contained herein has been obtained from sources which we believe to be reliable and trustworthy, we are unable to vouch for the accuracy and completeness of this actual data and information.

Additional information for Recipients in South Korea

This information has been provided to you free of charge for information purposes only. The information contained herein is factual and does not reflect any opinion or judgement of NORD/LB. The information contained herein should not be construed as an offer, marketing, solicitation to submit an offer or investment advice with respect to the financial investment products described herein.



Additional information for Recipients in Luxembourg

Under no circumstances shall the present information constitute an offer to purchase or issue or the solicitation to submit an offer to buy or subscribe for financial instruments and financial services in Luxembourg.

Additional information for Recipients in New Zealand

NORD/LB is not a bank registered in New Zealand. This information is for general information only. It does not take into account the Recipient's financial situation or objectives and is not a personalised financial advisory service under the 2008 Financial Advisers Act.

Additional information for Recipients in the Netherlands

The value of your investment may fluctuate. Past performance is no guarantee for the future.

Additional information for Recipients in Poland

This information does not constitute a recommendation within the meaning of the Regulation of the Polish Minister of Finance Regarding Information Constituting Recommendations Concerning Financial Instruments or Issuers thereof dated 19 October 2005.

Additional information for Recipients in Portugal

This information is intended only for institutional clients and may not be (i) used by, (ii) copied by any means or (iii) distributed to any other kind of investor, in particular not to retail clients. The present information does not constitute or form part of an offer to buy or sell any of the securities covered by the report, nor should it be understood as a request to buy or sell securities where that practice may be deemed unlawful. The information contained herein is based on information obtained from sources which we believe to be reliable, but is not guaranteed as to accuracy or completeness. Unless otherwise stated, all views contained herein relate solely to our research and analysis and are subject to change without notice.

Additional information for Recipients in Sweden

This information does not constitute (or form part of) a prospectus, offering memorandum, any other offer or solicitation to acquire, sell, subscribe for or otherwise trade in shares, subscription rights or other securities, nor shall it or any part of it form the basis of or be relied on in connection with any contract or commitment whatsoever. The present information has not been approved by any regulatory authority. Any offer of securities will only be made pursuant to an applicable prospectus exemption under the EC Prospectus Directive (Directive (EU) 2017/1129), and no offer of securities is being directed to any person or investor in any jurisdiction where such action is wholly or partially subject to legal restrictions or where such action would require additional prospectuses, other offer documentation, registrations or other actions.

Additional information for Recipients in Switzerland

This information has not been approved by the Federal Banking Commission (merged into the Swiss Financial Market Supervisory Authority (FINMA) on 1 January 2009). NORD/LB will comply with the Directives of the Swiss Bankers Association on the Independence of Financial Research (as amended). The present information does not constitute an issuing prospectus pursuant to article 652a or article 1156 of the Swiss Code of Obligations. The information is published solely for the purpose of information on the products mentioned herein. The products do not qualify as units of a collective investment scheme pursuant to the Federal Act on Collective Investment Schemes (CISA) and are therefore not subject to supervision by FINMA.

Additional information for Recipients in Singapore

This information is directed only at accredited investors or institutional investors under the Securities and Futures Act in Singapore. This information is intended for general distribution only. It does not constitute investment advice and does not take into account the specific investment objectives, financial situation or particular needs of the Recipient. It is recommended that advice be obtained from a financial adviser regarding the suitability of the investment product in light of the specific investment objectives, financial situation and special needs of the Recipient before agreeing to purchase the investment product.

Additional information for Recipients in the Republic of China (Taiwan)

This information is provided for general information only and does not take into account the individual interests or requirements, financial status and investment objectives of any specific investor. Nothing herein should be construed as a recommendation or advice for you to subscribe to a particular investment product. You should not rely solely on the information provided herein when making your investment decisions. When considering any investment, you should endeavour to make your own independent assessment and determination on whether the investment is suitable for your needs and seek your own professional financial and legal advice.

NORD/LB has taken all reasonable care in producing this report and trusts that the information is reliable and suitable for your situation at the date of publication or delivery. However, no guarantee of accuracy or completeness is given. To the extent that NORD/LB has exercised the due care of a good administrator, we accept no responsibility for any errors, omissions, or misstatements in the information given. NORD/LB does not guarantee any investment results and does not guarantee that the strategies employed will improve investment performance or achieve your investment objectives.

Information for Recipients in the United Kingdom

NORD/LB is subject to partial regulation by the Financial Conduct Authority (FCA) and the Prudential Regulation Authority (PRA). Details of the scope of regulation by the FCA and the PRA are available from NORD/LB on request. The present information is "financial promotion". Recipients in the United Kingdom should contact the London office of NORD/LB, Investment Banking Department, telephone: 0044 / 2079725400, in the event of any queries. An investment in financial instruments referred to herein may expose the investor to a significant risk of losing all the capital invested.



Additional information

Time of going to press: 19 January 2022 08:33h (CET)

Disclosure of possible conflicts of interest at NORD/LB in accordance with Section 85 (1) of the German Securities Trading Act (WpHG) in conjunction with Article 20 of the Market Abuse Regulation (EU) No. 596/2014 and Articles 5 and 6 of Regulation (EU) 2016/958.

None

Sources and price details

For the preparation of investment recommendations, we use issuer-specific financial data providers, our own estimates, company information and publicly available media. Unless otherwise stated in the information, price information refers to the closing price of the previous day. Fees and commissions are incurred in connection with securities (purchase, sale, custody), which reduce the return on the investment.

Basis of valuation and frequency of updates

For the preparation of investment recommendations, we use company-specific methods from fundamental securities' analysis, quantitative / statistical methods and models as well as from technical information processes. It should be noted that the results of the information are snapshots and past performance is not a reliable indicator of future returns. The basis of valuation may change at any time and in an unforeseeable manner, which may lead to divergent assessments. The recommendation horizon is 6 to 12 months. The above information is prepared on a weekly basis. Recipients have no right to publish updated information. For more detailed information on our assessment bases, check under: www.nordlb-pib.de/Bewertungsverfahren.

Recommendation system

Positive: Positive expectations for the issuer, a bond type or a bond placed by the

Neutral: Neutral expectations for the issuer, a bond type or a bond of the issuer.

Negative: Negative expectations for the issuer, a type of bond or a bond placed by the issuer. **Relative Value (RV):** Relative recommendation to a market segment, an individual issuer or a

range of maturities.

Breakdown of recommendations (12 months)

Positive: 37% Neutral: 55%

Negative: 8%

Recommendation record (12 months)

For an overview of our overall pension recommendations for the past 12 months, please visit www.nordlb-pib.de/empfehlungsuebersicht_renten. The password is "renten/Liste3".

Issuer / security Date Recommendation Bond type Cause

Distribution: 19.01.2022 16:07